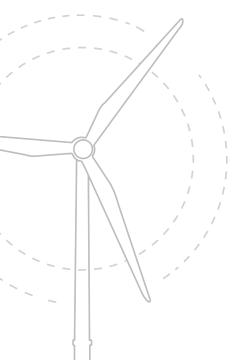


Constellation Energy Corporation

2023 Annual Report and Notice of 2024 Annual Meeting & Proxy Statement





Powering America with Clean, Reliable Energy

We are providing the energy and services to transform our future. Constellation combines the largest carbon-free generation fleet in the nation with one of the leading customer-facing businesses, helping our country and our customers meet their economic growth and sustainability goals.

Constellation has been a leader in carbon-free energy production for more than a decade. Now we are accelerating the transition to a carbon-free future, by speeding delivery of low-carbon or no-carbon power to help families, communities, governments, and businesses meet their sustainability and decarbonization goals, while delivering for our shareholders.

Our Values: What We Stand For

Safety and Operational Excellence	It's about trust. Our customers rely on our fleet to be up and running 24/7/365 days a year. Solving problems. Keeping promises. Putting safety first. Operational excellence is a matter of pride and is at the core of everything we do.
Competitive Spirit	We are motivated by the challenge. To be the best operators. To deliver new technology to the market. To continuously improve and relentlessly innovate. Our competitive spirit sets us apart.
Act With Integrity	We are committed to doing what's right. We honor our commitments. We act with integrity because respect for our colleagues, customers and communities compels us to be accountable for everything we do.
Respect, Belonging, Diversity and Equity	We bring people together equitably so all voices can be heard and every perspective is valued. Respecting differences, collaborating and being inclusive. Bringing our whole self to the job, so we can come together as one.
Catalyst for Change	It's about having an impact. Driving economic progress, improving lives and reflecting the diversity of our society in our workforce. It's a can-do attitude that says: Together, we can be a catalyst for positive change in communities across America.
Climate Champion	Our role has never been more essential. Leading the transition to a carbon-free energy economy. Advocating for change. Preparing our communities for the future. We must be champions for climate.

Letter From the Board of Directors to Shareholders

March 21, 2024

Dear Fellow Shareholders:

When Constellation launched two years ago, we were driven by a belief that our unique ability to reliably deliver carbon-free power in every hour of every day was the most undervalued product and service in the world.

That world has changed. Today, state and federal policies are starting to recognize the unique value our company provides, giving us the opportunity to extend the life of our nuclear clean energy centers and grow our fleet to increase our clean energy output. That recognition is also shared by the company's customers, who come to us for help navigating increasingly volatile energy markets and seeking solutions to meeting their own ambitious climate goals. And significantly, nuclear energy now has historically high support from the public at large and is being recognized more widely for its role in addressing the climate crisis and maintaining the reliable, 24/7 energy we all depend on in our daily lives. Constellation is in a rare space, where our nation's need for clean and reliable energy is fully aligned with the nuclear and other assets we own and our strategy to maximize their value.

Since 2022, the company has delivered a total shareholder return of 139.8% and increased the strength of our investment-grade balance sheet. In December, we authorized management to increase the company's share repurchase plan by an additional \$1 billion – bringing the total repurchase plan to \$2 billion. We have grown our dividend 150% in the first two years as a stand-alone company and are confident in the company's forecast of 10% annual base earnings per share growth through this decade. Looking ahead, we see continued opportunities to power our nation's growing digital infrastructure with clean energy, support the decarbonization of sectors across our economy and continue expanding our carbon-free energy output.

Advancing a Reliable, Carbon-Free Energy Future and Serving Customers Across the U.S.

In 2023, Constellation made significant progress on our growth strategy as we continued to expand our fleet of the nation's best-run nuclear plants through the acquisition of a partial ownership stake in the South Texas Project Electric Generation Station (STP), one of the newest and largest nuclear plants in the U.S., with an exceptional track record for safety and reliability. STP generates enough carbon-free power for two million average homes in one of the most economically dynamic regions in Texas. The STP acquisition helps advance the company's ambitious goal of achieving 95% carbon-free energy generation by 2030 and 100% by 2040.

In a year of extreme weather and record temperatures, our generation fleet once again set the standard for our industry. We also maintained strong reliability throughout the year, continuing best-in-class nuclear operations. During summer 2023, the hottest summer on record, our carbon-free nuclear fleet ran nearly 100% of the time to provide reliable power to the equivalent of more than 16 million homes. This success demonstrates the dedication of Constellation's people, who performed tens of thousands of tasks at our nuclear plants during spring refueling and maintenance outages designed to ensure all reactors would run uninterrupted through the peak summer heat. In addition, we began producing hydrogen at Nine Mile Point Clean Energy Center and achieved an industry record for blending clean hydrogen with natural gas at Hillabee Generating Station.

Our commercial business also performed at an extraordinary level in 2023 serving customers in 48 states and optimizing our nuclear fleet in the wholesale markets. Through this industry leading business at Constellation, we also support our customers in reaching their climate and decarbonization goals. Last year, through collaboration with Microsoft, we announced our investment in technology to help U.S. businesses match their energy use with carbon-free resources in every hour of every day, thereby helping companies transition to 100% clean electricity around the clock. Microsoft became a customer for this product at a Virginia data center and we also entered a historic agreement with ComEd, one of the nation's largest utilities, to power all of its 54 facilities with hourly-matched carbon-free energy.

We believe building a sustainable energy future also means supporting the communities we serve through economic and workforce development, charitable giving and volunteerism. In 2023, Constellation hired more than 1,500 people and was certified as a "Great Place to Work." We launched a \$1.25 million Powering Change initiative, dedicated to breaking down employment barriers for people in underserved and underrepresented communities. We doubled the size of our charitable foundation, and our people volunteered more than 102,000 hours of service in our communities and, together with the company and the foundation, contributed more than \$18 million to 4,400 charities.



Strengthening our Board Composition and Ensuring Strong Governance Practices

The Board remains committed to effective governance practices to ensure oversight of the most relevant and important issues and opportunities facing Constellation. As a Board, we regularly consider how each of our directors' backgrounds, experiences and skills enable effective oversight of the company's growth, business planning, and sustainability issues, including business risks related to cybersecurity, safety and climate change. We remain confident in our current Board composition and continue to actively search for prospective director candidates to ensure a regular process of Board refreshment. In June 2023, we welcomed Dhiaa Jamil to the Board, whose background and experience in nuclear energy is invaluable as we continue to deliver on our clean energy center strategy.

The discussions Constellation held with our shareholders over the past year were an important resource as we review our governance practices and consider both near-term and long-term strategic decisions. Through these meetings, we gained valuable insights into investor perspectives and priorities with discussions that often focused on our climate strategy and sustainability-related initiatives, Board composition and risk oversight, pay-for-performance alignment, and our governance practices, including our commitment to fully de-classify the Board following the 2026 Annual Meeting of Shareholders.

Your Vote is Important to Us

As we approach our 2024 Annual Meeting of Shareholders, we want to stress that your vote is very important to us. We encourage you to carefully read the attached proxy statement, and we ask that you support our voting recommendations.

Thank you for your continued support of Constellation and the Board as stewards of your investment.

Laurie Brlas

Yves C. de Balmann

Joseph Dominguez

Bradley M. Halverson

Fulle Holge robbes

Charles L. Harrington

Julie Holgrichter

Dhiaa Jamil

Robert J. Lawless

John M. Richardson

Nneka Rimmer

Notice of Annual Meeting of Shareholders

Constellation.

To Shareholders of Constellation:

You are invited to participate in the 2024 Annual Meeting of Shareholders of Constellation. The Annual Meeting will take place in a virtual-only format. Shareholders may begin logging into the meeting on Tuesday, April 30, 2024 at 8:45 a.m. Eastern Time.

Items Of Business:

- 1. To elect four Class II directors nominated by our Board of Directors;
- To consider and act on an advisory vote regarding the approval of compensation paid to our named executive officers;
- 3. To ratify the appointment of PricewaterhouseCoopers LLP as the independent registered public accounting firm for 2024; and
- 4. To transact any other business properly brought before the meeting and any adjournment or postponement thereof.

Your vote is important, and you are encouraged to vote promptly whether or not you plan to virtually attend the 2024 Annual Meeting of Shareholders.

This proxy statement is provided in connection with a solicitation of proxies by the Board of Directors of Constellation Energy Corporation (the "Board") to be used at the Annual Meeting of Shareholders to be held on Tuesday, April 30, 2024 at 9:00 a.m., Eastern Time, and at any adjournment or postponement thereof (the "Annual Meeting"). This proxy statement is first being provided to our shareholders on or about March 21, 2024.

Voting



Vote online at **www.proxyvote. com** 24 hours a day.

Prior to the Annual Meeting, visit www.proxyvote.com and use the control number that appears on your proxy card, voting instruction form or Notice of Internet Availability of Proxy Materials when you access the webpage. You may also scan the QR Barcode on the form you receive to transmit your voting instructions.



BY PHONE

Call toll-free 1-800-690-6903 If your shares are held in the name of a broker, bank or other nominees, follow the telephone voting instructions provided on your voting instruction card. If your shares are registered in your name, call 1-800-690-6903 and follow the telephone voting instructions. You will need the 16-digit control number that appears on your proxy card, voting instruction form or notice of Internet Availability of Proxy Materials.



ΒΥ ΜΔΙΙ

If you have received a printed version of these proxy materials, complete, date, sign and mail your proxy card in the enclosed postage-paid envelope provided, or return it to Vote Processing, c/o Broadridge, 51 Mercedes Way, Edgewood, NY 11717.

Virtual Meeting www.virtualshareholdermeeting. com/CEG2024.

Tuesday, April 30, 2024 9:00 a.m., Eastern Time

Record Date March 6, 2024

IMPORTANT NOTICE
REGARDING AVAILABILITY
OF PROXY MATERIALS FOR
THE ANNUAL MEETING OF
SHAREHOLDERS TO BE
HELD ON APRIL 30, 2024:

Our proxy statement and 2023 Annual Report are available free of charge on our website constellationenergy.com or at www.proxyvote.com.

AT THE MEETING: Shareholders as of March 6, 2024 (the "record date") may attend the virtual Annual Meeting and vote by using the 16-digit control number found on the proxy card, voting instruction form or Notice of Internet Availability of Proxy Materials that you previously received.

Any shareholder of record attending the Annual Meeting may vote during the meeting, at www. virtualshareholdermeeting.com/ CEG2024, even if they have voted over the Internet, by telephone or returned a completed proxy card. Please note, however, that if your shares are held of record by a broker, bank or other nominee and you wish to vote at the meeting, you must obtain a valid form issued in your name from that record holder.

BY ORDER OF THE BOARD OF DIRECTORS

Arden T. Phillips Corporate Secretary March 21, 2024



Information About the Annual Meeting

Throughout this proxy statement, "Constellation", the "Company", "we", "our", or "us" are intended to refer to Constellation Energy Corporation and its consolidated subsidiaries, unless specifically indicated otherwise. Constellation does not incorporate into this document the contents of any website or the documents referred to in this proxy statement.

Distribution of Proxy Materials: This proxy statement is provided in connection with a solicitation of proxies by the Board of Directors of Constellation to be used at the Annual Meeting of Shareholders to be held on Tuesday, April 30, 2024 at 9:00 a.m., Eastern Time, and at any adjournment or postponement thereof. On or about March 21, 2024, this proxy statement, along with our annual report, are being mailed or made available to shareholders.

Attendance at the Annual Meeting: You are invited to attend the virtual Annual Meeting and we request that you vote on the proposals described in this proxy statement as recommended by the Board of Directors. If you have received a printed copy of these materials by mail, you may complete, sign and return your proxy card, or submit your proxy vote by telephone or over the Internet. If you did not receive a printed copy of these materials by mail and are accessing them via the Internet, you may follow the instructions under the heading, "Questions and Answers About the Annual Meeting" beginning on page 95 of this proxy statement to submit your proxy vote via the Internet or by telephone. Also, other information about voting is provided under "Questions and Answers About the Annual Meeting."

Every Vote is Important: Make your vote count. Please vote your shares promptly to ensure your representation and the presence of a quorum during the Annual Meeting. Vote your shares now via the Internet, by telephone, or by signing, dating, and returning the proxy card or voting instruction form. If you only received a Notice of Internet Availability of Proxy Materials, you may request a paper proxy card to submit your vote by mail, if you prefer. Please act as soon as possible to vote your shares, even if you plan to participate in the Annual Meeting online. If you are a beneficial owner of shares, your broker will not be able to vote your shares with respect to the election of directors and most of the other matters presented during the meeting, unless you have given your broker specific instructions to do so. We strongly encourage you to vote and greatly appreciate your prompt response.

Submitting your proxy now will not prevent you from voting your shares during the Annual Meeting, as your proxy is revocable at your option.

Asking Questions: The virtual meeting platform will provide shareholders with all the comparable rights as an in-person meeting.

- Shareholders may submit questions for the meeting in advance at www.proxyvote.com
- · Shareholders may also submit questions live during the meeting at www.virtualshareholdermeeting.com/CEG2024



Proxy Summary

This summary highlights information contained elsewhere in this proxy statement. This summary does not contain all of the information that you should consider, and you should read the entire proxy statement carefully before voting.

Logistics



Tuesday, April 30, 2024 9:00 a.m. Eastern Time

Shareholders may begin logging into the meeting at 8:45 a.m. ET.



ATTEND THE VIRTUAL ANNUAL MEETING

Shareholders may attend the virtual Annual Meeting, including to vote and/or submit questions, by logging on to

www.virtualshareholdermeeting.com/CEG2024.

Shareholders will need the 16-digit control number found on your proxy card, voting instruction form or Notice of Internet Availability of Proxy Materials to attend the virtual



Shareholders as of 5:00 p.m. ET on

March 6, 2024, are entitled to receive notice of and vote at the Annual Meeting.

Our Annual Meeting is taking place in a virtual-only format, which provides our shareholders with comparable opportunities to vote and ask questions that they would have at an in-person meeting. For more information, please see, "Questions and Answers About the Annual Meeting" beginning on page 95 of this proxy statement.

What Shareholders will be Voting On

	Items of Business	Board's Votin	g Recommendation	Page
1	To elect four Class II directors nominated by our Board of Directors	~	FOR ALL	23
2	To consider and act on an advisory vote regarding the approval of compensation paid to named executive officers	~	FOR	54
3	To ratify the appointment of PricewaterhouseCoopers LLP as Constellation's independent registered public accounting firm for 2024	✓	FOR	90
4	To transact any other business properly brought before the meeting and any adjournment or	postponement th	nereof.	_

We are not aware of any other business to come before the Annual Meeting.

How to Vote in Advance of the Meeting

If you are a shareholder on the record date, you may vote in advance of the meeting in any of the following ways:



Vote online at **www.proxyvote.com** 24 hours a day. Prior to the Annual Meeting, visit www.proxyvote.com and use the control number that appears on your proxy card, voting instruction form or Notice of Internet Availability of Proxy Materials when you access the webpage. You may also scan the QR Barcode on the form you receive to transmit your voting instructions.



Call toll-free 1-800-690-6903 If your shares are held in the name of a broker, bank or other nominees, follow the telephone voting instructions provided on your voting instruction card. If your shares are registered in your name, call 1-800-690-6903 and follow the telephone voting instructions. You will need the 16-digit control number that appears on your proxy card, voting instruction form or Notice of Internet Availability of Proxy Materials.



BY MAIL

If you have received a printed version of these proxy materials, complete, date, sign and mail your proxy card in the enclosed, postage-paid envelope provided, or return to Vote Processing, c/o Broadridge, 51 Mercedes Way, Edgewood, NY 11717.

Constellation's Business Strategy

In a rapidly changing world, demand for clean, reliable power generation is growing. Customers and policymakers are growing increasingly aware that America needs clean and dependable power generation to grow our data-driven economy, protect our national security, and transition to a carbon-free future. With our unmatched clean, reliable generation portfolio, Constellation is uniquely placed to help our country and our customers meet their economic growth and sustainability goals. With revenues of more than \$24.9 billion in 2023 and total assets of \$50.8 billion, Constellation is both the nation's largest carbon-free energy producer and a leading competitive energy supplier, producing approximately 10% of the nation's carbon-free energy and helping America transition to a clean, sustainable future.

We aim to serve as a strategic partner to businesses and the federal, state and local governments that are setting ambitious carbon-reduction goals and driving economic growth by powering the data economy and new digital infrastructure. We are a leading advocate at the federal and state levels for policies that will reduce greenhouse gas (GHG) emissions and preserve and grow reliable, clean energy. The principles of our sustainable business strategy demonstrate our commitment to a carbon-free future while maintaining a strong balance sheet. Our strategy builds on these principles:

Power America's Clean Energy Future. We will operate and grow the nation's largest fleet of carbon-free, zero-emissions generation facilities, with world-class levels of safety, reliability and resiliency.

Expand America's Largest Fleet of Clean Energy Centers. We will leverage and expand our state-of-the-art clean energy assets by co-locating with data centers, exploring direct air capture of CO₂, and, if supported by policy, producing clean hydrogen and other sustainable fuels to reduce industrial pollution.

Provide Energy and Sustainability Solutions for Customers. We will provide reliable, resilient energy and deliver innovative sustainability solutions that help customers achieve their carbon-free energy goals.

Uplift and Strengthen our Communities. We will advance respect, belonging, diversity and equity, and drive community investment and create family-sustaining clean energy jobs for all.

Our nearly 90% carbon-free generation fleet consists of nuclear, wind, solar, hydroelectric and lower-carbon natural gas assets. Our fleet has a total generation capacity of 33,094 megawatts (MW). Through our integrated business operations, we sell electricity, natural gas and other energy-related products and sustainable solutions to various types of customers, including distribution utilities, municipalities, cooperatives, and commercial, industrial, governmental, and residential customers in competitive markets across multiple geographic regions.

In the coming years, our country will need even more reliable, clean megawatts—the most important energy commodity in our economy. Constellation is uniquely positioned to offer them to customers whether through on-site applications like digital infrastructure projects and hydrogen (with the right policy support) or off-site solutions like CORe or hourly matched carbon free energy.

Our business strategy includes a focus on the following areas:



Carbon-Free Generation Fleet

- #1 producer of carbon-free 24/7 energy in the U.S., producing approximately 10% of the nation's carbon-free power
- Innovative products support carbonfree solutions for customers and drive high customer satisfaction levels
- More than 123 million metric tons of carbon avoided through our nuclear fleet
- 94.4% capacity factor at nuclear plants
- Ability to extend fleet to 80 years providing 24/7 carbon-free power through 2050 and beyond



Industry Leading Customer Business

- #1 commercial and industrial (C&I) customer-serving business ranking by DNV
- #2 retail electricity provider ranking by DNV
- #3 in mass market customers served
- 75% C&I power renewal rate
- Top 10 natural gas provider in the U.S.
- Serves 75% of the Fortune 100
- · 2 million total customers
- 205 TWhs of load served
- Operates in 48 states and the District of Columbia, Canada and the United Kingdom



Supporting our Communities

- Donated more than \$18.7 million to charitable causes, including \$5.1 million from employee contributions
- More than 13,800 employees nationwide
- Employees volunteered over 102,000 hours in 2023
- Received the Community Partnership Award from the Center for Energy Workforce Development for our multifaceted efforts to establish lasting and impactful relationships with our local community to fuel the energy talent pipeline
- (1) The terms "clean energy" or "clean" as used in this proxy statement refer to energy generated by facilities that do not emit greenhouse gases such as carbon dioxide or other harmful pollutants like nitrogen oxides and sulfur oxides during the generation process.

2023 Operational Highlights and Accomplishments

2023 Operational Highlights and Accomplishments

In 2023, we continued to build upon prior year achievements that support long-term value creation with outstanding total shareholder return and strong financial and operational performance. For example, we accomplished the following in 2023:

Delivered on Our Commitments in 2023

Nation's Leader in Supplying Clean, Reliable Energy

Generated ~174 TWhs of carbonfree energy, avoiding ~123 million metric tons of carbon dioxide; equivalent to over 28M passenger vehicles being removed for one year

94.4% 98.5% Nuclear capacity power dispatch match

96.4% wind and solar energy capture



Ranked overall #1 Retail Energy Supplier in DNV's 2023 Sales Strategy Study

Premier ESG Company

Issued carbon emissions reports to customers



Published second sustainability report

\$1.25M

Launched \$1.25M workforce development program

Donated more than \$18.7M

to more than 4,400 charitable causes, including \$5.1M from employee contributions

Over 102,000 hours

of employee volunteerism

Delivering Value for Our Shareholders

Earned Adjusted EBITDA⁽¹⁾ **of \$4,025M**, above our revised guidance range

BBB+

S&P upgraded to BBB+

37.2% TSR

Strong TSR. Our TSR outperformed the S&P 500 by almost 11%

\$1B in repurchases of shares of common stock

\$366M

Paid \$366M in dividends



(1) See the reconciliation to the corresponding GAAP measures set forth in Appendix A of this proxy statement.

Our Board and Director Nominees

The Board of Directors is composed of a mix of highly experienced individuals who oversee Constellation's strategy and business performance. The Board is currently classified and consists of three tiers of directors. In accordance with our bylaws, the Board will be fully de-classified following the 2026 Annual Meeting of Shareholders. The Corporate Governance Committee has recommended, and the Board has nominated, Bradley Halverson, Charles Harrington, Dhiaa Jamil and Nneka Rimmer for re-election as Class II directors. Upon election, each of the Class II directors will serve a two-year term or until his or her successor is elected and qualified, or his or her earlier death, resignation, or removal. All of the nominees are presently members of the Board. The Board is recommending that all four nominees be elected by shareholders.

The following table provides summary information about each of the nominees for election at the 2024 Annual Meeting as well as the seven directors that are not currently standing for re-election.

Name	Class	Age	Director Since	Independent	Current Committee Memberships	Other Current Public Company Boards
Laurie Brlas Former Chief Financial Officer-Newmont Mining Corporation	III	66	2022	V	Audit & Risk (Chair) Corporate Governance	Albemarle Corporation Graphic Packaging Holding Company Autoliv, Inc.
Yves C. de Balmann Executive Partner at Bridge Growth Partners	III	77	2022	V	Compensation (Chair) Corporate Governance	None
Joseph Dominguez President and Chief Executive Officer-Constellation	l	61	2022		N/A	None
Bradley M. Halverson Former Chief Financial Officer— Caterpillar Inc.	II	62	2022	V	Compensation Corporate Governance	Sysco CorporationLear CorporationSatellogic, Inc.
Charles L. Harrington Former Chairman— Parsons Corporation	II	65	2022	V	Audit & Risk Corporate Governance (Chair) Nuclear Oversight	J.G. Boswell CompanyJBT CorporationKorn Ferry
Julie Holzrichter Chief Operating Officer-CME Group	I	56	2022	~	Audit & Risk Compensation	None
Dhiaa Jamil Former Chief Operating Officer— Duke Energy	II	67	2023	~	Compensation Nuclear Oversight	None
Ashish Khandpur President and Chief Executive Officer - Avient Corporation	-	56	2022	V	Compensation Corporate Governance	Avient Corporation
Robert J. Lawless Former Chief Executive Officer— McCormick & Company, Inc.	III	77	2022	~	Corporate Governance	None
Admiral John M. Richardson Former Chief of Naval Operations– U.S. Navy	III	63	2022	V	Audit & Risk Corporate Governance Nuclear Oversight (Chair)	The Boeing CompanyBWX Technologies, Inc.
Nneka Rimmer Former President, Global Flavors & Extracts-McCormick & Company, Inc.	II	52	2022	~	Audit & Risk Nuclear Oversight	Energizer Holdings, Inc.



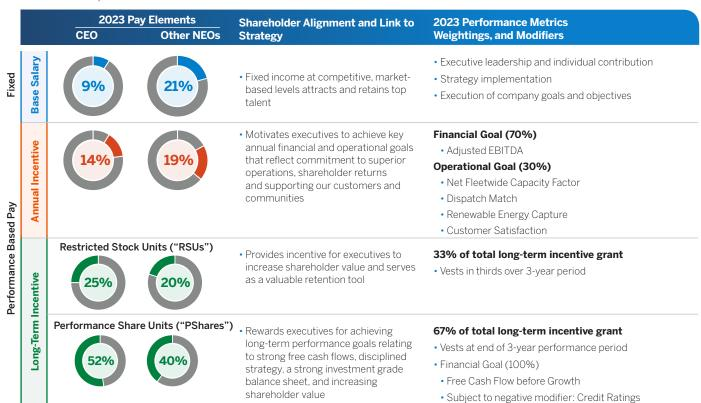




⁽¹⁾ In June 2023, the gender diversity percentage decreased from 30% to 27% when Mr. Jamil was appointed to the Board, see page 38 of this proxy statement for more information.

Compensation Program Structure

A significant portion of compensation for the CEO (and other named executive officers (NEOs) listed in the compensation tables of this proxy statement) is tied to the achievement of short-term and long-term financial and operational goals. The components of compensation paid to our CEO (and the other NEOs), except for base salary, are "at-risk". The table below illustrates components for total direct compensation.



Chief Executive Officer Compensation

The Compensation Committee reviews and recommends, and the Board of Directors considers and approves, the compensation of our CEO annually, based on a comprehensive evaluation of his individual performance and our company's performance relative to our peers and the market. The Compensation Committee considers both quantitative and qualitative factors, such as financial results, strategic initiatives, leadership development, succession planning, stakeholder engagement, corporate responsibility, and risk management. The committee also benchmarks the CEO's compensation against independent peer group data provided by an external consultant, to ensure that the compensation is competitive, reasonable, and aligned with shareholder interests.

The Compensation Committee recommended and the Board approved the following CEO compensation:

+9.1%

2023 base salary was increased 9.1% from \$1,100,000 to \$1,200,000

150%

AIP target was increased from 140% to 150%



2023 LTIP target was set at \$10,000,000

Given the effectiveness of the CEO's leadership in driving strong financial results, superior shareholder returns, strategic growth, and operational success, the committee recommended that the CEO's compensation for fiscal year 2023 should be competitive with market median of the peer group which is reflected in the 2023 pay decisions above.

CEO Incentive Pay Strongly Aligned to Stock Performance Relative to Peer Group Average and S&P 500

One of the key objectives of our executive compensation program is to align the interests of our executives with those of our shareholders. We believe that our compensation program reflects this objective by linking a significant portion of our executives' pay to the achievement of financial and strategic goals that drive shareholder value creation. As a result, our executives' compensation varies with our performance and the market value of our common stock.



Key Executive Compensation Practices



Since our separation from our former parent company, Exelon Corporation, in February 2022, we have delivered strong financial results and superior shareholder returns. Our total shareholder return (TSR) since separation was 139.8% as of December 31, 2023, compared to 8.3% for the S&P 500 Index and an average of 14.4% for our peer group. Our one-year TSR was 37.2%, compared to 26.3% for the S&P 500 Index and an average of 12.5% for our peer group. These results reflect the successful execution of our strategy and operational excellence.

Key Executive Compensation Practices

Our executive compensation policies and programs are built upon a strong foundation of corporate governance and compensation best practices. Below is a high-level overview of certain elements of our executive compensation program.



What We Do:

- Align pay for performance
- Maintain significant stock ownership requirements for directors and executive officers
- · Cap incentive awards and conduct an annual risk assessment of the compensation programs
- Subject change-in-control benefits to double trigger vesting
- Retain an independent compensation consultant that advises the Compensation Committee
- Provide limited perquisites based on sound business rationale
- Subject incentive compensation awards to clawback provisions
- · Review of pay equity by an independent third party
- Engage in comprehensive shareholder outreach
- Prohibit hedging, short sales, derivative transactions or pledging of company stock
- · Assess our programs against peer companies and best practices
- Set appropriate levels of "stretch" in incentive targets

What We Don't Do:

- · No guaranteed minimum payout of AIP or LTIP programs
- · No employment agreements
- No excise tax gross-ups for change-in-control agreements
- The value of LTIP awards is not included in pension or severance calculations
- · No option repricing or buyouts without stockholder approval

ESG Principles

We are committed to a carbon-free future while maintaining a strong balance sheet, advancing our environmental, social and governance (ESG) initiatives and investing in carbon-free energy solutions. Our ESG principles are core to our purpose and business strategy of supporting the transition to a carbon-free future. Our principles consist of these critical focus areas:



Providing Carbon-Free Energy and Climate Mitigation



C&I Customer Transformation



Innovation and **Technology Enablement**







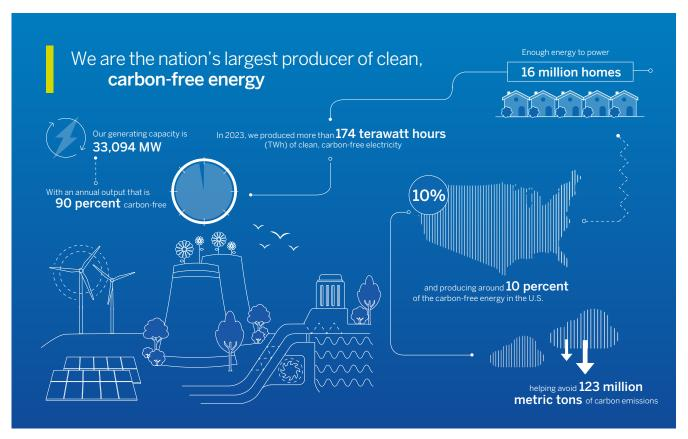
Equity and Inclusion





Sustainability

We provide carbon-free energy and services to help meet national climate goals and decarbonize the electric grid. Our values drive our people to function as a team and work towards our common purpose: accelerating the transition to a carbon-free future. This purpose drives us to maintain our position as an industry leader in the production of 24/7 reliable and affordable carbon-free energy and encourages us to innovate and expand upon the carbon-free energy solutions we currently provide to businesses and communities across the United States.



Climate Change Commitments

We have made the following climate commitments which start with us continuing to expand the capabilities of our carbon-free energy generation and reducing our GHG emissions.

100%

100% carbon-free owned generation by 2040⁽¹⁾

100%

100% reduction in operational emissions by 2040⁽²⁾

100%

provided with specific information about their carbon impact

- (1) Subject to policy support and technology advancements.
- (2) Any emissions that cannot be technologically reduced by that time will be offset; Constellation commits to reducing methane emissions by 30% from 2020 by 2030.

Please see the "About Us—Sustainability" section later in this proxy statement for more information regarding our sustainability efforts and strategy.



Corporate Governance

Corporate Governance

Constellation is committed to maintaining the highest standards of corporate governance that promote the long-term interests of shareholders, strengthens Board and management accountability, and helps build public trust. Strong corporate governance is a fundamental aspect of our long-term sustainable business operations.

The Board provides oversight on the development and execution of our strategy, business operations and performance, enterprise risks, executive compensation, sustainability and environmental stewardship, and governance practices.

Our Board is comprised of eleven directors. All members, excluding Constellation's President and CEO, are independent under criteria established by The Nasdaq Stock Market LLC (Nasdaq). Board membership is reviewed on an annual basis to ensure our Board members have a diverse set of characteristics, skills and experience necessary to maximize the success of our business and effectively represent shareholder interests. We also consider a diversity of backgrounds and perspectives, including with respect to age, gender, and specialized experience. Currently, 27% of Board members are women and 45% are ethnically and/or racially diverse.

The Board has four standing committees. Each committee has clearly defined roles and responsibilities that are detailed in their respective charters.



The Audit & Risk
Committee oversees
and reviews the
company's financial
statements, internal audit
function, enterprise risk
management processes
and compliance with the
Code of Business Conduct,
and establishes procedures
for complaints regarding
accounting, internal
accounting controls or
auditing matters.



The Compensation
Committee assists in
establishing performance
criteria, evaluation and
compensation for the CEO
and approves executive
compensation programs
for other executive officers.
The committee also
monitors and reviews
leadership and succession
planning for executive roles.



The Corporate Governance Committee

reviews our environmental strategies, including climate and sustainability policies. The committee also identifies and recommends candidates for Board membership and advises on the evaluation process for the Board, its committees and directors.



The **Nuclear Oversight**

Committee oversees the safe and reliable management and operation of our nuclear generating facilities. The committee also oversees compliance with policies and procedures to manage and mitigate risks associated with the security and integrity of our nuclear assets and reviews

environmental, health and

safety issues relating to nuclear generating facilities.

Board Governance

Our corporate governance structure consists of certain elements, including the following:

Independent Board Chair Chief Executive Officer and Board Chair roles are separate	Committee Independence 100% of our committees are comprised of independent directors	Director Stock Ownership Robust ownership requirements (i.e., 5x annual cash retainer)
Board Self-Evaluations Annual evaluations for full Board which includes director interviews	Outside Board Service Limit Maximum of 3 other public company Boards (CEO may only serve on the Board of one other public company)	Mandatory Director Retirement By the annual meeting of shareholders following a director's 80 th birthday
Committee Self-Evaluations Annual evaluations for each committee	Succession Planning Annual evaluation of management succession and leadership	Governance Assessment Annual review/assessment of governance policies
Enterprise Risk Board oversight of enterprise risk, overseen by the Audit & Risk Committee	Executive sessions Regular executive sessions of independent directors meeting without management	De-classification of Board Annual elections for all directors after 2026 annual meeting of shareholders

Shareholder Engagement

Shareholder Engagement

We believe that engaging with our investors provides valuable insights for the Board and its committees into investor perspectives and priorities. In October 2023, Constellation contacted holders of over 60% of our outstanding shares with offers to engage. This outreach was in addition to regular communication between our investor relations team and shareholders (e.g., quarterly earnings calls, analyst meetings, and investor and industry conferences). Shareholders who accepted invitations to engage represented approximately 32% of our outstanding shares. The Constellation engagement team was comprised of members from our Office of Corporate Governance, Investor Relations, Sustainability, Compensation, and Human Resources departments. The engagement team met with shareholders to discuss a wide variety of issues, including business operations and strategy, sustainability and climate matters, executive compensation, human capital, and board composition and effectiveness. Engaging openly with our shareholders on these and other topics drives increased accountability, improves decision making, and ultimately creates long-term value. The feedback received from shareholders and other stakeholders was shared with each Board committee and the Board, as appropriate. Our shareholder engagement process is described below.



2023 Shareholder Engagement:
Outreach to over 60% and engaged with 32%

Annual Meeting

- Opportunity for shareholders to ask questions directly to senior management and the Board
- Vote on management and shareholder proposals

Spring/Summer

- Review Annual Meeting vote results
- Review governance and compensation practices in light of investor feedback and governance trends
- Develop focused offseason engagement plan

Fall/Winter

- Engage with shareholders to solicit feedback and understand their priorities and perspectives
- Evaluate potential changes to governance, compensation, and sustainability policies and practices, and various disclosures

Pre-Annual Meeting

- Engage with shareholders on proxy disclosures and vote items including any shareholder proposals
- Discuss and consider Board's vote recommendations

Responsiveness to Shareholder Feedback

Our Audit & Risk, Corporate Governance, Compensation and Nuclear Oversight committees will consider the adoption or recommend Board approval of suggested enhancements to policies, practices, or disclosures to meet investor concerns or expectations, if such action is deemed to be in the best interests of the company and its shareholders.

Shareholder feedback from the 2023 engagement cycle indicated that there were no desired material changes to our environmental, social and governance policies and practices at this time. During our engagement meetings, we received generally supportive comments regarding our compensation structure, sustainability goals, and governance structure. However, as shown below, we received feedback on how to further enhance our disclosures and compensation practices, which we promptly acted on. We are committed to conducting future engagement to continue to learn more about the evolving priorities and issues that matter most to our shareholders.

What We Heard

- Shareholders requested more disclosure regarding our Board's oversight of enterprise risk and risk management.
- Shareholders expressed a desire for the company to include
 a total shareholder return (TSR) component in our longterm incentive program.

How We Acted

- We expanded our discussion of the Board's role in the oversight of risk in this proxy statement (see pages 44–46).
- In February 2024, the Compensation Committee amended the long-term incentive program to include a TSR component beginning with 2024 award grants (see pages 58–59 and 67 for more information). The Compensation Committee and Board believe that this change is responsive to our shareholders and will enhance the balance and rigor of our long-term incentive program while reinforcing our pay-for-performance philosophy.

Table of Contents

Proxy Summary	5
Cautionary Statements Regarding Forward-Looking Information	15
About Us	16
Proposal 1: Election of Directors	23
Our Director Nominees	24
Corporate Governance	35
Director Qualification and Nomination Criteria	35
Board Skills	36
Board Diversity	38
Board Leadership Structure	39
Board Committees	40
Director Independence.	43
Board Role in Risk Oversight	44
Cybersecurity Risk	46
Board and Committee Self-Evaluations	46
Ethics and Compliance	48
Director Compensation	
Ownership of Constellation Stock	
Proposal 2: Say-On-Pay: Advisory Vote on Executive Compensation	
Compensation Committee Report	
Compensation Discussion and Analysis	55
Executive Compensation Tables	71
Summary Compensation Table	
Grant of Plan-Based Awards	73
Outstanding Equity Awards at Year End	74
Option Exercises and Stock Vested	75
Benefit Plans	76
Pension Benefits	76
Potential Payments Upon Termination or Change in Control	78
Pay Versus Performance	83
CEO Pay Ratio	88
Report of the Audit & Risk Committee	
Proposal 3: Ratification of PricewaterhouseCoopers LLP as Constellation's Independent Registered Public Accounting Firm for 2024	90
Additional Information	93
Questions and Answers About the Annual Meeting	95
Appendix A— Definitions of Non-GAAP Measures	A-1



Cautionary Statements Regarding Forward-Looking Information

Cautionary Statements Regarding Forward-Looking Information

This proxy statement contains information that may constitute "forward-looking statements" within the meaning of Section 27A of the Securities Act of 1933, as amended (Securities Act), and Section 21E of the Securities Exchange Act of 1934, as amended (Exchange Act). We intend the forward-looking statements to be covered by the safe harbor provisions for forward-looking statements in those sections. Generally, we have identified such forward-looking statements by using the words "believe," "expect," "intend," "estimate," "anticipate," "project," "target," "forecast," "aim," "should," "will," "may" and similar expressions or by using future dates in connection with any discussion of, among other things, the construction or operation of new or existing facilities, operating performance, trends, events or developments that we expect or anticipate will occur in the future, statements relating to volume changes, share of sales and earnings per share changes, anticipated cost savings, potential capital and operational cash improvements, changes in global supply and demand conditions and prices for our products, statements regarding our future strategies, products and innovations, statements regarding our greenhouse gas emissions intensity reduction goals, and statements expressing general views about future operating results. However, the absence of these words or similar expressions does not mean that a statement is not forward-looking. Forward-looking statements are not historical facts, but instead represent only our beliefs regarding future events, many of which, by their nature, are inherently uncertain and outside of our control. It is possible that our actual results and financial condition may differ, possibly materially, from the anticipated results and financial condition indicated in these forward-looking statements. Risks and uncertainties include, but are not limited to the risks and uncertainties described in (a) Part I, ITEM 1A. Risk Factors, and (b) Part II, ITEM 7. Management's Discussion and Analysis of Financial Condition and Results of Operations in our Annual Report on Form 10-K for the year ended December 31, 2023, and those described from time to time in our future reports filed with the Securities and Exchange Commission.

Readers are cautioned not to place undue reliance on these forward-looking statements, which apply only as of the date of this proxy statement. Forward-looking statements are subject to certain risks and uncertainties that could cause actual results to differ materially from our historical experience and our present expectations or projections. We do not undertake any obligation to publicly release any revision to these forward-looking statements to reflect events or circumstances after the date of this proxy statement.

Throughout this proxy statement, we refer to certain non-GAAP measures, including EBITDA, adjusted EBITDA and free cash flow. See the reconciliation to the corresponding GAAP measure set forth in Appendix A of this proxy statement.

References throughout the proxy statement to "GHG emissions" refer to Scope 1 and Scope 2 emissions.

About Us

About Us

Headquartered in Baltimore, Maryland, Constellation is the nation's largest producer of reliable, carbon-free energy and a leading competitive retail supplier of power and energy products and services for homes and businesses across the United States. Our carbon-free generation fleet produces enough energy to power the equivalent of approximately 16 million homes. We are helping to grow America's economy and accelerate the nation's transition to clean energy with 33,094 megawatts of generating capacity consisting of nuclear, wind, solar, natural gas and hydro assets and annual output that is approximately 90% carbon-free.

What is "clean energy"?

The terms "clean energy" or "clean" as used throughout this proxy statement refer to energy generated by facilities that do not emit greenhouse gases such as carbon dioxide or other harmful pollutants like nitrogen oxides and sulfur oxides during the generation process.

Constellation's Value Proposition Enduring Businesses Ready Premier ESG Company Delivering Value for our Shareholders to Meet the Climate Crisis ~90% carbon-free energy growing · Strong free cash flows, optimized World-class nuclear operator and to 100% carbon-free owned through industry-leading largest generator of carbon-free generation by 2040 electricity 24/7 with ability to operations, support of carbon-free · Committed to advancing diversity, energy and focus on costs extend asset lives equity, inclusion and equal · Disciplined capital allocation Strong advocate for, and ideally opportunity for all in our workplace strategy supports strong positioned to benefit from, energy and communities policies that drive the transition to investment grade balance sheet, Maintaining the highest standards growth investment consistent with carbon-free energy of corporate governance corporate strategy, and return of capital to owners

ESG Overview

ESG Overview

Our ESG principles are central to our business strategy and value proposition. Our values and ESG principles guide us in our central purpose. We are focused on driving action in these critical focus areas:















Board Oversight of ESG

We embed ESG throughout our business activities and strategy. The Board oversees ESG issues, including, but not limited to, evaluating business risks related to climate change, reviewing investment and divestment opportunities related to climate risks, holding ongoing discussions around diversity and corporate culture, and reviewing political contributions. The Board has four standing committees with dedicated responsibilities outlined in each, which are reviewed annually. The Board has delegated to each committee specific aspects of our ESG oversight.

- The Corporate Governance Committee is specifically tasked with overseeing sustainability and climate change strategies, including efforts to protect and improve the environment.
- The Audit & Risk Committee reviews SEC disclosures related to environmental and cyber security risks and maintains oversight of the finance organization and the company's independent auditor. The committee also reviews the processes by which the company assesses and manages ESG-related risks as part of the broader enterprise risk management framework.
- The Nuclear Oversight Committee is specifically tasked with overseeing environmental and safety laws, regulations and standards applicable to ownership and operation of nuclear power facilities. This includes compliance with policies and procedures to manage and mitigate risks associated with nuclear assets, and oversight of both cyber security risks and environmental, health and safety issues related to nuclear generating facilities.
- The Compensation Committee is actively involved in reviewing policies related to executive compensation, human capital and talent development and DEI, monitoring and shaping corporate culture and evaluating potential ESG metrics for compensation programs.

We also have specific executive leaders responsible for advancing our ESG principles. For instance, the Constellation Sustainability Council, led by the Vice President of Sustainability and Climate Strategy, is comprised of executive representatives from key functions within the company. The Council meets four times per year to review sustainability policies and initiatives, ensure strategic alignment, discuss emerging ESG trends, and make informed suggestions to senior executive leadership.

Sustainability

Sustainability is at our core and our values provide a common foundation for our work as a premier sustainability company and proven leader in producing and supplying reliable, clean, carbon-free energy.

Our sustainable business strategy is built on four key strategic principles: powering America's reliable, carbon-free energy future, expanding America's largest fleet of clean energy centers, uplifting and strengthening our communities, and providing energy and sustainability solutions for customers.

We are the nation's largest producer of reliable, clean, carbon-free energy, enhancing grid resiliency with our diverse generation portfolio, including the nation's largest nuclear fleet, and producing approximately 10 percent of the carbon-free energy in the U.S. Our generation fleet, which includes nuclear, hydroelectric, wind, solar and natural gas facilities, has an annual output that is 90 percent carbon-free, and generates enough clean energy to power the equivalent of more than 16 million homes.

Climate Change Commitments

We are committed to operating our business in a socially responsible, sustainable manner by reducing our GHG emissions and as industry leaders, we are committed to accelerating the transition to a clean, carbon-free energy future. Currently, we are developing a roadmap for achieving our climate goals which will include implementation plans and recommendations for tracking progress. This roadmap will put us on a path to achieving our climate commitments while continuing to supply the country with affordable and reliable carbon-free power.

- Clean Electricity Supply: We commit that our own electricity generation will be 95% carbon-free by 2030 and 100% carbon-free by 2040.⁽¹⁾
- Operational Emissions Reduction: We plan to reduce operations driven emissions by 100% by 2040.⁽²⁾ Any emissions that cannot be technologically reduced will be offset. In the interim, we will reduce carbon emissions by 65% by 2030. Also, we commit to reducing methane emissions by 30% by 2030, aligning Constellation with the Global Methane Pledge.
- Clean Customer Transformation: Prior to the end of 2022, we successfully delivered on our commitment to provide 100% of our C&l customers with customer-specific information on their GHG impact for facilities contracting for power and gas supply from Constellation.

Carbon-free, Safe and Reliable Energy

Constellation owns 23,570 MW of carbon-free power generation, including our nuclear fleet that provides clean and dispatchable energy for the electric grid. By providing clean, safe, affordable and reliable energy and expanding the use of our generation fleet to decarbonize other sectors, we are well-positioned to help grow America's data-driven economy, meet the increasing demand for sustainable solutions, and deliver long-term value to our shareholders.

Many sectors of the economy are pivoting to electricity as the power source to reach their decarbonization goals, with electricity demand projected to double by 2050. We are well equipped to meet the need for clean, reliable and affordable energy in the U.S. According to the annual Benchmarking Air Emissions of the 100 Largest Electric Power Producers in the U.S. report, an independent analysis based on publicly reported 2021 air emissions data, we are the nation's largest producer of clean, carbon-free energy with the lowest rate of carbon dioxide emissions among the 20 largest private, investor-owned power producers in the U.S. for the 10^{th} consecutive year. The report showed that the next cleanest company among the group of 20 had more than four-and-a-half times the rate of carbon dioxide emissions (IbCO2e/MWh) as Constellation.

- (1) Subject to policy support and technology advancements.
- (2) From a 2020 baseline.

Board Oversight of Sustainability and Climate Change



Sustainability is an integral part of our business strategy and key to our success.



We review sustainability at the Board level through the Corporate Governance Committee.



We also have designated leadership and team members who work to advance our ESG principles.



The Constellation Sustainability Council, led by the Vice President of Sustainability and Climate Strategy, is comprised of executive representatives from key organizations within Constellation and meets at least four times per year.



The Sustainability Council reviews the company's sustainability policies and activities, ensures alignment with our purpose statement, reviews emerging ESG trends and makes recommendations to management on sustainability policies.



As we continue to develop as a premier energy company of the future, we will routinely evaluate our sustainability goals, track our performance and evaluate our impacts.



Our Nuclear Fleet

Nuclear generation is the backbone of America's energy system and will be even more important as demand for clean, reliable energy grows. No other company in America produces more nuclear energy, safely and efficiently, than Constellation. Constellation owns and operates 21 nuclear reactors in the Mid-Atlantic, Northeast, and Midwest. We also have an ownership interest in four additional reactors with a combined generating capacity of nearly 4,945 MWs, including the partial ownership stake we acquired in the South Texas Project Electric Generating Station in June 2023. South Texas Project is a 2,645 MW dual-unit nuclear plant located about 90 miles southwest of Houston with enough generating capacity to power two million homes, on average. In 2023, we also authorized an investment of \$800 million in upgrades to increase the capacity of our Braidwood and Byron Generating Stations in Illinois by approximately 135 MWs.

As a clean, carbon-free and highly reliable power source, nuclear is an essential part of the solution to combat climate change. Increasingly, federal and global legislative bodies are recognizing nuclear as a source of clean, carbon-free energy that can be relied upon to operate during times when customer demand is at its peak. Nuclear energy emits no GHGs or criteria air pollutants, such as nitrogen oxides (NOX), sulfur dioxide (SO2), particulate matter (PM) or mercury. Constellation's nuclear fleet is the nation's largest and produces reliable baseload generation, staying online approximately 95% of the time. It is also capable of continuing to operate for many decades to come. With second license renewals from the Nuclear Regulatory Commission, the nation's nuclear fleet can operate for another 39 years, longer than any wind or solar resource on the grid or built in the next decade.

Nuclear produces more energy for the same amount of installed capacity than any other generation source. It operates 24 hours per day, 365 days per year, even in extreme cold or heat. It is the backbone of our nation's energy grid. This is not theoretical. Through the Polar Vortex in 2014, Winter Storm Uri in 2021, Winter Storm Elliott in 2022, and numerous other once-in-a-hundred-year events that have happened in recent years, nuclear has kept the system running when other resources have not been available.

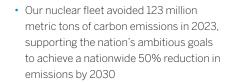
In terms of sustainability, safety, waste management, or long-lived durability, nuclear offers benefits that no other generation resource can. Its importance continues to grow as customers increasingly look for large quantities of firm, clean megawatts that can run 24/7. That's why Constellation is proud to be the best operator of nuclear plants in America.

Our Renewable Fleet

Constellation operates a robust fleet of renewables consisting of hydroelectric, wind and solar power which have a combined capacity of almost 2.6 GW.

- We operate five solar facilities in the West and Mid-Atlantic for a total
 of 268 MW. Our solar facility in California is one of the largest solar
 photovoltaic projects in the state, with 3.8 million panels. The facility has
 a generating capacity of 242 MW producing enough clean, renewable
 electricity to avoid approximately 425,000 metric tons of carbon
 dioxide emissions per year.
- We also operate and have ownership interests in 27 wind projects across 10 states that have generating capacity of about 735 MW of electricity.

Nuclear's Role in a Carbon-Free World



- Nuclear power is one of the most affordable forms of carbon-free electricity, helping to keep energy costs low
- Nuclear power produces less waste and fewer harmful air pollutants than traditional forms of fossil fuel energy
- Nuclear is uniquely resilient, with on-site fuel provisions lasting 18 to 24 months, making it the ideal reliable energy producer in the face of weather anomalies and external volatilities
- Nuclear plants have 24/7 generation capacity and support the expansion of renewables by stabilizing the grid against the intermittent nature of wind and solar generation without the need for backup capacity from fossil fuel generation

- The Conowingo Hydroelectric Generating Station is a clean, run-of-river hydroelectric facility that can generate up to 497 MW of electricity, enough to power approximately 165,000 homes, and can respond to changes in demand within 10 minutes.
- Muddy Run Pumped Storage Facility is a pumped storage hydroelectric facility that can generate up to 1,058 MW of electricity by pumping water into the upper reservoir at night, when demand decreases, to power turbines during subsequent peak-demand periods.
- The Conowingo and Muddy Run hydroelectric assets provide much needed load-leveling power to the Mid-Atlantic region.

We are working to efficiently capture growth opportunities within our existing fleet through wind repowering projects. In 2023, we commenced a \$350 million effort to increase the output and lifespan of our renewable energy portfolio, beginning at our Criterion wind project in Maryland where we are repowering 28 turbines with new, state-of-the-art components that will allow us to increase clean energy production by 79,000 MWh per year and run the project for an additional 20 years.

Innovation

Our culture embraces innovation to achieve a clean energy future. We focus on three key trends or categories of technological transformation: Decarbonization, Digitalization and Diversification. We collaborate with customers, suppliers, universities, governments, national labs and startups to support innovations that will accelerate the energy transition. This includes seeking federal and state government grants to demonstrate and deploy clean energy technologies. We also invest in and commercialize technological advancements essential to achieve a clean, carbon-free energy future. Our commitment to innovation, investments in applied technology projects, policy engagement and advocacy work help us to live our values as a climate champion.

Clean Energy Centers

Our nuclear generation facilities are clean energy centers that we are leveraging to explore co-location of customer load, utilization of direct air capture of carbon dioxide, and production of clean hydrogen and other sustainable fuels to reduce industrial emissions. Each of our nuclear stations has positive benefits beyond its current use as a baseload carbon-free energy source and provider of electricity to the electric grid. These clean energy centers can satisfy the growing demand for clean and flexible energy while producing clean hydrogen. Additionally, other end users may locate their facilities adjacent to our nuclear plants—or behind the meter—so they can take direct advantage of our clean, 24/7 carbon-free electricity. Due in part to the increasing demand for digital infrastructure projects to fuel new technologies like artificial intelligence, major tech companies are expected to make significant investments in large data centers over the next five years, which would lead to increased demand for clean, reliable sources of electricity that will run 24/7. Accordingly, the co-location of data centers with our clean energy centers may provide opportunities for additional value creation in the future. As the nucleus of the clean energy centers, our nuclear plants will serve as a highly valued and essential climate solution well past mid-century—the target date for achieving a zero-carbon economy.

Further Information

For additional information regarding our sustainability strategy and program as well as a copy of our 2023 sustainability report, please visit the company's website at www.constellationenergy.com.



Diversity, Equity & Inclusion (DEI)

Diversity, Equity & Inclusion (DEI)

Constellation operates in a world rich in diversity including, among other things, race, ethnicity, religious belief and practice, gender identification, sexual orientation, disability, life experience, age, socioeconomic status, experience and thought. Constellation engages in equal opportunity in the workforce and does not discriminate in its employment decisions. We recognize that engaging and supporting a diverse and inclusive workforce at all levels of the company is key to fostering innovation, growing an engaged culture, and delivering strong performance.

Our employees are our greatest asset and form the foundation of our success. We cultivate a workplace culture where all individuals can grow and develop to contribute to their full potential. We strive to recruit, develop and support an innovative, diverse team of employees that uplifts and strengthens our communities.

Board Oversight of DEI

The Board of Directors is focused on building and maintaining a corporate culture that values and prioritizes diversity, equity, and inclusion and equal opportunity for all. The Board receives regular updates from senior management regarding the progress the company has made in achieving its overall DEI goals and objectives.

Key Elements of Our DEI Mission

1

Integrating diversity, equity and inclusion as a business imperative and core value

3

Providing a workspace where we respect one another, that creates a sense of belonging, and in which each employee can grow and contribute at their greatest potential

2

Attracting, retaining and advancing employees who will best understand and serve our vision, values, customers, partners, and communities

4

Creating and fostering an inclusive purchasing environment while building an ecosystem of sustainable relationships; expanding opportunities; and cultivating the growth of diverse businesses, including small businesses, which add value to Constellation and our communities.

Our DEI Strategic Priorities



Strategic Talent Sourcing To be intentional in our sourcing efforts to attract qualified talent including from diverse populations via relationships, technology, and inclusive practices. We will strive to increase the diversity of our candidate pool through new and unique sources, including our workforce development effort.



Workforce Development

To focus on elevating career awareness, fostering equal access and advancing skills of workers from communities that have historically been underrepresented in the energy industry and to invest over \$1 million in community partners that are investing in underserved community members to create family sustaining careers. Amplify scholarship, university, community college and technical college partnerships with a focus on improving diversity within STEM majors.



Business/ Supplier Diversity To drive value through creating an inclusive supply chain that enables, equips, and empowers diverse businesses, including small businesses, to thrive in our marketplace. To be recognized for empowering a supplier ecosystem that fosters economic inclusion, and drives top and bottom-line growth through innovation, competition, and supply chain stability.



Equity and Belonging

To eliminate barriers to participation and create opportunities for all employees by establishing a culture of inclusion and belonging by leveraging the efforts of the Diversity, Equity and Inclusion Center of Excellence. We also regularly conduct DEI training offered for all employees.

DEI Highlights

DEI Highlights

Since we began operating as a stand-alone public company in 2022, we have implemented and/or accomplished the following:

- **Powering Change:** \$1.25 million investment in workforce development community organizations that are investing in underrepresented populations and underserved communities to create family sustaining careers.
- **PowerEd:** Holistic engagement with educational institutions, including historically Black colleges and universities (HBCUs) Hispanic serving institutions, minority-serving institutions and technical schools and other organizations to improve diversity within STEM majors.
- **Constellation Scholars:** Work with colleges and non-profit organizations to provide financial support for institutions to offer scholarships specifically geared toward students with varied backgrounds looking to pursue careers in STEM.
- Building Trades Diversity Pledge and Engagement: Historic pledge with unions and contractors to help eliminate bias, foster inclusion, and increase diversity in the building trades among populations that have not historically worked in the energy industry. Work and participate with trade groups and local vocational schools to provide exposure, knowledge, and equal access to careers.
- **Business/Supplier Diversity:** Received the Most Committed Energy Corporation for Diversity and Inclusion Award from the Maryland Washington Minority Contractors Association (MWMCA), and in 2023, named a Supply Chain Diversity Leader, which recognized our support of over 20,000 jobs at small and diverse suppliers in 2022.
- **Employee Resource Groups (ERGs):** Support of nine ERGs that are open to all employees in order to allow employees opportunities to share experiences and connect with colleagues. Over 5,000 employees participate in at least one ERG, and there are over 67 chapters throughout the company.
- DEI Resources, Training and Webinars: Regular internal messaging from senior executive leadership which reinforces our DEI values and expectations as well as DEI highlights, engagement opportunities, and educational resources for employees. Additional resources include: ongoing training for new hires and other employees, experimental learning, and a DEI webinar series on emerging topics.
- Association Relationships and Alignment: Support of local and national organization programs dedicated to professional development, community engagement, and advocacy for diverse populations. We have made pledges to several organizations such as CEO Action for Diversity and Inclusion, DisabilityIN, Equal by 30, DEI PACE, Parity Pledge, and the Human Rights Campaign Business Coalition for the Equality Act.
- **Pay Equity:** We conduct analyses on gender and racial pay equity. We also provide training and review hiring and promotion processes to avoid unconscious bias and include equal pay efforts in broader company-wide equity initiatives. These actions help to create an environment where all employees can thrive and advance as equal members of the workforce.
- Religious Accommodations: Our company's policies provide for reasonable accommodation for employees' religious practices and observances including time and space for prayer and accommodations for religious dress/attire and dietary restrictions.
- 2023 Great Place to Work Certification: In 2023, we were Certified™ by Great Place to Work®. In a survey of approximately 5,000 employees, 81% of those who responded said that Constellation is a great place to work about 24 points higher than the average U.S. company.



Proposal 1:

Election of Directors

We currently have a classified board structure that is being phased out over a three-year period which began at the 2023 Annual Meeting of Shareholders. The Corporate Governance Committee has recommended, and the Board has nominated, our current Class II directors, Bradley Halverson, Charles Harrington, Dhiaa Jamil and Nneka Rimmer for re-election by shareholders as Class II directors. The initial term of the Class II directors will expire at the 2024 Annual Meeting of Shareholders. Upon re-election, each such director will serve a two-year term through 2026 or until their successor is elected and qualified, or his or her earlier death, resignation or removal. Commencing in 2026, all of our directors will stand for election each year for annual terms and following the 2026 Annual Meeting of Shareholders, our Board will no longer be divided into three classes.

Each director shall be elected by a plurality of the votes cast. However, under our bylaws, for any incumbent director to become a nominee for election by the shareholders as a director, that director must tender an irrevocable offer to resign from the Board in the event that the director receives a plurality of the votes cast, but fails to receive a majority of the votes cast in an uncontested election.

In an uncontested election, if an incumbent director receives a plurality of the votes cast, but does not receive a majority of the votes cast, the Corporate Governance Committee, or such other independent committee designated by the Board, must make a recommendation to the Board as to whether to accept or reject the offer of resignation of the incumbent director, or whether other action should be taken. The independent members of the Board will consider the Corporate Governance Committee's recommendation and publicly disclose the Board's decision and the basis for that decision within 90 days from the date of the certification of the final election results. The director not receiving a majority of the votes cast will not participate in the Corporate Governance Committee's recommendation or the Board's decision regarding the offer to resign. For this purpose, the term "a majority of the votes cast" means that the number of votes cast "for" a director's election exceeds the number of votes cast "against" the director's election. Further, a "contested election" is one in which the Corporate Secretary receives a notice that a shareholder has nominated or intends to nominate a person for election to the Board in compliance with our bylaws and such nomination has not been subsequently withdrawn on or prior to the tenth day before the notice of meeting is first mailed.

A brief statement about the background and qualifications of each nominee and each continuing director is provided on the following pages. No director has a familial relationship to any other director, nominee for director or executive officer.

All of the nominees are presently members of the Board, and the Board is recommending that all four nominees be elected. Each nominee has informed the Board that he or she is willing to serve as a director. If any nominee for whom you have voted becomes unable to serve, your proxy may be voted for another person designated by the Board. It is the intention of the proxyholders to vote proxies for the election of the nominees named in this proxy statement, unless such authority is withheld.



The Board of Directors Recommends a Vote "FOR" Each Nominee.

Our Director Nominees

Biographies of Class II Directors with Terms Expiring at the 2024 Annual Meeting

A brief biography regarding the background and qualifications of each director nominee is provided on the following pages. Each nominee's biographical information includes a description of the director's experience, qualifications, attributes and skills that qualify him or her to serve on the Board of Directors.



Bradley M. Halverson – Independent Director

Former Group President, Financial Products and Corporate Services and Chief Financial Officer — Caterpillar Inc.

Age: 62

Director Since: February 2022

Committees:

- Compensation
- Corporate Governance

Other current public directorships:

- Sysco Corporation (since 2016)
- Lear Corporation (since 2020)
- Satellogic, Inc. (since 2022)

Mr. Halverson is the former Group President, Financial Products and Corporate Services and Chief Financial Officer of Caterpillar, Inc., the world's leading manufacturer of construction and mining equipment, diesel and gas engines, turbines and locomotives. Prior to serving in that leadership role from 2013 to 2018, Mr. Halverson held a series of positions with increasing responsibility during his 30-year tenure with the company, including: Vice President, Financial Services from 2010 to 2013; Corporate Controller, Global Finance & Strategic Services from 2004 to 2010; and Corporate Business Development Manager, Corporate Services from 2002 to 2004, among others since joining the company in 1988.

Prior to his work at Caterpillar, Mr. Halverson worked as Financial Reporting Manager with Rolscreen Company and, before that, he worked in a series of roles with Price Waterhouse LLP. Mr. Halverson currently serves as: an independent director, Chair of the Audit Committee and a member of the Compensation and Leadership Development and Executive Committees of the board of Sysco Corporation, a food distributor; an independent director and a member of the Audit and People & Compensation Committees of the board of Lear Corporation, a global automotive technology company; and an independent director and chair of the Audit Committee of the board of Satellogic, Inc., a company specializing in Earth-observation satellites.

He also served as a director for Custom Truck One Source from 2018-2021. Mr. Halverson currently serves as a member of the board of trustees of the Easterseals Central Illinois Foundation, and previously served as Chairman of the board of directors of Easterseals Central Illinois and member of the OSF St. Francis Medical Center Community Foundation Board.

Particular experience, attributes or skills that qualify director for Board membership:

Mr. Halverson's deep expertise in accounting, financial reporting and corporate finance, and his leadership experience in the areas of executive leadership and management, corporate strategy development, mergers and acquisitions, risk management, information technology systems oversight and international business provides the Board with critical perspectives on important strategic, financial, and other public company issues. In addition, Mr. Halverson provides the board with important insights regarding the financial services industry and financial markets that are relevant to the Board's oversight of critical financial matters.



Charles L. Harrington - Independent Director

Former Executive Chairman and Chief Executive Officer — Parsons Corporation

Age: 65

Director Since: February 2022

Committees:

- Audit & Risk
- Corporate Governance (Chair)
- Nuclear Oversight

Other current public directorships:

- J.G. Boswell Company (since 2015)
- JBT Corporation (since 2021)
- Korn Ferry (since 2022)

Mr. Harrington is the former Chairman, Chief Executive Officer and President of Parsons Corporation, a technology services company in the global defense, intelligence and critical infrastructure markets. Before becoming Executive Chairman in 2021 and retiring in 2022, Mr. Harrington served as Chairman, Chief Executive Officer and President of Parsons from 2008 to 2021, after serving in a series of positions with increasing responsibility, including: Executive Vice President, Chief Financial Officer and Treasurer from 2006 to 2008; President, Commercial Technology Group from 2003 to 2006; and President, Communications Technology Group, from 1999 to 2002, among others.

Mr. Harrington also serves as a member of the board of directors of JBT Corporation, J.G. Boswell Company, Korn Ferry and the Cal Poly Foundation. He previously served as a member of the board of directors of The AES Corporation, a global energy company, from 2013 to 2020.

Particular experience, attributes or skills that qualify director for Board membership:

Mr. Harrington's extensive leadership experience in operations, finance, strategy development and execution, M&A, and business development that he developed while serving as the Chief Executive Officer and President of Parsons Corporation is important to the Board as it oversees the management of Constellation's strategy and growth. Coupled with his financial expertise as a former Chief Financial Officer and Treasurer, along with his engineering technical expertise encompassing large infrastructure projects and nuclear projects, Mr. Harrington brings a broad range of expertise to the board. His deep executive leadership experience and his prior service on the board of a large public energy company that owns utilities and global power generation assets brings to the Board significant oversight expertise. Mr. Harrington also brings relevant experience from the building of a leading cyber practice at Parsons Corporation.



Dhiaa M. Jamil - Independent Director

Former Executive Vice President and Chief Operating Officer — **Duke Energy**

Age: 67

Director Since:

June 2023

Committees:

- Compensation
- · Nuclear Oversight

Other current public directorships:

• None

Prior to his retirement in June 2023, Mr. Jamil served as Executive Vice President and Chief Operating Officer of Duke Energy, one of the largest energy holding companies in the U.S., a position he held since 2015. In that role, Mr. Jamil was responsible for the company's generating fleet, transmission grid, enterprise-wide project management and construction, environment, health and safety and other related support functions. From 2008 to 2015, Mr. Jamil served as Executive Vice President of Duke Energy's regulated generation and as Chief Nuclear Officer, where he oversaw the largest regulated nuclear fleet in the country. During that time, he played a key role in Duke Energy's 2012 merger with Progress Energy, integrating and transforming a fleet of 12 nuclear units. Earlier in his career, he held various leadership roles of increasing responsibility at Duke Energy's Oconee, McGuire and Catawba nuclear stations, including station manager and site vice president.

Mr. Jamil is a former chair of the UNC Charlotte Energy Production Infrastructure Center (Epic) Advisory Board and served as a trustee for the Duke Energy Foundation, the philanthropic arm of Duke Energy. He also served on the board of directors of the Nuclear Energy Institute from 2014 - 2023 and Nuclear Electric Insurance Limited, which insures all nuclear power plants in the U.S., from 2013 to 2022. He has also previously served on various utilities' nuclear safety review boards and was a member of the National Nuclear Training Accrediting Board.

Particular experience, attributes or skills that qualify director for Board membership:

With more than 40 years of experience in the energy industry, Mr. Jamil is a trusted and dependable leader with a track record of operating generation assets safely, reliably and effectively. As an executive with 14,000 employees under his scope of responsibility while at Duke Energy, Mr. Jamil gained valuable insight into the demands and challenges associated with managing large organizations, which is important to the Board as it oversees the management of Constellation's strategy and growth. In addition to his extensive operational leadership experience in the energy industry, Mr. Jamil also brings to the Board robust expertise in the nuclear power generation business, as well as a deep and desired appreciation for the reliability and environmental benefits of nuclear energy.



26



Nneka Rimmer – Independent Director

Former President, Global Flavors & Extracts — McCormick & Company, Inc.

Age: 52

Director Since: November 2022

Committees:

- Audit & Risk
- Nuclear Oversight

Other current public directorships:

• Energizer Holdings, Inc. (since 2018)

Prior to her retirement in 2021, Ms. Rimmer served as President, Global Flavors & Extracts, for McCormick & Company, Inc., a global leader that manufactures, markets and distributes spices, seasoning mixes, condiments and other products to the food industry. Ms. Rimmer held a series of roles with increasing responsibility at McCormick & Company, including: Senior Vice President, Business Transformation, from 2019-2020, Senior Vice President, Strategy and Global Enablement, from 2017-2019; and Senior Vice President, Corporate Strategy & Development, from 2015-2017.

Prior to joining McCormick, Ms. Rimmer spent 15 years with Boston Consulting Group (BCG) focused on advising Fortune 100 C-Suite executives and board directors on global growth, M&A strategy, talent development and change management. She rose to become BCG's first Black female partner, with leadership positions across the consumer goods and retail, public sector and strategy practices.

Ms. Rimmer currently serves as an independent director and member of the Audit and Human Capital Committees of the board of Energizer Holdings, Inc., a manufacturer of batteries and other products. She is also on the boards of Wellness Pet LLC and Wheel Pros LLC, two private equity-owned consumer products companies. Additionally, Ms. Rimmer serves as a trustee of the University of Maryland, Baltimore.

Particular experience, attributes or skills that qualify director for Board membership:

Ms. Rimmer's extensive financial, leadership and risk management skills that she developed by serving in various senior leadership roles at McCormick & Company, combined with her broad experience serving on boards and key committees of other companies, provides the Board with relevant insights and expertise when overseeing Constellation's strategy, risk management and growth. Ms. Rimmer's deep experience with identifying and driving growth opportunities through mergers, acquisitions and other strategic investments provides the Board with valuable perspectives when considering potential opportunities for growth.

Biographies of Continuing Class I Directors with Terms Expiring at the 2026 Annual Meeting

The Board is classified until the 2026 Annual Meeting and, therefore, the following individuals who are Class I directors will not stand for re-election at the 2024 Annual Meeting of Shareholders.



Joseph Dominguez - Non-Independent Director

President and Chief Executive Officer — Constellation

Age: 61

Director Since: February 2022

Committees:

• None

Other current public directorships:

None

Mr. Dominguez is the President and Chief Executive Officer of Constellation. As President and Chief Executive Officer, Mr. Dominguez oversees Constellation's carbon-free energy fleet of nuclear, wind, solar, hydro-electric and natural gas facilities in 19 states, and the nation's top competitive retail and commodities business, which provides electricity, natural gas and other energy-related products and services to two million residential, public sector and business customers nationwide, including more than three-fourths of the Fortune 100.

Previously, Mr. Dominguez served as Chief Executive Officer of ComEd, a subsidiary of Exelon Corporation. In that role, he was responsible for the safe and reliable delivery of electricity to customers and oversight of the management of the electric grid for over four million residential and business customers in Chicago and most of northern Illinois.

Prior to joining ComEd, Mr. Dominguez served as Executive Vice President of Governmental and Regulatory affairs and Public Policy for Exelon, where he led the development and implementation of federal, state, and regional governmental, regulatory, and public policy strategies. Mr. Dominguez was also a partner in the law firm of White and Williams, LLP, with a broad-based litigation practice counseling large and small corporations, institutions and government entities. Prior to joining White and Williams LLP, Mr. Dominguez served as an Assistant U.S. Attorney in the Eastern District of Pennsylvania.

Particular experience, attributes or skills that qualify candidate for Board membership:

As the President and Chief Executive Officer of Constellation and through his prior experience at ComEd, Exelon and as a practicing attorney, Mr. Dominguez brings to the Board an extensive knowledge and understanding of the company's business, operations, finances, risks and strategy, as well as extensive regulatory, risk management and oversight expertise. His diverse experience and deep knowledge of the energy industry is crucial to the company's strategic planning and operational success. As the only employee-director on the Board, Mr. Dominguez is able to provide the Board with management's view of all facets of the company, supplying the Board with invaluable information to utilize in overseeing the business and affairs of the company.



Julie Holzrichter - Independent Director

Chief Operating Officer — CME Group Inc.

Age: 56

Director Since: February 2022

Committees:

- Audit & Risk
- Compensation

Other current public directorships:

• None

Ms. Holzrichter is Chief Operating Officer of CME Group Inc., the world's leading derivatives marketplace. In this role, she is responsible for managing the company's global operations and clearing and post-trade service division. During the course of her more than twenty-five year career with the company, Ms. Holzrichter has held a series of roles with increasing responsibility at CME Group Inc. Prior to being appointed to her current role in 2014, Ms. Holzrichter served as: senior managing director of Global Operations from 2012 to 2014; managing director, Global Operations from 2007 to 2012; and director, Operations, from 2006 to 2007, among others. Additionally, she has led the integration of global operations for a number of multi-billion-dollar mergers and acquisitions throughout her tenure.

Ms. Holzrichter serves on the board of the National Futures Association and she is a member of the Futures Industry Association and Women in Listed Derivatives, ChicagoFirst and the CME Group Women's Initiative Network. She previously served on DePaul University's Finance Advisory Board and DePaul University's Arditti Center for Risk Management Advisory Board.

Particular experience, attributes or skills that qualify candidate for Board membership:

Ms. Holzrichter brings substantial senior management, operational and financial experience to the Board through her long tenure of increasing responsibility with CME Group, which is a highly regulated global business. She has served as the Chief Operating Officer of CME Group since 2014 and leads CME Group's trading floor operations, global market solutions and services, data centers and critical infrastructure, global security, and business continuity and crisis management functions. Her operational, leadership, financial derivatives market, and technology experience provides the Board with valuable insight and expertise that is relevant to the Board's oversight of complex financial, operational, cybersecurity, technology and investment risks that are critical to Constellation's operations, business and growth.



Ashish Khandpur - Independent Director

President and Chief Executive Officer - Avient Corporation

Age: 56

Director Since: February 2022

Committees:

- Compensation
- Corporate Governance

Other current public directorships:

• Avient Corporation (since 2023)

Dr. Ashish Khandpur is President and Chief Executive Officer of Avient Corporation, a leading provider of specialized and sustainable material solutions. Previously, he was Group President of the multi-billion Transportation & Electronics business group for 3M Company, a global corporation operating in the fields of transportation, electronics, industrial, worker safety, health care and consumer. During his 28-year career with 3M, Dr. Khandpur held a series of roles with increasing responsibility, including Executive Vice President, Transportation & Electronics business group, from 2019 to 2021; Executive Vice President, Electronics & Energy business group, from 2017 to 2019; Senior Vice President, Research & Development and Chief Technology Officer, from 2017, among other roles.

Dr. Khandpur is a member of the Dean's Advisory Board, College of Science and Engineering, for the University of Minnesota and served as a trustee for the University of St. Thomas from 2017 to 2021. Dr. Khandpur also served as a director for the 3M Foundation from 2012 to 2017, and he also served as a director for 3M India in 2014.

Particular experience, attributes or skills that qualify candidate for Board membership:

Dr. Khandpur's extensive technical and business background combination, deep experience in complex global operations and research and development provide an invaluable perspective to the Board. Based on his 28 years of experience at 3M, and his current role as President and Chief Executive Officer of Avient Corporation, Dr. Khandpur brings to the Board his unique perspectives on leadership, innovation, and new business creation through application of technology to customer or market needs and challenges. Additionally, his technological and operational experience provides the Board with valuable insight and expertise that is relevant to the Board's oversight of complex financial, operational, cybersecurity and technology risks that are critical to Constellation's business, operations, and growth.



Biographies of Continuing Class III Directors with Terms Expiring at the 2025 Annual **Meeting**

As explained above, the Board is classified until the 2026 Annual Meeting and, therefore, the following individuals who are Class III directors will not stand for re-election at the 2024 Annual Meeting of Shareholders.



Laurie Brlas - Independent Director

Former Executive Vice President and Chief Financial Officer — Newmont Mining Corporation

Age: 66

Director Since:

February 2022

Committees:

- · Audit & Risk (Chair)
- · Corporate Governance

Other current public directorships:

- Albemarle Corporation (since 2017)
- Graphic Packaging Holding Company (since 2019)
- Autoliv, Inc. (since 2020)

Prior to her retirement in 2016, Ms. Brlas served as Executive Vice President and Chief Financial Officer of Newmont Mining Corporation, a leading gold and copper producer with U.S. and international operations. From 2006 to 2013, Ms. Brlas served in a series of senior leadership positions at Cliffs Natural Resources, an iron ore producer, including as Executive Vice President and President, Global Operations. Prior to that, Ms. Brlas served as Senior Vice President and Chief Financial Officer of STERIS Corporation, a provider of infection prevention and other procedural products and services, from 2000 to 2006, and from 1995 to 2000 she held a series of positions with increasing responsibility with Office Max, Inc., an office products retailer. Ms. Brlas is a certified public accountant and certified management accountant.

Ms. Brlas currently serves as an independent director, Chair of the Audit & Finance Committee and a member of the Capital Investment Committee of the board of Albemarle Corporation, a global chemical manufacturer; an independent director and member of the Compensation and Management Development and Nominating and Corporate Governance Committees of Graphic Packaging Holding Company, which specializes in the design and manufacturing of packaging for commercial products; and an independent director and member of the Audit and Risk and Nominating and Corporate Governance Committees of the board of Autoliv, Inc., an automotive safety supplier. She previously served as a director of Perrigo Company plc, a global healthcare company, from 2003 to 2019, Calpine Corporation, an energy company, from 2016 to 2018 and NOVA Chemical Corporation, a plastics and chemical manufacturer, from 2008 to 2009. Ms. Brlas previously served as a member of the board of Exelon Corporation from 2018 to 2022.



Particular experience, attributes or skills that qualify director for Board membership:

Ms. Brlas has deep expertise in accounting, financial reporting and corporate finance, and has executive leadership and management experience that she brings to the Board as it oversees Constellation's business, financing and public reporting. Ms. Brlas' service on the board of directors of several companies also provides the Board with critical perspectives on complex financial and operational issues. Her past executive leadership experience and extensive service on the boards of publicly traded companies also provides the Board with valuable insight and expertise that is relevant to the Board's oversight of complex financial, operational and investments risks that are critical to Constellation's operations, business, and growth.

31



Yves C. de Balmann – Independent Director

Executive Partner at Bridge Growth Partners

Age: 77

Director Since: February 2022

Committees:

- · Compensation (Chair)
- · Corporate Governance

Other current public directorships:

None

Mr. de Balmann has been an Executive Partner at Bridge Growth Partners, a private equity firm, since 2019. Mr. de Balmann served as the Co-Chairman of Bregal Investments LP, a private equity investing firm, from 2002 to 2012. Previously, he served as Vice-Chairman of Bankers Trust Corporation, where he was in charge of Global Investment Banking, until that firm's merger with Deutsche Bank in 1999, at which time he became Co-Head of Deutsche Bank's Global Investment Bank and Co-Chairman and Co-Chief Executive Officer of Deutsche Banc Alex, Brown from 1999 to 2001.

Previously, Mr. de Balmann served as a director of ESI Group, a provider of virtual prototyping software and services, which was listed on the Euronext Paris. Mr. de Balmann also served as a director of Laureate Education, Inc. (listed on Nasdaq) and as the non-executive chairman of Conversant Intellectual Property Management. Mr. de Balmann served as a member of the board of Exelon Corporation from 2012 to 2022.

Particular experience, attributes or skills that qualify director for Board membership:

Mr. de Balmann brings extensive leadership, financial, risk management, strategic investment and mergers and acquisition experience to the Board. Through this unique experience managing a global investment bank, Mr. de Balmann provides the Board with important perspectives in managing the operations and overseeing the financial condition of Constellation.

Mr. de Balmann also brings to the Board a deep understanding of the power utility and power generation businesses, having served on board of Exelon Corporation, the company's former parent corporation, for over ten years.



Robert J. Lawless - Independent Director

Former Chairman, President and Chief Executive Officer—McCormick & Company, Inc.

Age: 77

Director Since: February 2022

Committees:

• Corporate Governance

Other current public directorships:

None

Mr. Lawless served as Chairman of the Board of McCormick & Company, Inc., a global leader that manufactures, markets, and distributes spices, seasoning mixes, condiments and other products to the food industry from 1997 until 2009. Mr. Lawless also served as President from 1996 to 2006 and Chief Executive Officer from 1997 to 2007, after serving in a series of positions with increasing responsibility, including Chief Operating Officer; Executive Vice President; Senior Vice President – The Americas; Group Vice President – Europe; Vice President & Deputy Managing Director, International Group, among others.

Mr. Lawless previously served as a director of Constellation Energy Group from 2002 to 2012, when Constellation Energy Group merged with Exelon Corporation. He also served as a member of the board of Exelon Corporation from 2012 to 2022.

Mr. Lawless serves as a director for various non-profit organizations, including Operation Walk Canada and Teen Challenge Canada, and Habitat for Humanity in Fort Myers, FL as well as London, ON, Canada. He previously served as a director for Baltimore Life Companies.

Particular experience, attributes or skills that qualify director for Board membership:

Mr. Lawless brings to the Board valuable experience in managing a large public company based on his service as Chairman, President and Chief Executive Officer of McCormick & Company. Mr. Lawless has significant experience in program management, finance, manufacturing, and operations. Mr. Lawless also brings to the Board his extensive leadership experience and skills in managing and operating a complex business, as well as extensive financial, international, technology, risk management and strategic planning expertise. In addition, Mr. Lawless contributes to the Board his deep understanding of the power utility and power generation businesses, having served for more than 20 years on the boards of Exelon Corporation and Constellation Energy Group.



Admiral John M. Richardson – Independent Director

Former Chief of Naval Operations — U.S. Navy

Age: 63

Director Since: February 2022

Committees:

- Audit and Risk
- Corporate Governance
- Nuclear Oversight (Chair)

Other current public directorships:

- The Boeing Company (since 2019)
- BWX Technologies, Inc. (since 2020)

Admiral John Richardson (Ret.) served 37 years in the U.S. Navy, completing his service as the Chief of Naval Operations (CNO), the top officer in the Navy.

While in the Navy, Admiral Richardson served in the submarine force. He commanded the attack submarine USS HONOLULU in Pearl Harbor, Hawaii, for which he was awarded the Vice Admiral James Bond Stockdale Inspirational Leadership Award. He went on to command at every level of the Navy.

Admiral Richardson served as the Director of Naval Reactors from 2012 until 2015, with responsibility for the full life-cycle, including regulatory responsibilities of more than 90 reactors operating around the world on nuclear-powered warships. After serving in this role, Admiral Richardson served as the 31st Chief of Naval Operations, the senior officer in the Navy, from 2015 until 2019. Admiral Richardson retired from the Navy in August 2019.

Admiral Richardson currently serves as an independent director, Chair of the Special Programs Committee and a member of the Aerospace Safety and Finance Committees of the board of The Boeing Company, an aerospace company; and as an independent director and member of the Audit and Finance and Compensation Committees of BWX Technologies, Inc., a supplier of nuclear components and fuel. Admiral Richardson served as a member of the board of Exelon Corporation from 2019 to 2022. He also serves on the boards of the Center for New American Security and the Navy League of the United States. He is a senior advisor to the Johns Hopkins University Applied Physics Laboratory and a member of the National Academy of Engineering.

Particular experience, attributes or skills that qualify director for Board membership:

Admiral Richardson brings deep expertise to the Board in the areas of safety, regulation, and oversight of complex, highrisk systems, as well as extensive crisis management and national security experience. Admiral Richardson's experience leading the U.S. Navy as well as his expertise in nuclear oversight and operational excellence brings invaluable knowledge to the Board and richly informs his leadership of the Nuclear Oversight Committee. Admiral Richardson also brings desired knowledge of the nuclear energy and cybersecurity threats, as well as valued experience with the demands and challenges associated with managing large organizations from his service as Chief of Naval Operations and other senior leadership positions in the U.S. Navy.



Corporate Governance

Constellation and the Board are committed to maintaining the highest standards of corporate governance, which we believe are essential for sustained success and creating long-term shareholder value. We believe our strong corporate governance practices will help us achieve our performance goals and maintain the trust and confidence of our shareholders, employees, customers, regulators, and other stakeholders.

Director Qualification and Nomination Criteria

Effective oversight of Constellation's strategic direction requires our Board of Directors to be composed of diverse individuals who possess attributes and core competencies important to the company. The Corporate Governance Committee identifies and recommends director nominees for election to the Board and periodically retains a search firm to assist with the identification of potential candidates. The Corporate Governance Committee may also consider nominees suggested by other sources, including incumbent Board members and shareholders.

The Corporate Governance Committee and the Board determine the appropriate mix of skills and characteristics required to meet the needs of the Board as a whole and evaluate the qualifications of each director candidate in accordance with the criteria described in the director qualification standards section of our Corporate Governance Principles. The Board believes that directors should be selected so that the Board represents diverse experience at various policy-making and executive levels in business, government, and in sectors that are relevant to the company's business operations.

In evaluating the qualifications of director nominees, the Corporate Governance Committee considers factors including, but not limited to, the following:

Integrity	Judgment
Embodiment of the highest personal and professional ethics, integrity, and values	Possession of an inquiring and independent mind, practical wisdom, and mature judgment
Industry Background	Skills/Expertise
Broad training and experience at the policy-making level in business, government, education, technology, or other sectors relevant to the company's business and operations	Expertise that is useful to the enterprise and complementary to the background and experience of other directors
Diligence	Time Commitment
Willingness to remain current with industry and other developments relevant to Constellation's strategic direction	Willingness to devote the time required to execute the duties and responsibilities of Board membership and a commitment to serve over a period of years to develop knowledge about Constellation's operations
Loyalty	Independence
Commitment to representing the long-term interests of shareholders,	Involvement only in activities or interests that do not conflict with

The director selection criteria described above are evaluated by the Corporate Governance Committee each time a new candidate is considered for Board membership. The Corporate Governance Committee and the Board may consider other factors they deem to be relevant to the success of a publicly traded company operating in the energy sector. As part of the annual nomination process, the Corporate Governance Committee reviews the qualifications of each director nominee, including currently serving Board members, and reports its findings to the Board. On February 6, 2024, the Corporate Governance Committee determined that each Board nominee satisfied the criteria described above and advised the Board that each of the director nominees listed under "Proposal 1: Election of Directors" is qualified to serve on the Board.

Board Skills

Board Skills

The Corporate Governance Committee regularly reviews of a skills matrix to ensure that the Board continues to be comprised of members with the appropriate set of skills, qualifications, and experiences. The skills matrix includes the following skills and attributes:

Skills

Accounting and Finance



Experience in accounting, finance and capital management, including oversight of financial statements and operating results; experience assessing the financial merits of strategic opportunities.

Business Development and Transformation



Experience in overseeing or monitoring the implementation of strategies to drive operational growth and development, or fundamentally change the processes and systems across a business to achieve measurable improvements in efficiency, effectiveness and stakeholder satisfaction.

Corporate Governance



Experience maintaining board and management accountability; a deep understanding of strong governance and compliance practices that protect and align with the interests of investors and other stakeholders; experience in investor relations.

Environment and Sustainability



Experience in overseeing or advising on environmental, climate or sustainability practices; understanding of environmental policy, regulation, risk and business operations in regulated industries; experience in managing environmental impacts; in-depth knowledge of operational risks.

Executive



CEO or other executive management leadership experience with an understanding of how to lead complex organizations.

Industry and Infrastructure



Experience in energy industries; expertise in energy markets, energy generation, renewable and clean energy, electric transmission and understanding of the public policy issues and risks associated with the reliability, resiliency, and safety of energy fleet operations and electric transmission systems.

Regulatory and **Policy**



Experience in regulatory affairs, public policy, or government; exposure to heavily regulated industries and their governing bodies; experience directly managing one or more members of management engaged in policy or regulatory affairs.

Risk Management



Experience identifying, assessing, and controlling financial or business risks including those risks with potential to impact public safety, operations, and shareholder value, including environmental impacts.

Safety and Cybersecurity



Experience monitoring and overseeing safety and physical security measures necessary for safe transmission and distribution operations; understanding of cyber threats, risk mitigation and policy.

Talent Management



Experience in planning and building a talented workforce; understanding the drivers of individual growth and development; familiarity with developing effective compensation and benefits programs.

Technology and Innovation



Management or oversight experience with technologies key to the energy markets including business systems, customer platforms, or grid operations; experience implementing efficiency improvements or other business transformations through technology.

Board Skills Matrix

Board Skills Matrix

The following matrix identifies the **five most prominent skills and attributes** that each director brings to Constellation's Board and committees. While each independent director possesses numerous skills and attributes, we believe identifying the five most prominent skills and attributes provides a much more meaningful presentation of the key contributions and value of each director. Based on his role as President and Chief Executive Officer, we believe Mr. Dominguez possesses all the skills listed below.

	de Balmann	Brlas	Dominguez	Halverson	Harrington	Holzrichter	Jamil	Khandpur	Lawless	Richardson	Rimmer
Accounting and Finance		~	V	V	~				~		V
Business Development and Transformation			~	~					~		~
Corporate Governance	~	~	~		~		~		~		
Environment and Sustainability	~		~				~			~	
Executive	~	~	~	~	~	~		~	~		~
Industry and Infrastructure			~		~		~	~			
Regulatory and Policy			~							~	
Risk Management	~	V	V	V		V	~	V		~	~
Safety and Cybersecurity			~	V		V	~			~	
Talent Management	~	~	~			V		~	~		
Technology and Innovation			V		V	V		V		V	~

Board Diversity

Board Diversity

The matrix below summarizes certain self-identified gender identity and demographic diversity attributes of our Board as required by Nasdaq. Each of the categories and the information listed in the table below is as set forth in Nasdaq Listing Rule 5605(f) and is being presented in compliance with Nasdaq's disclosure format. Each director was asked to self-identify their race/ethnicity, gender identity, disability, military experience, and/or LGBTQ+ identity.

In June 2023, Mr. Jamil was appointed to the Board which caused its gender diversity percentage to decrease from 30% to 27%. The Board remains confident in its current composition, but will continue to actively search for additional candidates that will contribute desirable and valuable skills to the Board and its deliberations. The Board will consider its gender composition along with several other factors while conducting candidate searches to ensure it continues to maintain a heterogeneous representation of different skills, perspectives and backgrounds.

Board Diversity Matrix as of March 1, 2024

Total number of Directors	Female	Male	Non- Binary	Did Not Disclose Gender
Gender Identity	3	8	_	_
Demographic Background				
African American or Black	1	_	_	_
Alaskan Native or Native American	_	_	_	_
Asian (other than South Asian)	_	_	_	_
South Asian	_	1	_	_
Hispanic or Latinx	_	1	_	_
Native Hawaiian or Other Pacific Islander	_	_	_	_
White	1	6	_	_
Two or More Races/Ethnicities	1	_	_	_
Directors identifying as LGBTQ+	_	_	_	_
Directors who did not disclose demographic background	_	_	_	_
Directors who are military veterans: 2				
Directors who identify as Middle Eastern: 2				

We believe that the composition of our Board complies with the standards for diverse board composition under Nasdaq Listing Rule 5605(f). Under the Nasdaq board diversity rule, we are required to have, or explain why we do not have, at least two members of our Board who are diverse, including at least one diverse director who self-identifies as female and at least one director who self-identifies as an under-represented minority or LGBTQ+. Nasdaq defines "diverse" to mean female, under-represented minority, or LGBTQ+, and defines "under-represented minority" to mean an individual who self-identifies as one or more of the following: Black or African American, Hispanic or Latinx, Asian, Native American or Alaska Native, Native Hawaiian or Pacific Islander, or two or more races or ethnicities.

For purposes other than the compliance with the Nasdaq listing rule, Constellation considers an individual who self-identifies as one or more of the following to be racially or ethnically diverse: Black or African American, Hispanic or Latinx, Asian (including South Asian), Native American or Alaska Native, Native Hawaiian or Pacific Islander, or Middle Eastern or North African.

Board Leadership Structure

Constellation's bylaws permit the members of the Board to determine the leadership structure of the Board, including whether the roles of Board Chair and Chief Executive Officer should be performed by the same individual or whether the roles should be performed by separate individuals. As a matter of policy, the Board believes that separation of these functions is not required, and whether to combine the roles or not is a matter for the Board's sole discretion, taking into consideration the current and anticipated circumstances of the company, the skills and experiences of the individual or individuals in question, and the leadership composition of the Board. The Board believes that it is important to retain the flexibility to make this determination at any given point in time based on what it believes will provide the best leadership structure, considering the needs of the company at that time. Currently, the roles of the Chief Executive Officer and Board Chair are separated. The Board believes that this leadership structure ensures independent oversight and promotes the Board's ability to effectively represent the best interests of all shareholders.

The Board is committed to continued independent oversight at all times, and our Corporate Governance Principles provide that the independent members of the Board shall select and elect a Lead Independent Director in the event the Board Chair and Chief Executive Officer roles are held by the same individual, or the person holding the role of Board Chair is not independent under the company's independence standards for directors. At any time during which the position of Lead Independent Director may be required, but is vacant due to timing considerations, the Chair of the Corporate Governance Committee will serve as the Lead Independent Director.

The duties of the Lead Independent Director include:

- · Assist the Board Chair in his or her duties as requested.
- · Assume the duties of the Board Chair when the Board Chair is not available to perform his or her duties.
- · Call special Board meetings as appropriate.
- · Lead, in conjunction with the Corporate Governance and Compensation committees, the annual process for evaluating the performance and compensation of the CEO and communicate to the CEO the results of the evaluation.
- If the Board Chair is employed by the company, lead, in conjunction with the Corporate Governance and Compensation committees, the annual process for evaluating the performance and compensation of the Board Chair and communicate to the Board Chair the results of the evaluation.
- · Lead, in conjunction with the Corporate Governance Committee, the process for annual review and evaluation of Board and committee performance.
- Preside at executive sessions of the independent directors.
- · Review Board meeting schedules, agendas, and materials and provide input to committee chairs on committee schedules, agendas, and materials.
- Serve as principal liaison between the independent directors and management and between independent directors and the Board Chair, when needed.

Board Responsibilities

Constellation's operations are managed by executive officers under the direction of the Board of Directors. The Board considers the interests of all its constituencies, including: shareholders, customers, employees, and the communities we serve. The Board is committed to ensuring that Constellation conducts business in accordance with the highest standards of ethics, integrity, and transparency.

The Board's responsibilities include, but are not limited to, the oversight of:

- the management of the company's business and the assessment of the company's business risks;
- · the processes for maintaining our integrity regarding our financial statements and other public disclosures, and compliance with laws and ethical principles; and
- talent management and succession planning for the CEO and other executives.

The Board also reviews and approves major financial objectives and strategic and operating plans.

39

Board Committees

The Board discharges its responsibilities through regularly scheduled meetings as well as through telephonic meetings, actions by written consent and other communications with management, as appropriate. The non-employee directors hold regularly scheduled executive sessions without management. The directors spend considerable time preparing for Board and committee meetings. Directors are expected to attend all meetings of the Board and the committees upon which they serve, and all Annual Meetings of Shareholders. During the fiscal year ended December 31, 2023, the Board held five meetings and each of the directors attended more than 75% of the meetings of the Board and the committees on which he or she served. Attendance at Board and committee meetings during 2023 was 100%.

Board Committees

Constellation has four standing Board committees: Audit & Risk, Compensation, Corporate Governance, and Nuclear Oversight. Each committee is comprised exclusively of independent directors.

Each committee is governed by a charter stating its responsibilities. The charters are available on the company's website at www.Constellationenergy.com on the Board committees page and in print to any shareholder who requests a copy from Constellation's Corporate Secretary. The committee charters are regularly reviewed and updated to incorporate best practices and prevailing governance trends.

Each committee charter gives the committee authority and discretion to retain and terminate the services of one or more outside advisors and consultants to assist it in performing its duties. Each committee has the sole authority to approve such advisors' and consultants' fees and other retention terms, and the company funds the cost of committee advisors and consultants.

The charters of the Audit & Risk, Compensation, Corporate Governance and Nuclear Oversight committees require that each committee perform an annual self-evaluation, review its charter each year and meet at least four times each year.

Committee Membership as of March 1, 2024

Director	Audit and Risk	Compensation	Corporate Governance	Nuclear Oversight
de Balmann		B	V	
Brlas	8		V	
Dominguez ⁽¹⁾	_	_	_	_
Halverson		~	V	
Harrington	✓		8	✓
Holzrichter	V	✓		
Jamil		✓		✓
Khandpur		✓	✓	
Lawless			~	
Richardson	V		V	8
Rimmer	V			✓



⁽¹⁾ Mr. Dominguez, our President and CEO, is not a member of these committees, however, he attends all committee meetings and provides input and insight, as appropriate.

Committee Membership Appointments

The Board regularly reviews committee composition to ensure that the skills represented on each committee are appropriate in light of the company's stage of development and emerging governance trends. The Board believes that it is important to have each chair of the Board's committees sit on the Corporate Governance Committee to most efficiently exercise oversight of, and share thoughts and insights regarding, the company's governance structure, policies and practices. Therefore, in February 2024, the Corporate Governance Committee recommended and the Board approved the appointment of Ms. Brlas (Chair of the Audit & Risk Committee) and Admiral Richardson (Chair of the Nuclear Oversight Committee) to the Corporate Governance Committee.

Audit & Risk Committee

The Audit & Risk Committee's duties and responsibilities include:

- reviewing and discussing with management and the company's independent registered public accounting firm matters
 related to the annual audited financial statements, quarterly financial statements, earnings press releases and the accounting
 principles and policies applied;
- considering and reviewing with management and the independent registered public accounting firm matters related to the company's internal controls over financial reporting;
- · reviewing the responsibilities, staffing and performance of the company's internal audit function;
- reviewing issues that arise with respect to the company's compliance with legal or regulatory requirements and corporate
 policies dealing with business conduct;
- appointing, compensating, retaining, and overseeing the company's independent registered public accounting firm, while
 possessing the sole authority to approve all audit engagement fees and terms as well as all non-audit engagements with such
 firm; and
- reviewing the policies and processes established by management to identify, assess, monitor, manage and control the company's material strategic, financial, operational, regulatory, reputational and other risks and risk exposures.

During the fiscal year ended December 31, 2023, the Audit & Risk Committee held five meetings.

The charter also requires the Audit & Risk Committee membership to be comprised of three or more directors that satisfy the independence requirements for membership on the Audit & Risk Committee.

Our Board has determined that each of the Audit & Risk Committee's members satisfy the applicable independence and other requirements of Nasdaq and the SEC for audit committees and that Ms. Brlas, Ms. Rimmer and Mr. Harrington each qualify as an "audit committee financial expert" as defined under applicable SEC rules.

Compensation Committee

The Compensation Committee's duties and responsibilities include:

- assisting the Board in the establishment of performance criteria, evaluation, and compensation setting for the Chief Executive Officer:
- electing and approving the compensation of "executive officers" as defined under Rule 3b-7 of the Securities Exchange Act of 1934;
- · overseeing leadership development and succession planning policies and criteria for executive officer level positions;
- overseeing the plans and programs under which short and long-term incentives are awarded to executive officers and approving performance goals and awards under these plans;
- reviewing and approving employment agreements, severance, and change in control or similar plans or agreements, and payments to be made thereunder to any executive officer;
- reviewing and discussing with management human capital management matters; including as it pertains to diversity, equity and inclusion;
- reviewing and discussing with management the Compensation Discussion and Analysis ("CD&A") for inclusion in the company's proxy statement and determine whether to recommend to the Board the inclusion of the CD&A in the proxy statement; and
- · causing the Compensation Committee Report to be prepared for inclusion in the annual proxy statement.



Board Committees

During the fiscal year ended December 31, 2023, the Compensation Committee held four meetings. The charter also requires the Compensation Committee to be composed of three or more independent non-employee directors.

The Compensation Committee has retained Meridian Compensation Partners, LLC (Meridian) as its consultant to assist it in evaluating executive compensation. Meridian reports directly to the Compensation Committee and the committee retains sole authority to hire the consultant, approve its compensation, determine the nature and scope of its services, evaluate its performance, and terminate its engagement. A representative of Meridian attended all meetings of the Compensation Committee in 2023.

Meridian provides various executive compensation services to the Compensation Committee, which generally include advising the Compensation Committee on the principal aspects of our executive compensation program, changing industry practices and providing market information and analysis regarding the competitiveness of our program design.

During 2023, Meridian performed several services, including the following:

- provided presentations on executive compensation trends, best practices and recent developments;
- prepared competitive assessments by position for each element of compensation and for compensation in the aggregate;
- reviewed drafts and commented on the CD&A and related compensation tables for the proxy statement;
- · reviewed the peer group used for compensation purposes and recommended changes, if appropriate; and
- · attended executive sessions of the Compensation Committee.

Meridian provided no services to management during 2023. The Compensation Committee has assessed the independence of Meridian pursuant to Nasdaq listing standards and SEC rules and concluded that no conflict of interest exists that would prevent Meridian from serving as an independent consultant to the Compensation Committee.

Corporate Governance Committee

The Corporate Governance Committee's duties and responsibilities include:

- reviewing the company's strategies and efforts to protect and improve the quality of the environment, including, but not limited to the company's climate change and sustainability policies and programs;
- identifying and evaluating nominees for director and selecting, or recommending that the Board select, the director nominees for the next Annual Meeting;
- · annually evaluating and recommending to the Board the appropriate size and composition of the Board;
- · periodically reviewing and making recommendations to the Board on the compensation of non-employee directors;
- taking a leadership role in shaping the corporate governance practices of the company;
- periodically reviewing and making recommendations to the Board regarding revisions to the company's Corporate Governance Principles;
- reviewing and approving any transaction between the company and any related person in accordance with the company's Related Person Transactions Policy; and
- reviewing succession planning and making recommendations to the Board for the positions of Board Chair, Chief Executive
 Officer, and President.

The charter also requires the Corporate Governance Committee to be composed of three or more independent non-employee directors. During the fiscal year ended December 31, 2023, the Corporate Governance Committee held four meetings.

Nuclear Oversight Committee

The Nuclear Oversight Committee's duties and responsibilities include oversight of management's administration of:

- the safety and reliability of the company's nuclear facilities, with a principal focus on nuclear safety;
- · compliance with laws, regulations, and standards related to nuclear generation safety and operations;
- compliance with environmental and safety laws, regulations, and standards applicable to ownership and operation of nuclear power facilities;
- the establishment of, and compliance with, policies and procedures to manage and mitigate risks including cybersecurity risks, associated with the security and integrity of the company's nuclear operations and assets; and
- the operation of the company's nuclear facilities and the overall organizational effectiveness of nuclear operations.



Director Independence

During the fiscal year ended December 31, 2023, the Nuclear Oversight Committee held four meetings. Each meeting of the Nuclear Oversight Committee is held at one of our nuclear facility sites.

Director Independence

The Board has incorporated the Nasdaq and SEC independence standards into the company's independence standards contained in our Corporate Governance Principles. The Board has affirmatively determined that none of the non-employee directors who served on the Board in 2023, nor any of the nominees for election, has a material relationship with the company. The Board also has affirmatively determined that each non-employee director is independent according to the independence standards in the Corporate Governance Principles.

The Board also determined that all members of the Audit & Risk Committee are independent within the definitions of independence of both Nasdaq listing standards and the SEC standards for audit committee members. The Board affirmatively determined that each member of the Audit & Risk Committee: (i) did not accept directly or indirectly any consulting, advisory, or other compensatory fee from the company or any of its subsidiaries; (ii) was not an affiliated person of the company or any of its subsidiaries; and therefore (iii) satisfied the Nasdaq independence standards for audit committee members.

The Board has also determined that all members of the Compensation Committee are independent within the definitions of independence of both Nasdaq listing standards and the SEC standards for compensation committee members. The Board affirmatively determined that each member of the Compensation Committee: (i) has no material relationship to the company which would impair such director's ability to be independent from management in connection with the duties of a compensation committee member; (ii) was not an affiliated person of the company or any of its subsidiaries; and therefore (iii) satisfied the Nasdaq independence standards for compensation committee members.

Corporate Governance Principles

Our standards of corporate governance are outlined in our Corporate Governance Principles, which in conjunction with our articles of incorporation, bylaws, Board committee charters and related policies and practices, form the framework for the effective governance of the company. The Corporate Governance Principles address matters including the Board's responsibilities and role, Board structure, director selection, self-evaluations and additional matters such as succession planning and executive stock ownership requirements. The Corporate Governance Principles are reviewed periodically to incorporate evolving governance trends and to remain aligned with the needs of the company and its stakeholders.

The full text of the Corporate Governance Principles, bylaws, the charters for each of the Board committees, and the Code of Business Conduct are available on our website, www.constellationenergy.com. These materials are also available in print to any person, without charge, upon written request to:

Corporate Secretary
Constellation Energy Corporation
1310 Point Street
Baltimore, MD 21231-3380

Communicating with the Board

Shareholders and other interested persons can communicate with any director or the independent directors as a group by writing to them at Constellation Energy Corporation, Attn: Office of the Corporate Secretary, 1310 Point Street Baltimore, Maryland 21231-3380. The Corporate Secretary will review communications initially and transmit a summary of substantial or material issues to directors, excluding transmittal of any communications that are commercial advertisements, other forms of solicitation, or general shareholder or customer service matters.

Related Person Transactions

Constellation has adopted a written policy on the review, approval or ratification of transactions with related persons, which is overseen by the Corporate Governance Committee and is available on our website. The policy provides that the Corporate Governance Committee will review any proposed, existing, or completed transactions in which the amount involved exceeds \$120,000 and in which any related person had, has, or will have a direct or indirect material interest. In general, related persons are directors and executive officers and their immediate family members, as well as shareholders beneficially owning 5% or more of Constellation's outstanding stock as defined in SEC rules. Related person transactions that are in, or not inconsistent with, the best interests of Constellation are approved by the Corporate Governance Committee and reported to the Board. Related person transactions are disclosed in accordance with applicable SEC and other regulatory requirements. There were no related person transactions identified in 2023.



Board Role in Risk Oversight

The Board has broad responsibility to provide oversight of significant risks primarily through direct engagement with management and through delegation of ongoing risk oversight responsibilities to committees of the Board. Any risk oversight area not allocated to a committee remains with the Board. Each Board committee reports regularly to the Board on discussions of enterprise risks for which it is responsible. Reports provided by senior leadership, as well as third-party experts, support oversight of the key risks delegated to each committee and the full Board. The Chief Risk Officer reports to the Board at least twice a year (and to the Audit & Risk Committee at least four times a year) on the magnitude, probability and impact of certain risks and ways that the company is mitigating those risks.

Board of Directors

Oversight of enterprise risk and risk management strategies, policies, procedures, and mitigation efforts including, but not limited to, those related to:

- Cybersecurity
- · Nuclear facility operations, strategy, and safety
- · Capital allocation related to environmental and climate risks
- Other risks identified on our enterprise risk management heat map

Board Receives Direct Reports



The following officers provide reports to the Board on a regular basis regarding legal, financial, cybersecurity, safety and other risks.



- Chief Financial Officer
- Chief Generation Officer
- · Chief Legal Officer
- · Chief Administrative Officer
- · Chief Risk Officer
- Other Senior Executives

COMMITTEES

Committees also directly review, evaluate and/or oversee the following matters and provide reports to the full Board.



Audit & Risk

- · Internal audit risk assessment and risks associated with financial reporting
- · Tax strategy and assessment of tax risks
- · Conflicts of interest, ethics, and compliance issues
- Compliance with policies governing interactions with public officials
- · Cybersecurity risks



Compensation

- Risks related to compensation policies and practices
- · Leadership development and succession planning (other than for CEO)
- Matters related to human capital and talent development



Corporate Governance

- Succession planning for CEO
- · Risks related to governance and shareholder activism
- · Sustainability and climate change strategies and efforts to protect and improve the environment
- Political contributions
- · Succession planning for Board of Directors
- · Board, committee, and director performance evaluation process



Nuclear Oversight

- · Risks related to the security and integrity of nuclear operations and assets, and cybersecurity
- Risks related to nuclear operations, including natural hazards, equipment reliability and weather events
- Environmental, health and safety issues related to nuclear facilities and operations









Committees Receive Direct Reports

The committees receive regular reports from the following:

Audit & Risk

- · CFO and Controller
- · Audit Services and Tax
- Independent Auditor · Chief Legal Officer
- · Compliance & Audit
- · Chief Risk Officer
- Chief Information Officer
- · Chief Information Security Officer

Compensation

- · Chief HR Officer
- Executive Compensation
- · Office of Corporate Governance
- Independent Compensation Consultant

Corporate Governance

- Office of Corporate Governance
- · Chief Sustainability Officer
- Environmental Strategy
- · Chief Legal Officer • Chief HR Officer
- Independent Compensation Consultant
- Independent Leadership and Development Consultant

Nuclear Oversight

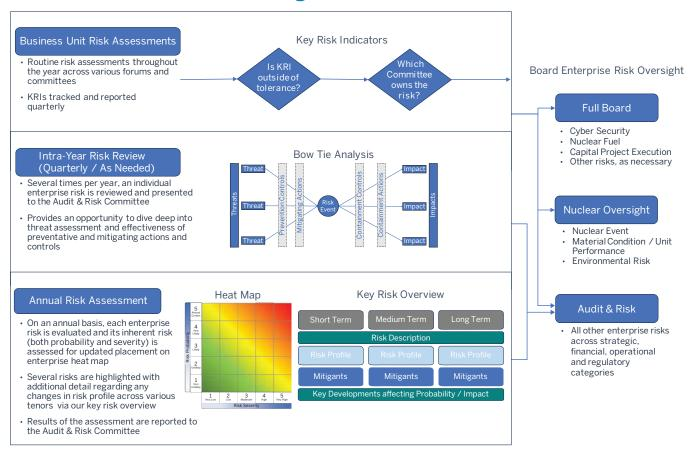
- Chief Nuclear Officer
- · Site Vice Presidents and Plant Managers
- Nuclear Fuels Team
- · Nuclear HR Vice President
- · Institute of Nuclear Power Operations
- · Nuclear Safety Review Board

Enterprise Risk Management

Our Board maintains oversight of the company's enterprise risk program, including with respect to commodity markets, market design, enterprise security (physical and cyber), operating risks and financial performance. Managing business risks of all types, from strategic, operational, financial, and regulatory risks to global risks like climate change, is central to Constellation's business. Our Chief Risk Officer leads the enterprise risk management ("ERM") team which is responsible for coordinating Constellation's risk management program. The program incorporates the Three Lines of Defense Model of governance developed by the Institute of Internal Auditors, and is designed to anticipate strategic and emerging risks, integrate risk into business planning, minimize unexpected performance variances, and support growth initiatives within Constellation's risk appetite.

The ERM team works collaboratively with business teams to help them identify and assess risks, and to better understand how to manage risks and establish tolerances that allow for growth while staying within our risk appetite. It also provides an enterprise-wide view of risks and risk management practices. Regular risk assessments deepen our understanding of risks, enable effective action to mitigate risks and strengthen our risk culture. We align our key risk indicators with our risk appetite and industry-leading practices. Successful risk management requires participation from internal teams across our businesses and the ERM team which is tasked with identifying and evaluating the most significant risks of the business and the actions needed to manage and mitigate those risks. We assess and mitigate our environmental risk as part of both the risk program and the ISO 14001:2015 Environmental Management System.

Board Oversight of Risk Assessments



The diagram above summarizes the process by which risks are assessed and discussed with the Board and/or the relevant Board committees. As described in the diagram, business units conduct risk assessments routinely throughout the year and key risk factors outside of tolerance are reported quarterly to the Board or committee owning the risk. Individual enterprise risks are presented to the Audit & Risk Committee as needed, but no less than once a year. Annually, each enterprise risk is evaluated and its inherent risk (both probability and severity) is assessed for updated placement on the enterprise risk heat map. We maintain a "bow-tie" analysis, centered on potential risk events, which is reviewed on a quarterly basis. As part of the analysis, prevention controls and mitigations regarding an underlying threat are evaluated and the related containment controls and actions, and potential risk impacts are reviewed. The results of this analysis, for individually selected risks, are reported to the Audit & Risk Committee at least quarterly.

Board Role in Risk Oversight

Cybersecurity Risk

We have implemented processes for assessing, identifying and managing material risks from cybersecurity threats to the company, including governance at the Board level and executive management accountability for the execution of our cyber risk management strategy and the controls designed to protect our operations. In order to effectively oversee cybersecurity risk management practices, our Board has delegated direct oversight of cybersecurity risks to its Nuclear Oversight and Audit & Risk committees. The Nuclear Oversight Committee is tasked with overseeing compliance with policies and procedures to manage and mitigate cybersecurity risks associated with our nuclear assets. The Audit & Risk Committee oversees policies and processes established by management to identify, assess, monitor, manage and control the company's material strategic, financial, operational, regulatory, business unit, reputational and other risks, including technology and cyber risks.

Our SVP, Chief Information Officer and VP, Chief Information Security Officer, in conjunction with the Legal department, provide regular reports to the Board and committees regarding our operational and information technology programs and systems and risks, along with key risk indicators to track performance of the cybersecurity program. For example, the Chief Information Officer and the Chief Information Security Officer provide quarterly reports to the Board regarding the effectiveness of particular aspects of the cybersecurity program.

Emergent cybersecurity incidents or events are reported to the full Board between scheduled meetings on an ad hoc basis following the exercise of our incident response and crisis management protocols which were revised and enhanced in 2023, in part, to enable the company to comply with recently adopted SEC cybersecurity disclosure requirements. As a critical infrastructure owner/ operator, the cybersecurity of our critical assets is regularly inspected by regulatory agencies, including the U.S. Nuclear Regulatory Commission and the North American Electric Reliability Corporation. Also, the risk and maturity of our enterprise cyber security program, including our alignment with the National Institute of Standards and Technology (NIST) Cyber Security Framework, is periodically assessed by independent third parties. Our external auditor, as part of the company's annual SOX controls audit, also reviews the effectiveness of the enterprise cyber program.

We provide company-wide training under our cybersecurity program. As part of the training, all personnel, including employees and contractors, with electronic access to the company's network are required to complete security awareness training within 30 days of hire and on annual basis thereafter. The training familiarizes personnel with cybersecurity risks, how to identify and report threats (including phishing attacks), and reinforces behavioral expectations as outlined by company policy. Additional training is required for individuals with elevated access or performing specialized roles.

Director Retirement Policy

Each non-employee director must tender their resignation from the Board at or before the next Annual Meeting of Shareholders following the director's 80th birthday. The Board has full discretion to decline a tendered resignation if it determines, based on the recommendation of the Corporate Governance Committee, that it is in the best interests of the company and its shareholders to extend the director's continued service for an additional period of time. The Board has not established term limits for director service, but relies instead on the mandatory retirement age and annual Board self-evaluations to assure a regular process of Board refreshment. The Board believes term limits could deprive the Board of the valuable contributions of experienced directors who have extensive knowledge of the company and its operations.

Board and Committee Self-Evaluations

Our Board seeks to operate with the highest degree of effectiveness, supporting a dynamic boardroom culture of independent thought and has initiated a strong self-evaluation process for the Board and its committees.

Annual Board Self-Evaluations

The Board conducts an annual self-assessment of its performance and effectiveness. The process is coordinated by the Board Chair and the chair of the Corporate Governance Committee and incorporates recommendations from other Board members. The Corporate Governance Committee oversees and approves the format and framework to be used for Board and committee self-evaluations. The annual self-evaluations follow the process outlined below.



1	Evaluation Questionnaires	Board members complete written questionnaires focusing on the performance of the full Board, including, but not limited to:			
		 Overall Board performance and areas of focus including strategic and business issues, challenges, and opportunities Board culture and composition Board culture and composition Management engagement with the Board and Committees CEO, senior management, and director succession planning 			
2	Individual Interviews	The Board Chair and the chair of the Corporate Governance Committee conduct one-on-one interviews with each Board member to discuss the topics provided in the questionnaires, among other topics that might arise. Interviews also seek practical feedback regarding actions the Board should adopt, modify or cease.			
3	Discussion of Results	A summary of the Board questionnaire results is provided to the Corporate Governance Committee and Board for review and discussion. Also, following completion of the interviews, the Board Chair and the chair of the Corporate Governance Committee work together to prepare and provide to the Board a summary of interview feedback.			
4	Implement Change Based on Feedback	The Board develops plans to take actions based on the results, as appropriate.			

2023 Outcome:

The Board's current structure, composition, and effectiveness were deemed to be very strong and that Board interactions are consistently collaborative.

Annual Committee Self-Evaluations

All of the Board's standing committees conduct annual self-assessments of their performance and take into consideration the following:

1	Evaluation Questionnaires	Committee members complete written questionnaires focusing on the performance of each committee including, but not limited to:
		 Whether committee members possess the right skills and experiences or whether additional education or training is required
		The sufficiency of committee charters
		Whether there are sufficient meetings covering the right topics
		Whether meeting materials and presenters are effective, among other matters
2	Discussion of Results	A summary of all committee assessment results is provided to the respective committees, the Corporate Governance Committee, and Board for review and discussion.
3	Implement Change Based on Feedback	The Board and each of its committees develop plans to take actions based on the results, as appropriate.

2023 Outcome:

The committees of the Board determined that they each were functioning effectively and efficiently, and in a manner to properly perform the duties and responsibilities required of each committee.

New Director Orientation

New Director Orientation

Comprehensive director orientation is overseen by the Corporate Governance Committee and administered by the Corporate Secretary. The orientation program is tailored to the needs of each new director depending on his or her level of experience serving on other boards and knowledge of the company or energy industry. Materials provided to new directors include information on the company's vision and strategic direction, financial matters, corporate governance practices, Code of Business Conduct, risk management framework, and other key policies and practices. The onboarding process includes a series of one-on-one meetings with members of senior management and their staff for deep-dive briefings on business units. New directors are also invited to tour various company facilities, depending on their orientation needs and preferences.

Continuing Director Education and Site Visits

Constellation provides continuing education opportunities for incumbent directors on subjects that aid in their development and assist in the effective discharge of their duties, including, compliance and corporate governance developments, business-specific learning opportunities, and briefing sessions on topics that present special risks and opportunities to the company. The Corporate Governance Committee may recommend committee member rotation if it determines that rotation would enhance a director's education.

Continuing director education is provided during portions of Board and committee meetings and is focused on topics necessary to enable the Board to effectively consider issues before them at that time (such as new regulatory or accounting standards). Education may take the form of presentations from senior leadership or other subject matter experts within the company, presentations from external advisors, or "white papers" which are deep dives into timely subjects or topics.

Directors are also invited from time to time to tour facilities. During these visits, directors are able to interact directly with employees staffing key functions. Additionally, directors may attend educational seminars and programs sponsored by external organizations. The company covers the costs related to the attendance of any such external programs and seminars.

Ethics and Compliance

Constellation is committed to maintaining a robust, comprehensive ethics and compliance program and recognizes that an effective program must constantly evolve in the face of changing risks. Constellation's Ethics and Compliance office provides governance and oversight of the company's compliance program and is the primary resource for ethics advice and interpretation of the Code of Business Conduct and Supplier Code of Conduct. Our Ethics and Compliance office conducts various risk assessments to help identify compliance risks and assess controls for those risks. It works with business teams on the appropriate design, implementation, and testing of controls for various compliance obligations. Also, our Chief Ethics and Compliance Officer has a direct reporting relationship to the Audit & Risk Committee.

We maintain a detailed Code of Business Conduct, applicable to all employees, officers, and directors across the enterprise and a Supplier Code of Conduct, which is based on the Code of Business Conduct principles and applies to all Constellation supply managed suppliers, including contractors, consultants, and vendors. The Code of Business Conduct sets out our core values — which include acting with integrity — and addresses a wide range of topics, including conflicts of interest, workplace conduct, safety, protecting confidential information and other company assets, and bribery and corruption. The Code of Business Conduct highlights the importance of speaking up and that retaliation for raising in good faith questions or concerns about potential violations of the Code of Business Conduct or compliance with applicable laws and regulations is not tolerated.

Generally, all employees and certain contract workers must participate in annual Code of Business Conduct training. Additionally, non-represented employees are required to complete an annual certification disclosing potential conflicts of interest and affirming their understanding of the Code of Business Conduct. Completion of the training and certifications is tracked.

We maintain a 24-hour ethics helpline that allows employees, contract workers, suppliers, and the public to report ethics concerns and potential legal or regulatory violations and to pose questions. The helpline has both a phone and web portal option and reporters have the option to remain anonymous. The Ethics and Compliance office oversees the intake, investigation, and resolution of reports of potential compliance violations and violations of the Code of Business Conduct and Supplier Code of Conduct.

We also maintain involvement in four company-wide policies that relate to oversight of employee and company interactions with public officials. The policies include various controls and guidance, and employees in various positions are trained on the requirements of the policies. Among other things, the policies require tracking and review of certain requests, referrals, and recommendations from public officials and regular reporting to the Audit & Risk Committee of such requests, referrals and recommendations.

Shareholders may report an ethics concern with the Constellation Ethics Help Line by calling (1-844-927-2282). You may also report an ethics concern via email to EthicsOffice@Constellation.com.



Director Compensation

Constellation's director compensation program is designed to enable ongoing attraction and retention of highly qualified directors and to address the time, effort, expertise and accountability required of active board membership.

The Corporate Governance Committee is responsible for reviewing and making recommendations to the Board regarding its non-employee director compensation program. The committee is authorized to engage outside advisors and consultants in connection with its review and analysis of director compensation. The committee takes various factors into consideration, including responsibilities of directors generally, Board and committee leadership roles such as the Board Chair and Committee Chairs, as well as the form and amount of compensation paid to directors at companies.

The non-employee director compensation program is comprised of cash and equity components. The Board targets total compensation to be at the median level of compensation paid to directors at the peer group of companies used to determine executive compensation.

Cash Fees

Each non-employee director receives an annual cash retainer for his or her service on the Board, as well as additional cash retainers if he or she serves as the Board Chair or as the chair of a committee. Directors serving in multiple leadership roles will receive incremental compensation for each role. The following table lists the cash retainer amounts in effect during fiscal year 2023.

Role	Annual Cash Retainer \$
Non-Employee Director	\$125,000
Board Chair	200,000
Committee Chairs:	
Audit and Risk Committee	25,000
Compensation Committee	20,000
Corporate Governance Committee	20,000
Nuclear Oversight Committee ⁽¹⁾	20,000

⁽¹⁾ All members of the Nuclear Oversight Committee, including the chair, receive a \$20,000 retainer.

Directors do not receive additional compensation for attending regularly scheduled board or committee meetings. All board fees are paid quarterly in arrears. New directors joining the Board receive a prorated fee for the quarter based on the date of their election.

Under the Director Deferred Compensation Plan, directors may elect to defer any portion of cash compensation into a non-qualified multi-fund deferred compensation plan. Under the plan, each director has an unfunded account where the dollar balance can be invested in one or more of several mutual funds. Fund balances are settled in cash and may be distributed in a lump sum or in annual installment payments upon a director reaching age 65, age 72, or upon departure from the board.

Additionally, directors who serve as members of any special committee receive fees of \$5,000 per quarter for as long as the committee continues to meet or is necessary.

Equity Compensation

Equity Compensation

A significant portion of director compensation is provided in the form of equity to align the interests of directors with the interests of shareholders. Deferred stock units (DSUs) are credited to a notional account maintained on the books of the company at the end of each calendar quarter based upon the closing price of Constellation common stock on the day the quarterly dividend is paid. DSUs earn dividend equivalents which are reinvested in the deferred stock accounts as additional stock units. The account balance of DSUs will be settled in shares of Constellation common stock and will be distributed in a lump sum or in annual installments based on each director's election. Directors may opt to receive their DSUs upon reaching age 65, age 72, or upon their departure from the Board.

The table below sets forth the amount of DSUs held by each non-employee director as of December 31, 2023. The balances reported include additional DSUs accumulated as dividend equivalents.

Name	Total Deferred Stock Units (#)
de Balmann ⁽¹⁾	98,042
Brias	17,347
Halverson	3,749
Harrington	3,749
Holzrichter	3,749
Jamil	837
Khandpur	3,749
Lawless ⁽¹⁾	103,503
Richardson	13,747
Rimmer	1,992
Total All Directors	250,464

⁽¹⁾ For Messrs. de Balmann and Lawless, the balance also includes DSUs granted under the legacy Constellation Energy Group, Inc. Deferred Compensation Plan for directors that will be settled in cash on a 1 for 1 basis.

Director Stock Ownership Requirement

Our Corporate Governance Principles include a director share ownership requirement of five times the annual cash retainer. All directors are required to meet the minimum stock ownership requirement within five years of their initial election to the Board. Deferred stock units as well as common shares beneficially owned directly, or indirectly, including shares held in trust, are counted towards meeting the stock ownership guidelines.

50

Director Compensation Changes

Director Compensation Changes

The compensation for non-employee directors as well as additional fees paid to the independent chair and committee chairs were set prior to our separation from Exelon in February 2022. Following the separation, our non-employee director compensation program was subject to the review and approval of our Board upon the recommendation of the Corporate Governance Committee. In 2023, the Corporate Governance Committee and the Board approved changes to the non-employee director compensation program. After a review of the director compensation program and the amounts payable thereunder by an outside consultant, the Board increased the equity portion of the annual retainer by \$15,000, from \$155,000, to \$170,000 annually. The decision to increase compensation was based on the recommendation of the outside consultant to align the non-employee director compensation with the prevailing level of compensation at similarly sized companies in the market and our industry.

2023 Director Compensation

The following table summarizes the compensation paid to each of our non-employee directors who served as a member of the Board and its committees in 2023.

Name	Fees Earned or Paid in Cash (\$) ⁽¹⁾	Stock Awards (\$) ⁽²⁾	All Other Compensation (\$) ⁽³⁾	Total Compensation (\$)
de Balmann	145,000	166,250	_	311,250
Brlas	150,000	166,250	_	316,250
Halverson	125,000	166,250	_	291,250
Harrington	165,000	166,250	_	331,250
Holzrichter	125,000	166,250	_	291,250
Jamil	80,069	93,874	_	173,943
Khandpur	125,000	166,250	_	291,250
Lawless	325,000	166,250	28,987	520,237
Richardson	165,000	166,250	_	331,250
Rimmer	145,000	166,250	_	311,250

⁽¹⁾ Annual Board and committee retainers including any amounts voluntarily deferred into the Director Deferred Compensation Plan.

⁽²⁾ The aggregate award value in the "Stock Awards" column for each director represents four quarterly awards representing a grant date fair value under FASB ASC Topic 718 of \$77.55, \$93.29, \$108.64 and \$121.69 for the first through fourth quarters. See Note 20 "Stock Based Compensation Plans" of the Consolidated Financial Statements contained in our 2023 Form 10-K for an explanation of the assumptions made in valuing these awards.

⁽³⁾ The amount included in this column for Mr. Lawless represents the aggregate incremental cost incurred by Constellation for his approved personal use of corporate aircraft.

Ownership of Constellation Stock

Stock Ownership of Directors and Executive Officers

The following table shows the ownership of Constellation common stock as of March 1, 2024, by each director and each named executive officer in the Summary Compensation Table, later in this proxy statement, and for all directors and executive officers as a group. The shares owned by directors and executive officers, both individually and as a group, constitute less than 1% of the total number of shares of common stock outstanding.

	Shares Owned Directly or Indirectly ⁽¹⁾	Shares Underlying Options Exercisable Within 60 Days	Total Shares Beneficially Owned
Non-Employee Directors			
de Balmann	98,882	0	98,882
Brlas	17,347	0	17,347
Halverson	3,749	0	3,749
Harrington	7,491	0	7,491
Holzrichter	3,749	0	3,749
Jamil	987	0	987
Khandpur	3,749	0	3,749
Lawless	155,681	0	155,681
Richardson	13,747	0	13,747
Rimmer	1,992	0	1,992
Named Executive Officers			
Dominguez	153,593	0	153,593
Eggers	40,999	0	40,999
Hanson	58,410	0	58,410
Barrón	36,259	0	36,259
McHugh	49,643	0	49,643
Directors & Executive Officers as a group (18 individuals)	736,395	0	736,395

⁽¹⁾ Includes any shares as to which the individual has sole or shared voting or investment power, directors' deferred stock units granted under the Constellation deferred stock unit plan along with accumulated units from automatic dividend reinvestment, officers' RSUs and deferred shares held in the Stock Deferral Plan, and directors' and officers' phantom shares held in a non-qualified deferred compensation plan which will be settled in cash on a 1 for 1 basis upon retirement or termination. Total includes shares held by all directors and NEOs as well as Constellation executive officers listed in Item 10, "Directors, Executive Officers and Corporate Governance" in Constellation's 2023 Annual Report on Form 10-K filed with the Securities and Exchange Commission on February 27, 2024.

Other Significant Owners of Constellation Stock

Other Significant Owners of Constellation Stock

The table below lists owners who are known to Constellation to hold more than 5% of its outstanding common stock. This information is based on the most recent Schedule 13G (or Schedule 13G/A) filings made with the Securities and Exchange Commission.

Name and address of beneficial owner	Shares Beneficially Owned	Percentage of class
The Vanguard Group⁽¹⁾ 100 Vanguard Blvd. Malvern, PA 19355	36,651,641	11.48%
Capital International Investors ⁽²⁾ 333 South Hope Street, 55th FI Los Angeles, CA 90071	28,491,444	8.9%
BlackRock, Inc. ⁽³⁾ 55 East 52nd Street New York, NY 10055	22,564,120	7.1%
FMR LLP ⁽⁴⁾ 245 Summer Street Boston, MA 02210	20,038,746	6.27%
T. Rowe Price Associates, Inc. ⁽⁵⁾ 100 E. Pratt Street Baltimore, MD 21231	19,391,588	6.1%
State Street Corporation ⁽⁶⁾ State Street Financial Center 1 Lincoln Street Boston, MA 02111	17,801,601	5.57%

- (1) The Vanguard Group disclosed in its Schedule 13G/A filed on February 13, 2024 that it has sole voting power over 0 shares, shared voting power over 390,523 shares, sole dispositive power over 35,348,259 shares, and shared dispositive power over 1,303,382 shares.
- (2) Capital International Investors disclosed in its Schedule 13G/A filed on February 9, 2024 that it has sole voting power over 28,240,632 shares, shared voting power over 0 shares, sole dispositive power over 28,491,444 shares, and shared dispositive power over 0 shares.
- (3) BlackRock, Inc. disclosed in its Schedule 13G/A filed on January 26, 2024 that it has sole voting power over 20,611,950 shares, shared voting power over 0 shares, sole dispositive power over 22,564,120 shares, and shared dispositive power over 0 shares.
- (4) FMR LLP or Fidelity Institutional Asset Management, disclosed in its Schedule 13G/A filed on February 9, 2024 that it has sole voting power over 18,110,036 shares, shared voting power over 0 shares, sole dispositive power over 20,038,746 shares, and shared dispositive power over 0 shares.
- (5) T. Rowe Price Associates, Inc., disclosed in its Schedule 13G filed on February 14, 2024 that it has sole voting power over 9,741,438 shares, shared voting power over 0 shares, sole dispositive power over 19,342,528 shares, and shared dispositive power over 0 shares.
- (6) State Street Corporation disclosed in its Schedule 13G/A filed on January 30, 2024 that it has sole voting power over 0 shares, shared voting power over 10,749,032 shares, sole dispositive power over 0 shares, and shared dispositive power over 17,768,428 shares.

Proposal 2:

Say-On-Pay: Advisory Vote on **Executive Compensation**

We are seeking an advisory vote to approve the 2023 compensation of our named executive officers.

This proposal, known as a say-on-pay proposal, gives our shareholders the opportunity to express their views on the compensation of the company's named executive officers. This vote is not intended to address any specific item of compensation, but rather the overall compensation of the named executive officers and the compensation philosophy, policies and practices described in this proxy statement.

The say-on-pay vote is advisory, and therefore not binding on Constellation, the Compensation Committee, or the Board of Directors. However, the Board and Compensation Committee value the opinions of the company's shareholders and will take the results of the vote into consideration when evaluating the executive compensation program and making future decisions regarding the compensation of our named executive officers.

Our Board invites you to review the "Compensation Discussion and Analysis" section and the compensation tables and other compensation related disclosures included in this proxy statement.

As discussed in the "Compensation Discussion and Analysis" section of this proxy statement, our Board believes that the company's executive compensation program, practices and policies drive performance, and align our executives' interests with those of our shareholders. Accordingly, you may vote to approve or not approve the following advisory resolution on the compensation of the named executive officers at the 2024 Annual Meeting.

Our Board recommends that you vote **FOR** the following advisory resolution:

RESOLVED, that the company's shareholders approve, on an advisory basis, the compensation of the named executive officers, as disclosed in the company's proxy statement for the 2024 Annual Meeting of Shareholders pursuant to the rules of the SEC, including the Compensation Discussion and Analysis, the 2023 Summary Compensation Table and the other related tables and disclosure.



The Board of Directors Recommends a Vote "FOR" the approval of the compensation paid to the company's named executives as disclosed in this proxy statement.

Compensation Committee Report

The Compensation Committee has reviewed and discussed with management the Compensation Discussion and Analysis section and, based on such review and discussion, the committee recommended that the Board approve the inclusion of the Compensation Discussion and Analysis in this report.

Compensation Committee











Yves C. de Balmann, Chair Bradley Halverson Julie Holzrichter Dhiaa Jamil Ashish Khandpur

The foregoing Compensation Committee Report does not constitute soliciting material and should not be deemed filed or incorporated by reference into any other filing of Constellation under the Securities Act or the Exchange Act, except to the extent that Constellation specifically incorporates the Compensation Committee Report by reference therein.

Compensation Discussion and Analysis

Executive Summary 2023 Operational Highlights and Accomplishments **56 Executive Compensation** Program Philosophy and Objectives **57** Compensation Program Structure **57** Chief Executive Officer Compensation 58 Shareholder Engagement 58 **Executive Compensation Best Practices** 60

Compensation Programs	
2023 Target Total Direct Compensation for NEOs	60
2023 Base Salaries	61
2023 Annual Incentive Plan	61
Sustainable Sharing	63
Long-Term Incentive Plan	65
Role of the Independent Compensation Consultant	68
2023 Executive Compensation Peer Groups	68

Executive Compensation Policies

Clawback Policy	69
Risk Management Assessment of Compensation Policies and Practices	70

Executive Summary

For purposes of this Compensation Discussion and Analysis and the related executive compensation tables, the individuals referred to as the "named executive officers" or "NEOs" are Constellation's President and Chief Executive Officer, Executive Vice President and Chief Financial Officer and the three most highly compensated executive officers of Constellation based on fiscal year 2023 compensation. Specifically, the individuals determined to be our NEOs based on 2023 compensation are:



Joe Dominguez
President and
Chief Executive Officer



Daniel Eggers
Executive Vice
President and Chief
Financial Officer



Bryan HansonExecutive Vice President and Chief Generation
Officer



James McHugh
Executive Vice
President and Chief
Commercial Officer



Kathleen Barrón Executive Vice President and Chief Strategy Officer

2023 Operational Highlights and Accomplishments

In 2023, we continued to build upon our prior year achievements that support long-term value creation with outstanding total shareholder return and strong financial and operational performance. For example, we accomplished the following in 2023:

Delivered on Our Commitments in 2023

Nation's Leader in Supplying Clean, Reliable Energy

Generated ~174 TWhs of carbonfree energy, avoiding ~123 million metric tons of carbon dioxide; equivalent to over 28M passenger vehicles being removed for one year

94.4% Nuclear capacity factor 98.5% power dispatch match

96.4% wind and solar energy capture



Ranked overall #1 Retail Energy Supplier in DNV's 2023 Sales Strategy Study

Premier ESG Company

Issued carbon emissions reports to customers



Published second sustainability report

\$1.25M

Launched \$1.25M workforce development program

Donated more than \$18.7M

to more than 4,400 charitable causes, including \$5.1M from employee contributions

Over 102,000 hours

of employee volunteerism

Delivering Value for Our Shareholders

Earned Adjusted EBITDA⁽¹⁾ **of \$4,025M**, above our revised guidance range

BBB+

S&P upgraded to BBB+

37.2% TSR

Strong TSR. Our TSR outperformed the S&P 500 by almost 11%

\$1B in repurchases of shares of common stock

\$366MPaid \$366M

in dividends



(1) See the reconciliation to the corresponding GAAP measures set forth in Appendix A of this proxy statement.

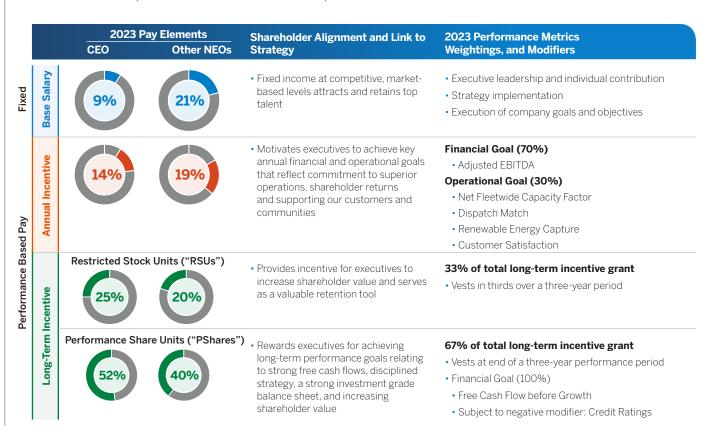
Executive Compensation Program Philosophy and Objectives

The goal of the executive compensation program is to facilitate the recruitment, retention and reward of executives who create long-term value by delivering on objectives that support strategic business objectives. Each element of total direct compensation is based on:



Compensation Program Structure

A significant portion of compensation for the CEO and other NEOs is tied to the achievement of short-term and long-term financial and operational goals. The components of compensation paid to our CEO and the other NEOs, except for base salary, are "at-risk". The table below illustrates components for the NEO's total direct compensation.



Executive Summary

Chief Executive Officer Compensation

The Compensation Committee reviews and recommends, and the Board of Directors considers and approves, the compensation of our CEO annually, based on a comprehensive evaluation of his individual performance and our company's performance relative to our peers and the market. The committee considers both quantitative and qualitative factors, such as financial results, strategic initiatives, leadership development, succession planning, stakeholder engagement, corporate responsibility, and risk management. The committee also benchmarks the CEO's compensation against independent peer group data provided by an external consultant, to ensure that the compensation is competitive, reasonable, and aligned with shareholder interests.

The Compensation Committee recommended and the Board approved the following CEO compensation:

+9.1%

2023 base salary was increased 9.1% from \$1,100,000 to \$1,200,000 150%

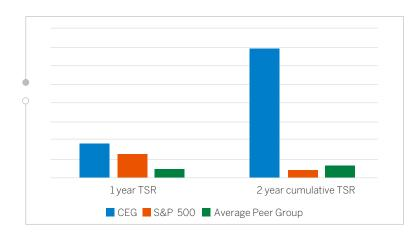
AIP target was increased from 140% to 150%



Given the effectiveness of the CEO's leadership in driving strong financial results, superior shareholder returns, strategic growth, and operational success, the committee determined that the CEO's compensation for fiscal year 2023 should be competitive with the market median of the peer group, which is reflected in the 2023 pay decisions above.

CEO Incentive Pay Strongly Aligned to Stock Performance Relative to Peer Group Average and S&P 500

One of the key objectives of our executive compensation program is to align the interests of our executives with those of our shareholders. We believe that our compensation program reflects this objective by linking a significant portion of our executives' pay to the achievement of financial and strategic goals that drive shareholder value creation. As a result, our executives' compensation varies with company performance and the market value of our common stock.



Since our separation from our former parent company, Exelon Corporation, in February 2022, we have delivered strong financial results and superior shareholder returns. Our total shareholder return (TSR) since separation was 139.8% as of December 31, 2023, compared to 8.3% for the S&P 500 Index and an average of 14.4% for our peer group. Our one-year TSR was 37.2%, compared to 26.3% for the S&P 500 Index and an average of 12.5% for our peer group. These results reflect the successful execution of our strategy and operational excellence.

Shareholder Engagement

As part of our ongoing commitment to effective corporate governance and shareholder alignment, we engage with our shareholders regularly to solicit feedback on various topics, including executive compensation. In 2023, we reached out to shareholders representing approximately 60% of our outstanding shares and held discussions with shareholders representing approximately 32% of our outstanding shares. This outreach was in addition to regular communication between our investor relations team and shareholders, including in connection with quarterly earnings calls, analyst meetings, and investor and industry conferences. We appreciate the constructive dialogue we had with our shareholders and the insights they shared with us.

Executive Summary

Response to Shareholder Feedback

The key theme that emerged from our shareholder engagement meetings, from a compensation perspective, was the desire to include a total shareholder return (TSR) component in our long-term incentive program to further align the interests of our executives with those of our shareholders. The Compensation Committee carefully considered this feedback and decided to make a design change effective with the 2024-2026 Performance Share (PShare) Program. Starting with the 2024 grant of long-term incentive awards, the long-term incentive program will consist of two components:

PShares (67%) – performance based LTI comprises the majority of total LTI;

- 67% of PShares will be based on our Free Cash Flow before Growth:
- 33% of PShares will be based on relative TSR versus a custom peer group of companies with a high degree of comparability over a three-year period; and
- Earned PShares will be subject to a negative modifier based on credit ratings.

RSUs (33%) – to further strengthen alignment with shareholders, stock ownership and retention.

The committee believes that this change is responsive to our shareholders and will enhance the balance and rigor of our long-term incentive program, while reinforcing our pay-for-performance philosophy.

95%

2023 Say on Pay Results

2023 Shareholder Engagement

Outreach to over

60%

Engaged with

32%



What We Do:

- · Align pay for performance
- Maintain significant stock ownership requirements for directors and executive officers
- Cap incentive awards and conduct an annual risk assessment of the compensation programs
- Subject change-in-control benefits to double trigger vesting
- · Retain an independent compensation consultant who advises the Compensation Committee
- Provide limited perquisites based on sound business rationale
- Subject incentive compensation awards to clawback provisions
- Review of pay equity by an independent third party
- Engage in comprehensive shareholder outreach
- Prohibit hedging, short sales, derivative transactions or pledging of company stock
- Assess our programs against peer companies and best practices
- Set appropriate levels of "stretch" in incentive targets



What We Don't Do:

- No guaranteed minimum payout of AIP or LTIP programs
- · No employment agreements
- No excise tax gross-ups for charge-in-control agreements
- The value of LTIP awards is not included in pension or severance calculations
- No option repricing or buyouts without stockholder approval

Executive Compensation Practices

Compensation Programs

The goal of the executive compensation program is to recruit, retain and reward leaders who create long-term shareholder value by achieving critical strategic objectives. The approach followed in setting NEO 2023 target compensation is described below.

2023 Target Total Direct Compensation for NEOs

Setting Target Compensation for Executive Officers

The Compensation Committee was responsible for overseeing the development and administration of the executive compensation program for executive officers (other than the CEO).

- Total direct compensation varied by NEO based on consideration of attributes such as: competencies and skills, scope of responsibilities, experience, individual and corporate performance, retention, succession planning and the organizational structure of the businesses.
- The Compensation Committee approves each executive officer's compensation.
 - The CEO assesses the performance of each NEO, other than himself, against their individual objectives and the overall performance of the company. The CEO then makes recommendations to the Compensation Committee regarding the base salary, annual incentive and long-term incentive awards for each NEO, based on his assessment and the competitive market data provided by our independent compensation consultant.
- Every year, the Compensation Committee reviews each element of the executive officers' compensation, including base salary and annual and long-term incentive target opportunities.

Setting Target Compensation for Chief Executive Officer

- The CEO's compensation was approved by the independent members of the Board, based on the recommendations of the Compensation Committee.
- The Compensation Committee developed its recommendation of CEO compensation for approval by the Board based on its review of both quantitative and qualitative factors, such as: financial results, strategic initiatives, leadership development, succession planning, stakeholder engagement, corporate responsibility, risk management, individual performance data and advice from its independent compensation consultant.
- The Compensation Committee also benchmarks the CEO's compensation against independent peer group data provided by an external consultant, to ensure that the compensation is competitive, aligns with our compensation philosophy and objectives, reflects our pay-for-performance culture, is reasonable, and aligned with shareholder interests.
- Every year, the Compensation Committee reviews each element of CEO compensation, including base salary, and annual and long-term incentive target opportunities.

The table below shows each NEO's 2023 total target direct compensation and each element of compensation.

	Cash Compensation			Long-Term Incentives			Total Target
Name	Base	AIP Target	Total Cash Compensation	RSUs 33%	PShares 67%	LTI Target	Direct Compensation
Dominguez	\$1,200,000	150%	\$3,000,000	\$3,300,000	\$6,700,000	\$10,000,000	\$13,000,000
Eggers	\$710,000	95%	\$1,384,500	\$759,000	\$1,541,000	\$2,300,000	\$3,684,500
Hanson	\$850,000	95%	\$1,657,500	\$924,000	\$1,876,000	\$2,800,000	\$4,457,500
McHugh	\$707,366	85%	\$1,308,627	\$589,050	\$1,195,950	\$1,785,000	\$3,093,627
Barrón	\$692,900	85%	\$1,281,865	\$504,900	\$1,025,100	\$1,530,000	\$2,811,865

2023 Base Salaries

2023 Base Salaries

In February 2023, the Compensation Committee determined the base salary of each NEO (other than the CEO) as part of its annual review of executive compensation. When evaluating whether and to what degree to make any adjustments, the Compensation Committee considered a number of factors, including:

- Competitive posture based on the annual market analysis of executive compensation;
- · Need to retain experienced executives;
- · Facilitation of transitional knowledge;
- · Rewarding for individual performance and leadership skills;
- · Recognizing scope of responsibility; and
- · Maintaining appropriate internal equity.

For the CEO's base salary, the Compensation Committee makes recommendations considering market data, evolving responsibilities of the position, and individual performance, which are reviewed and approved by the independent directors of the Board. Based on this input, the Compensation Committee recommended, and the Board approved, a 9.1% increase to Mr. Dominguez's base salary on February 6, 2023. The increase became effective on March 1, 2023.

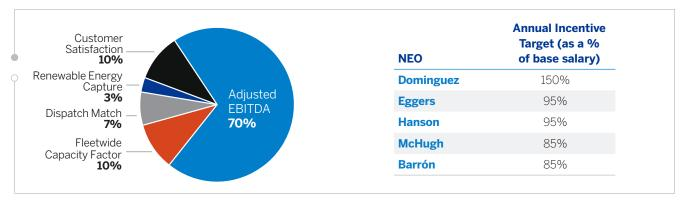
Effective March 1, 2023, the Compensation Committee approved increases in base salaries for Messrs. Eggers, Hanson, and McHugh and Ms. Barrón as detailed in the table below.

			Percentage
	2023 Salary	2022 Salary	Increase
Dominguez	\$1,200,000	\$1,100,000	9%
Eggers	\$710,000	\$666,250	7%
Hanson	\$850,000	\$750,000	13%
McHugh	\$707,366	\$680,159	4%
Barrón	\$692,900	\$666,250	4%

2023 Annual Incentive Plan

The Annual Incentive Plan (AIP) is designed to promote the achievement of critical financial and operational goals that are aligned with our business plan and drive shareholder value. For the 2023 AIP, the Compensation Committee approved financial goals related to adjusted EBITDA (weighted 70%) and operational goals based on customer satisfaction (weighted 10%), fleetwide capacity factor (weighted 10%), dispatch match (weighted 7%), and renewable energy capture (weighted 3%). The Compensation Committee most heavily weighed the financial metric to align the interests of executives with shareholders. Based on achieved performance, AIP payouts may range from 50% to 200% of an NEO's target incentive opportunity. However, if threshold performance is not achieved with respect to a specific performance metric, no payout would be earned for that metric. The Compensation Committee may exercise its discretion to adjust awards otherwise earned under the AIP; however, no such discretion was exercised in 2023.

The pie chart below summarizes the performance metrics and their respective weights. In addition, each NEO's annual incentive target opportunity expressed as a percentage of their base salary is summarized below. The Compensation Committee determined each NEO's AIP target as part of its annual review of executive compensation after considering the same factors as those considered for base salaries.



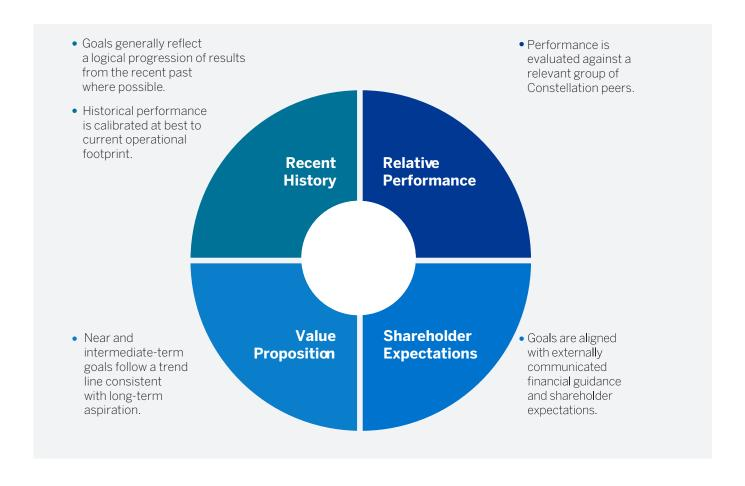
Goal Setting

The Compensation Committee set the target of each performance metric goal to be challenging but achievable to motivate officers to strive for continuous improvement. The committee considered our long-term financial plan as well as the current economic and regulatory environment when setting financial goals, and operational and strategic plan when setting non-financial goals.

Goal Setting Annual Incentive Metrics Metric Rationale and Goal Setting Considerations **Adjusted EBITDA** Tying a portion of the AIP to adjusted EBITDA aligns pay outcomes of our senior Financial Measures executives with the interests of shareholders. Adjusted EBITDA serves as a vital indicator of the company's financial health, emphasizing the importance of driving sustainable profitability. The target is calibrated with our publicly announced guidance range and considers industry comparisons to establish the threshold, target, and maximum performance levels. • For 2023, our adjusted EBITDA guidance range was \$2,900 million and \$3,300 million with the adjusted EBITDA target set at the middle of the guidance range at \$3,099 million. Fleetwide Capacity Factor, The operational metrics included in the annual incentive program reflect our **Dispatch Match, Renewable** commitment to efficiency, reliability, and customer satisfaction. **Energy Capture, and** • Capacity Factor is a crucial measure of our operational efficiency—this metric **Customer Satisfaction** underscores our dedication to maximizing the value of our investments and ensuring the seamless delivery of energy to our customers. • Dispatch Match and Renewable Energy Capture measures the accuracy of our power generation output in response to grid demand and market signals. We are fostering a Operational Measures culture of agility and responsiveness, enabling us to adapt swiftly to changing market conditions while minimizing operational costs and mitigating risks. · Customer Satisfaction reflects not only the company's focus on the reliability and quality of our energy supply, but also our responsiveness to customer needs and concerns. Operational target metrics for 2023 were set at challenging levels with "distinguished" performance set at "best-ever" levels that outperform the historical achievement of our company metrics for Fleetwide Capacity Factor and "best achieved" in the past 5 years for Dispatch Match and Renewable Energy Capture. Similarly, "distinguished" levels for customer satisfaction (measured through Net Promoter score and CSAT, each equally weighed) must exceed highest rolling 12-month score within the last five years. As part of its goal-setting process, the Compensation Committee reviews previous targets and performance to appropriately align the threshold, target, and maximum goals with expected performance.

Sustainable Sharing (Aligning Pay for Performance with Shareholder Interests)

Earned awards reflect a balanced degree of shared benefits between shareholders and executives.



Goal Setting

With respect to each performance metric, the following table details the 2023 threshold, target, and distinguished or maximum performance goals, achieved performance, unweighted percentage of target earned, and weighted percentage of target earned. Based on achieved performance, the Compensation Committee approved the 2023 AIP payout equal to 188.25% of target. The Compensation Committee did not exercise discretion to adjust this formulaic payout.

	Goal Weighting	Threshold	Target	Distinguished	Unadjusted Performance as % of Target	Weighted Performance
Adjusted EBITDA in millions (After Incentive Payout)	70%	Actual Resul			200.00%	140.00%
(Alter meentive rayout)		\$2,789	\$3,099 ts: 94.448%	\$3,409		
Fleetwide Capacity Factor (Nuclear)	10.0%	92.108%	94.108%	95.847%	119.55%	11.96%
Dispatch Match (Power)	7.0%	Actual Resul	ts: 98.5% 95.8%	99.0%	184.38%	12.91%
Renewable Energy Capture (Power)	3.0%	Actual Resul	ts: 96.4% 96.3%	97.9%	112.50%	3.38%
Net Promoter Score (C&I Customer Loyalty)	5.0%	Actual Resul	ts: 61.19 57.00	60.00	200.00%	10.00%
CSAT (Residential Customer Satisfaction)	5.0%	Actual Resul	ts: 88.48 85.57	88.22	200.00%	10.00%
					Payout%	188.25%

The following table shows how the formula was applied and the actual amounts awarded. The AIP targets presented below are prorated based on salary and the AIP payouts were distributed to the NEOs on March 15, 2024.

NEO	AIP Target %	AIP Target	Formulaic Performance Factor	Actual Award
Dominguez	150%	\$1,757,973	188.25%	\$3,309,384
Eggers	95%	\$662,397	188.25%	\$1,246,962
Hanson	95%	\$786,083	188.25%	\$1,479,802
McHugh	85%	\$592,026	188.25%	\$1,114,489
Barrón	85%	\$579,918	188.25%	\$1,091,696

Long-Term Incentive Plan

Long-Term Incentive Plan (LTIP)

Our long-term incentive structure aligns pay with performance and our company's business. The Compensation Committee grants PShares and RSUs annually at its February meeting. For 2023, the Compensation Committee determined each NEO's total target long-term incentive value based on competitive market data and other factors that are discussed under the heading "Setting Target Compensation for NEOs" in the executive summary of this Compensation Discussion and Analysis.

Each NEO's 2023 LTIP value was allocated between grants of RSUs (33%) and PShares (67%), as described in the chart below.

	RSUs (33% of LTIP)	PShares (67% of LTIP)
Dominguez	39,635	80,471
Eggers	9,117	18,509
Hanson	11,098	22,532
McHugh	7,075	14,365
Barrón	6,065	12,313

2023 - 2025 Restricted Stock Units (RSUs)


In February 2023, the Compensation Committee approved the grant of RSUs for each NEO. RSUs vest ratably over a three-year period. During the vesting period, RSUs receive dividend equivalents that are reinvested as additional RSUs which remain subject to the same vesting conditions as the underlying RSUs. RSUs are not subject to any performance metrics. On each vesting date, the number of RSUs that vest is settled in a like number of shares of our common stock, less applicable taxes, provided that the NEO was continuously employed by the company through the vesting date.

2023 - 2025 Performance Share (PShare) Program

In February 2023, the Compensation Committee approved the grant of PShares for each NEO. PShares are earned over the three-year period ending December 31, 2025, based on our achievement against free cash flow before growth goals, subject to a negative modifier based on credit ratings. Based on achieved performance, the number of PShares earned at the end of the performance period may range from 50% to 200% of an NEO's target PShares. However, if threshold performance is not achieved with respect to a specific performance metric, no payout would be earned for that metric. PShares receive dividend equivalents that are reinvested as additional PShare awards which remain subject to the same vesting and performance conditions as the underlying award.

Pursuant to the terms of the long-term incentive program, NEOs who have achieved 200% or more of their stock ownership target receive PShare awards settled in cash. PShare awards are settled 50% in cash and 50% in stock for NEOs that have not achieved 200% or more of their stock ownership target. Reinvested dividends are settled in the same form as the underlying award.

The performance metrics underlying the 2023 – 2025 PShare awards and the formula used to determine the earned PShare award are described below.



2023 - 2025 Performance Share (PShare) Program

PShare Metrics

Free Cash-Flow before Growth

"Free Cash Flow" as used by the company is Cash From Operations net of Cash From Investing (e.g., capital expenditures or Capex). Free Cash Flow is adjusted for certain non-recurring and other items to calculate Free Cash Flow before Growth. These adjustments include items such as non-recurring Capex, growth Capex, and collateral. For compensation purposes only, Free Cash Flow before Growth is adjusted to exclude impacts of changes in working capital.

Metric Rationale and Link to Long-Term Shareholder Value

 Aligned with our strategy to deliver strong free cash flows, optimized through industry-leading operations.

Credit Ratings

The relative credit rating metric is based on the ratings assigned by two independent credit rating agencies: Moody's and S&P. Both agencies use a combination of quantitative and qualitative factors to assess the creditworthiness of an issuer and assign a rating that indicates the probability of default or non-payment of debt obligations.

- Aligned with our strategy to deliver on a disciplined capital allocation strategy and the maintenance of a strong investment grade balance sheet.
- By using the credit ratings from Moody's and S&P in our long-term incentive program, we aim to incentivize our executives to manage the business in a way that balances growth and profitability with prudent risk-taking and financial discipline, and that enhances our reputation and credibility among investors and other stakeholders.

Setting PShare Performance Targets. PShare performance targets are set based on external commitments and analysis of sensitivities at the beginning of the performance period. The modifier ranges are calibrated with the expectations of credit rating agencies.

Actual Targets Disclosed After Each 3-Year Performance Cycle. Actual performance targets used in our PShare program are not disclosed until each 3-year performance cycle is completed to safeguard the confidentiality of our long-term outlook on projected performance. This policy supports the propriety of our longstanding disclosure practices to only issue annual performance guidance as part of our financial disclosure policies.

2021-2023 Performance Share Program Payout Determination

Prior to the separation of Constellation from Exelon, the Compensation Committee of the Exelon board of directors approved the conversion of the 2021 – 2023 PShare award's target number of shares into target Constellation shares at the date of spin, based on the spin value ratio with an adjustment based on the Exelon TSR multiplier for the period ending December 31, 2021. The Constellation Compensation Committee approved the performance scale aligned to the Constellation business strategy below at separation. Based on achieved performance, the Constellation Compensation Committee approved the 2021-2023 PShare payout at 200% of target. The Compensation Committee did not exercise discretion to adjust this formulaic payout.

LTI Metrics (2021 - 2023 LTIP Performance and Payout Determinations)

	Goal Weighting	Threshold	Target	Distinguished	Unadjusted Performance as % of Target	Weighted Performance
Free Cashflow before Growth (in millions)	re	Actual Resu	lts: \$4,344			
	100%	\$2,577	\$3,221	\$3,865	200%	200%

Interpolation between threshold and target and target and distinguished

	-25%					
	Modifier	-15% Modifier	-5% Modifier	No Modifier	Actual Results	Modifier
CFO/Debt	<22.5%	>=22.5%<25.0%	>=22.5%<27.5%	>=27.5%	>=27.5%	Not Applicable
Stair-step approach, no interpolation between points.						

2021-2023 Performance Share Program Payout Determination

The table below shows the determination of the number of PShares earned under the 2021-2023 PShares award. The awards vested on February 5, 2024.

	Formulaic		
NEO	PShare Target	Performance Factor	Actual Award
Dominguez	23,887	200%	47,774
Eggers	11,627	200%	23,254
Hanson	46,507	200%	93,014
McHugh	35,409	200%	70,818
Barrón	14,797	200%	29,594

Looking Forward to 2024

As part of the ongoing review of our executive compensation programs and in response to shareholder feedback, we have made changes to the 2024 incentive programs to better align them with our strategic priorities and shareholder interests. These changes are summarized below.

Changes to Annual Incentive Program

We have replaced adjusted EBITDA with Adjusted (non-GAAP) Operating Earnings as the primary financial metric for the annual incentive program. Adjusted (non-GAAP) Operating Earnings is defined as GAAP net income excluding certain costs, expenses, gains and losses and other specified items, including mark-to-market adjustments from economic hedging activities and fair value adjustments related to gas imbalances and equity investments, decommissioning related activity, asset impairments, certain amounts associated with plant retirements and divestitures, pension and other post-employment benefits (OPEB) non-service credits, and separation related costs.

The weighting of the annual incentive program metrics for 2024 will be as follows:

Adjusted (non-GAAP) Operating Earnings: 70%

Fleetwide Capacity Factor: 10% Customer Satisfaction: 10% Dispatch Match: 7%

Renewable Energy Capture: 3%

Changes to Performance Share Program

In response to feedback and input from shareholders during engagement meetings, the Compensation Committee has introduced relative TSR as a new metric for the performance share program, which will complement the existing Free Cash-Flow before Growth metric and negative credit rating modifier. Relative TSR will measure our total shareholder return over the three-year performance period compared to a custom peer group of companies in similar industries and markets. In the development of the custom relative TSR group, screening criteria included market cap, capital intensity, long-lived assets, and sensitivity to commodity prices. The Compensation Committee believes that relative TSR will enhance the alignment of our long-term incentives with shareholder value creation and market expectations, while also providing a balanced mix of internal and external performance indicators. Additionally, this change is responsive to our shareholders and will enhance the balance and rigor of our long-term incentive program while reinforcing our pay-for-performance philosophy.

The weighting of the performance share program metrics for 2024 will be as follows:

Relative TSR: 33%

Free Cash-flow before Growth: 67%

Negative Modifier: Credit Ratings from Moody's and S&P

Role of the Independent Compensation Consultant

Role of the Independent Compensation Consultant

The Compensation Committee retains Meridian Compensation Partners, an independent compensation consultant, to support its duties and responsibilities. Meridian provides advice and counsel on executive and director compensation matters and provides information and advice regarding market trends, competitive compensation programs, and strategies including, but not limited to, the following:

- Market data for each senior executive position, including evaluating Constellation's compensation strategy and reviewing and confirming the peer group used to prepare the market data,
- · An independent assessment of management recommendations for changes in the compensation structure,
- Assisting management to ensure Constellation's executive compensation programs are designed and administered consistent with the Compensation Committee's requirements, and
- Ad hoc support on executive compensation matters and related governance trends.

The Compensation Committee will annually review the compensation, performance, and independence of Meridian and approve the firm's fees and other retention terms. In December 2023, the Compensation Committee assessed the independence of Meridian and concluded that it is independent and that no conflict of interest exists that would prevent Meridian from serving as an independent consultant to the Compensation Committee.

2023 Executive Compensation Peer Groups

Constellation uses a blended peer group that consists of energy services peers, independent power producers ("IPPs"), and general industry peers for assessing our executive compensation program and the competitive positioning of our NEO's compensation. We utilize this method because (1) there are not enough energy services and IPPs peers with size, scale and complexity comparable to Constellation to create a robust peer group, and (2) Constellation's market for attracting talent includes general industry peers, with key executives hired from several Fortune 100 companies. When selecting general industry peers, we consider capital asset-intensive companies with size, scale and complexity similar to Constellation, and we also consider the extent to which they may be subject to the effects of volatile commodity prices similar to Constellation's sensitivity to commodity price volatility. Constellation evaluates its peer group on an annual basis and adjusts the peer group for changes with our energy and general industry peers when needed.

Constellation's revenues are at the 65th percentile of the following blended peer group comprising 17 companies:



companies

Energy Services and IPPs

- American Electric Power Company, Inc.
- Dominion Energy, Inc.
- Duke Energy Corporation
- · Nextera Energy, Inc.
- NRG Energy, Inc.
- The AES Corporation
- Vistra Corp.
- The Southern Company



companies

General Industry

- · Cheniere Energy, Inc.
- CSX Corporation
- Dupont de Nemours, Inc.
- International Paper Company
- Nucor Corporation
- Occidental Petroleum Corporation
- PPG Industries, Inc.
- The Sherwin-Williams Company
- WestRock Company

2023 Executive Compensation Peer Groups

Due to the correlation between the size of an organization and its compensation levels, market data is statistically adjusted using a regression analysis. Utilizing this commonly applied technique allows for a more precise estimate of the market value of Constellation given the size and scope of responsibility for Constellation's executive roles. Each element of executive compensation is then compared to these size-adjusted medians of the peer group. This peer group, in part, is also used to assess program design practices.

In connection with the annual review of its peer group, the Compensation Committee approved changes to Constellation's 2024 peer group to ensure that it is representative of the markets for attracting talent.



The changes include removing one General Industry company:

DuPont de Nemours was removed due to revenue size at less than 50% of Constellation and lower level of capital.



The changes involve adding two general industry companies:

HF Sinclair and LyondellBasell were added because each is size-appropriate with complex operations in mature capital-intensive industry segments.

Stock Ownership

To strengthen the alignment of executive interests with those of shareholders, executive officers are required to own certain amounts of Constellation common stock five years following his or her employment or promotion to a new position (six-times base salary for Mr. Dominguez; three times base salary for the other NEOs). All NEOs have met their stock ownership requirement.

The following types of shares are taken into consideration to satisfy the ownership requirements:

- · shares owned outright by the executive or their immediate family, in street name or held in trust,
- net shares from vested Long-Term Performance Share Unit Awards (PShares),
- shares from Restricted Stock Unit Awards that are granted but not vested, and
- shares held in the deferred compensation program or in retirement plan accounts.

Prohibition on Hedging and Pledging of Common Stock; Other Trading Requirements

Our insider trading policy includes provisions that prohibit directors and employees (including officers) and certain of their related persons (including certain family members and entities which they own a significant interest) from engaging in short sales, put or call options, hedging transactions, pledging, or other derivative transactions involving Constellation stock.

Clawback Policy

The Board has adopted two recoupment (aka "clawback") policies. One clawback policy applies only to SEC Section 16 executive officers (which includes, but is not limited to, our CEO and the other NEOs), the other policy applies to all employees (including the Section 16 executive officers) that receive incentive-based compensation. The policy applicable to Section 16 executive officers is compliant with the clawback rules and requirements adopted by the SEC and Nasdaq in 2023. Under this policy, the Board is required to recoup, from current or former Section 16 executive officers, any incentive-based compensation that was erroneously awarded during the three years preceding the date of any accounting restatement that is required due to material non-compliance with any financial reporting requirement under applicable U.S. federal securities laws. The other clawback policy provides our Board wider discretionary authority to recoup incentive compensation. Under this broader clawback policy, the Board or Compensation Committee may seek to recoup incentive compensation paid or payable to current or former incentive plan participants if, in its sole discretion, the Board or Compensation Committee determines that: (a) the current or former incentive plan participant breached a restrictive covenant or engaged or participated in misconduct, or intentional or reckless acts or omissions, or serious neglect of



Risk Management Assessment of Compensation Policies and Practices

responsibilities that caused or contributed to a significant financial loss or serious reputational harm to Constellation regardless of whether a financial statement restatement or correction of incentive plan results was required, and (b) recoupment is not precluded by applicable law or employment agreements.

Risk Management Assessment of Compensation Policies and Practices

The Compensation Committee reviews Constellation's compensation policies and practices as they relate to the company's risk management practices and risk-taking incentives. In 2023, our Enterprise Risk Management group applied the enterprise risk management policy and framework to the compensation risk assessment process to assess and validate that the controls in place continued to mitigate incentive compensation risks.

Following this assessment, which was reviewed by the independent compensation consultant, the Compensation Committee believes that the risks arising from the company's compensation policies and practices are not reasonably likely to have a material adverse effect on Constellation. In this regard, the Compensation Committee considered the following compensation program features, which balance the degree of risk taking:

- the AIP includes multiple incentive performance measures with a balance of financial and non-financial metrics;
- long-term incentives include multiple vehicles and performance metrics and three-year overlapping performance periods that are aligned with long-term stock ownership requirements;
- incentive metrics, performance goals, and capital allocation require multiple approval levels and oversight;
- total compensation pay mix includes effective and market aligned balance of short and long-term incentive compensation elements;
- · incentive compensation is balanced by formulaic and discretionary funding;
- · short and long-term incentive awards contain award caps or modifiers;
- reasonable change-in-control and severance benefits are within common market norms;
- · clawback provisions exceed regulatory mandates; and
- · consistent and meaningful stock ownership requirements create sustained and consistent ownership stakes.



Executive Compensation Tables

Summary Compensation Table

Name	Year	Salary ^(a)	Bonus	Stock Awards ^(b)	Non-Equity Incentive Plan Compensation ^(c)	Change in Pension Value and Nonqualified Deferred Compensation Earnings(a)	All Other Compensation ^(e)	Total
Joseph Dominguez								
President and Chief	2023	\$1,181,944	_	\$10,000,025	\$3,309,384	\$471,090	\$222,942	\$15,185,385
Executive Officer	2022	1,090,972	_	6,699,193	2,016,404	385,830	246,683	10,439,082
	2021	752,504	_	1,130,048	846,880	181,413	441,432	3,352,277
Daniel Eggers								
Executive Vice President and Chief	2023	702,101	_	2,300,140	1,246,962	156,637	102,560	4,508,400
Financial Officer	2022	663,316	_	1,569,750	788,386	120,179	73,211	3,214,842
	2021	561,051	_	550,024	478,698	82,699	48,901	1,721,373
Bryan C. Hanson								
Executive Vice President and Chief	2023	831,945	_	2,800,033	1,479,802	3,566,930	162,443	8,841,153
Generation Officer	2022	745,486	_	3,445,564	883,137	_	283,564	5,357,751
	2021	720,486	_	2,220,056	660,374	560,922	74,320	4,236,158
James McHugh								
Executive Vice President and Chief	2023	702,453	_	1,785,095	1,114,489	216,706	72,008	3,890,751
Commercial Officer	2022	677,164	_	1,489,761	715,417	538,434	71,476	3,492,252
	2021	662,384	_	2,564,644	422,298	27,257	45,655	3,722,238
Kathleen Barrón								
Executive Vice President and Chief Strategy Officer	2023	688,088	_	1,530,152	1,091,696	169,065	166,392	3,645,393

⁽a) The amounts shown represent base earnings.

⁽b) The amounts shown in this column represent the aggregate grant date fair value of restricted stock unit and performance share unit awards granted in the year indicated, with such grant date fair values prepared in accordance with ASC Topic 718. The values set forth for the performance shares above reflect the vesting of such awards based on the probable outcome of target levels, however, values may be higher based on performance. For a discussion of threshold, target and maximum levels of vesting on these awards, see the "Long-Term Incentive Plan" description in the Compensation Discussion and Analysis section of this proxy.

Performance	Share	Award	Value

Name	At Target	At Maximum
Dominguez	\$6,700,015	\$13,400,030
Eggers	1,541,059	3,082,118
Hanson	1,876,014	3,752,028
McHugh	1,196,030	2,392,060
Barrón	1,025,180	2,050,360

⁽c) The amounts shown in this column for 2023 represent payments made pursuant to the Annual Incentive Plan.

⁽d) The amounts shown in this column represent the change in the accumulated pension benefit for the NEOs from December 31, 2022 to December 31, 2023.

⁽e) The following table describes the incremental cost of other benefits provided in 2023 that are shown in this column.

2023 All Other Compensation

Name	Perquisites (a)	Reimbursement for Income Taxes (b)	Constellation Contributions to Savings Plans (c)	Constellation Paid Executive LTD Premiums (d)	Other (e)	Total
Dominguez	\$138,396	\$9,011	\$71,000	\$4,535	\$-	\$222,942
Eggers	58,386	_	40,665	3,509	_	102,560
Hanson	107,482	1,572	49,275	4,114	_	162,443
McHugh	27,083	_	40,549	4,376	_	72,008
Barrón	86,742	35,436	40,271	3,943	_	166,392

- (a) Amounts reported for personal benefits provided to NEOs include: (1) transportation related benefits (including corporate aircraft, car and driver, as well as spousal and family travel); and (2) other benefits (including personal financial planning, company gifts, and matching charitable contributions).
 - i. Amounts reported for the personal use of corporate aircraft are based on the aggregate incremental cost to Constellation and are calculated using the hourly incremental cost for flights, including costs for fuel, maintenance, airport charges, and other variable costs, as applicable. Certain NEOs are also entitled to limited personal use of the company's cars and drivers including commuting to work locations. Amounts reported in this column for Mr. Dominguez, Mr. Eggers, Mr. Hanson, and Ms. Barrón include \$ 42,914, \$27,159, \$69,550 and \$11,775, respectively, for personal use of corporate aircraft. The amounts also include \$48,566 for spousal/domestic partner and other family member usage.
 - ii. Amounts include the aggregate incremental value of relocation costs received by Ms. Barrón which were provided for under Constellation's Relocation Program and the cost of temporary housing totaling \$49,782. These expenses were incurred as part of her move from Washington D.C. to Maryland coinciding with becoming Constellation's Chief Strategy Officer.
 - iii. Limited personal financial planning benefits valued at \$16,840 were provided for each NEO. Executive officers may request matching gifts to qualified charitable organizations in amounts up to \$10,000. Comprehensive Executive Health Physicals are provided with the aggregate incremental value ranging from \$2,500 to \$5,000 depending on service provider.
- (b) Constellation provides reimbursements of tax obligations incurred when: employees are required to work outside their state of home residence and encounter double taxation in states and localities where tax credits are not permitted in home state tax filings; when business-related spousal travel involves personal benefits and income is imputed to the employee; and for required relocation and housing/living expenses incurred in compliance with regulatory requirements.
- (c) The amounts represent the respective corporate matching contributions to the NEOs' accounts. Each of the NEOs participated in the 401(k) Plan and the Deferred Compensation Plan.
- (d) Constellation provides basic term life insurance, accidental death and disability insurance, and long-term disability insurance to all employees, including NEOs. The values shown in this column include the premiums paid during 2023 for long-term disability over and above the basic coverage provided to all employees.

Grants of Plan-Based Awards

		Estimated Possible Payouts Under Non-Equity Incentive Plan Awards ^(a)			Estimated Possible Payouts Under Equity Incentive Plan Awards ^(b)			All other Stock Awards: Number	Grant Date Fair
Name	Grant Date	Threshold	Target	Maximum	Threshold	Target	Maximum	of Shares or Units ^(c)	Value of Stock and Option Awards ^(d)
Dominguez	2/6/2023	\$26,370	\$1,757,974	\$3,515,948					
	2/6/2023				30,177	80,471	160,942		\$6,700,015
	2/6/2023							39,635	3,300,010
Eggers	2/6/2023	9,936	662,397	1,324,794					
	2/6/2023				6,941	18,509	37,018		1,541,059
	2/6/2023							9,117	759,081
Hanson	2/6/2023	11,791	786,083	1,572,166					
	2/6/2023				8,450	22,532	45,064		1,876,014
	2/6/2023							11,098	924,019
McHugh	2/6/2023	8,880	592,026	1,184,052					
	2/6/2023				5,387	14,365	28,730		1,196,030
	2/6/2023							7,075	589,065
Barrón	2/6/2023	8,699	579,918	1,159,836					
	2/6/2023				4,617	12,313	24,626		1,025,180
	2/6/2023							6,065	504,972

- (a) All NEOs have annual incentive plan target opportunities based on a fixed percentage of base salaries. Under the terms of the AIP, threshold performance earns 50% of the respective target, while performance at plan earns 100% of the respective target, and the maximum payout is capped at 200% of target. For 2023, the possible payout at threshold for AIP was calculated at 1.5% of target based on a threshold payout (50%) of the lowest weighted metric of 3%. For additional information about the terms of this program, see the "Compensation Discussion and Analysis" section above.
- (b) NEOs have a long-term performance share unit target opportunity that is a fixed number of performance share units which is commensurate with the officer's position. The possible payout at threshold for performance share unit awards was calculated at 37.50% of target.

 The possible maximum payout for performance share units was calculated at 200% of target. For additional information about the terms of these programs, see the "Compensation Discussion and Analysis" section and the footnotes to the Summary Compensation Table above.
- (c) This column shows restricted stock unit awards made during the year. The vesting dates of the awards are provided in footnote (b) to the Outstanding Equity Table below.
- (d) This column indicates the grant date fair value, calculated in accordance with FASB ASC Topic 718, of the performance share unit awards and restricted stock units granted to each NEO during 2023. Fair value of performance share unit awards granted on February 6, 2023, are based on an estimated payout of 100% of target.

Outstanding Equity Awards at Year End

	Option Awards					Stock Awards			
Name	Number of Securities Underlying Unexercised Options That Are Exercisable	Number of Securities Underlying Unexercised Options That Are Not Exercisable	Option Exercise or Base Price	Option Expiration Date	Number of Shares or Units of Stock That Have Not Yet Vested ^{(a)(b)}	Market Value of Shares or Units of Stock That Have Not Yet Vested Based on 12/29/23 Closing Price \$116.89 ^{(a)(b)}	Equity Incentive Plan Awards: Number of Unearned Shares, Units or Other Rights That Have Not Yet Vested(a)(c)	Equity Incentive Plan Awards: Market or Payout Value or Unearned Shares, Units or Other Rights That Have Not Yet Vested Based on 12/29/23 Closing Stock Price(a)(c)	
Dominguez	_	_	_	_	76,505	\$8,942,669	407,917	\$47,681,418	
Eggers	_	_	_	_	18,600	2,174,154	106,940	12,500,217	
Hanson	_	_	_	_	58,851	6,879,093	198,855	23,244,161	
McHugh	_	_	_	_	42,660	4,986,527	143,762	16,804,340	
Barrón	_	_	_	_	36,868	4,309,501	89,348	10,443,888	

- (a) Prior to the separation of Constellation from Exelon, the Compensation Committee of Exelon's Board of Directors approved the conversion of equity awards held immediately prior to the separation into Constellation equity awards under the Constellation Stock Plan. The awards were converted in a manner to maintain the value of the equity awards immediately prior to and immediately after the separation. The Exelon preseparation price used to value the outstanding awards was \$56.81 and was based upon the volume-weighted average stock price (VWAP) for the five days prior to the transaction. The Constellation post- separation stock price of \$51.16 was based on the VWAP for the five days after the transaction. The effective date of the separation was February 1, 2022.
- (b) The amount shown is composed of: the converted final third of the unvested restricted stock units (RSUs) originally granted in January 2021, which vested on February 5, 2024; two-thirds of the RSUs originally awarded in February 2022, half of which vested on February 5, 2024, and half of which will vest on the date of the Constellation Compensation Committee's first regular meeting in 2025; and the RSUs awarded February 6, 2023, one-third of which vested on February 5, 2024, and one-third of which will vest on the date of each of the Constellation's Compensation Committee's first regular meetings in 2025 and 2026, respectively. For Mr. Hanson, the amount also includes 31,004 retention RSUs inclusive of accrued dividends. Mr. Hanson's retention award was awarded on February 7, 2022, and will vest on February 7, 2025. For Mr. McHugh, the amount also includes 23,183 retention RSUs inclusive of accrued dividends. Mr. McHugh's retention award was initially awarded on April 5, 2021, and will vest on April 5, 2025. For Ms. Barrón, the amount also includes 22,819 retention RSUs inclusive of accrued dividends. Ms. Barrón's retention award was initially granted October 29, 2021, and the award will vest on October 29, 2025. All unvested RSUs accrue additional shares through automatic dividend reinvestment. All shares are valued at \$116.89, the closing price on December 29, 2023.
- (c) The amount shown includes the target performance share awards granted on January 25, 2021, for the performance period ending December 31, 2023, and converted per footnote (a) above. Also included are the target performance share awards granted post-separation on February 7, 2022, for the performance period ending December 31, 2024, and the performance share awards granted on February 6, 2023, for the performance period ending December 31, 2025. All target awards have been increased to reflect the highest level of performance for the period, 200%. All shares are valued at \$116.89, the closing price on December 29, 2023.

Option Exercises and Stock Vested

	Option	Option Awards		
Name	Number of Shares Acquired on Exercise	Value Realized on Exercise	Number of Shares Acquired on Vesting	Value Realized on Vesting
Dominguez	_	_	41,474	\$3,417,440
Eggers	_	_	15,582	1,283,928
Hanson	_	_	39,450	3,250,653
McHugh	_	_	40,900	3,370,156
Barrón	_	_	17,552	1,446,257

- (a) Share amounts shown are composed of the following tranches of prior awards that vested on January 30, 2023; the final third of the RSU awards granted in January 2020, the second third of the RSU awards granted in January 2021 and the first third of the RSU awards granted in February 2022. All of these awards were valued at \$82.40 per share upon vesting.
- (b) Also included are performance share awards earned under the 2020-2022 Performance Plan which vested on January 30, 2023. All of these awards were valued at \$82.40 per share upon vesting
- (c) Prior to the separation of Constellation from Exelon, the Compensation Committee of Exelon's Board of Directors approved the conversion of equity awards held immediately prior to the separation into substitute Constellation equity awards under the Constellation Stock Plan. The awards were converted in a manner to maintain the value of the equity awards immediately prior to and immediately after the separation. The Exelon pre-separation price per share used to value the outstanding awards was \$56.81 and was based upon the volume-weighted average stock price (VWAP) for the five days prior to the transaction. The Constellation post-separation stock price of \$51.16 was based on the VWAP for the five days after the transaction. The effective date of the separation was February 1, 2022.

Pension Benefits

Benefit Plans

Pension Benefits

Constellation sponsors the Constellation Retirement Program, a defined benefit pension plan that includes the Commonwealth Edison Company Constellation Service Annuity System (SAS), a traditional pension plan covering NEOs who commenced employment prior to January 1, 2001, and the Constellation Cash Balance Pension Plan (CBPP), an account-based plan covering eligible NEOs hired between January 1, 2001, and February 1, 2018. The Constellation Retirement Program is intended to be tax-qualified under Section 401(a) of the Internal Revenue Code.

Commonwealth Edison Company Constellation Service Annuity System (SAS)

Only one NEO (Mr. Hanson) participates in the SAS. Under the SAS, the annuity benefit payable at normal retirement age is equal to the sum of 1.25% of the participant's earnings as of December 25, 1994, reduced by a portion of the participant's earned Social Security benefit as of that date, plus 1.6% of the participant's highest average annual pay, multiplied by the participant's years of credited service (up to a maximum of 40 years). Pension-eligible compensation for the SAS's Final Average Pay Formula includes base pay and annual incentive awards. Benefits under the SAS are vested after five years of service.

"Normal retirement age" under the SAS is 65 and the plan also offers early retirement benefits, which are payable if a participant retires after attainment of age 50, but before attainment of age 65 and completion of 10 years of service. The annual pension payable under the plan is determined as of the early retirement date, reduced by 2% for each year of payment before age 60 to age 58, then 3% for each year before age 58 to age 50. In addition, the early retirement benefit is supplemented prior to age 65 by a temporary payment equal to 80% of the participant's estimated monthly Social Security benefit. The supplemental benefit is partially offset by a reduction in the regular annuity benefit.

Constellation Cash Balance Pension Plan (CBPP)

Four NEOs (Messrs. Dominguez, Eggers, and McHugh and Ms. Barrón) participate in the CBPP. Under the CBPP, a notional account is established for each participant, and the account balance grows as a result of annual benefit credits and annual investment credits. When the CBPP was initially established in 2001, it provided an annual benefit credit of 5.75% of an employee's base pay and annual incentive award for the year and an annual investment credit based on the average of that year's S&P 500 stock index return and the 30-year Treasury rate for the month of November (subject to 4% minimum). The benefit and investment credit rates have been subsequently modified periodically pursuant to U.S. Treasury Department guidance on cash balance plans. NEO participants in the CBPP currently receive an annual benefit credit of 7% of base salary and annual incentive award, and an annual investment credit based on either the third segment spot rate of interest on long-term investment grade corporate bonds for the month of November of the year credited (subject to a 4% minimum) or the second segment spot rate of interest on long-term investment grade corporate bonds for the month of November of the year credited (subject to a 3.8% minimum), depending on length of service. Benefits vest after three years of service and are payable in an annuity or a lump sum at any time following termination of employment. Apart from the benefit credits and the vesting requirement, years of service are not relevant to a determination of accrued benefits under the CBPP.

A one-time transition benefit credit as of December 31, 2018 was provided to all CBPP participants in recognition of the transition to a fully fixed income investment credit rate. The amount of the credit ranged from 0% to 30.5% of 2018 annualized base pay, based on years of service as of December 31, 2007.

Constellation ceased offering the SAS to all new entrants as of January 1, 2009, and the CBPP was closed to all new entrants as of January 1, 2023. Instead, an annual enhanced non-discretionary 401(k) contribution is provided for new employees not eligible for pension benefits.



Constellation Supplemental Management Retirement Plan (SMRP)

Constellation Supplemental Management Retirement Plan (SMRP)

All NEOs participate in the SMRP which provides supplemental benefits to the benefits provided under the tax-qualified Constellation Retirement Program for individuals whose annual compensation exceeds the limits imposed under the Internal Revenue Code. Under the terms of the SMRP, participants are provided the amount of benefits they would have received under the SAS or CBPP, as applicable, but for the application of the Internal Revenue Code limits. The SMRP offers a lump sum as an optional form of payment. Tax benefits are provided for SMRP participants when FICA and state taxes are not imposed on qualified pension plan benefits, but are imposed on non-qualified retirement benefits, such as those provided under the SMRP. Constellation provides these tax benefits in order to equalize the tax treatment of non-qualified benefits to those received under qualified plans. These tax benefits are provided to all participants in the SMRP (currently over 160, approximately 45% of which are executives (i.e., Vice President level or above)).

For participants in the SAS, the SMRP lump sum includes the value of the marital annuity, death benefits and other early retirement subsidies at a designated interest rate. The interest rate applicable for distributions to participants in the SAS in 2023 is 3.66%. For participants in the CBPP, the lump sum is the value of the non-qualified account balance. The values of the lump sum amounts do not include the value of any pension benefits covered under the tax-qualified pension plans, and the methods and assumptions used to determine the non-qualified lump sum amount are different from the assumptions used to generate the present values shown in the tables of benefits to be received upon retirement, termination due to death or disability, involuntary separation not related to a change in control, or upon a qualifying termination following a change in control which appear later in this proxy statement.

Since 2004, the provision of additional years of credited service to executives was ended under the SMRP for any period in which services are not actually performed, except that up to two years of service credits may be provided under the SMRP upon a qualifying termination of employment under severance or up to 2.99 years of service under change in control agreements, and performance-based awards or awards that are intended to make up for lost pension benefits from another employer. Service credits previously available under employment, change in control or severance agreements or arrangements (or any successor arrangements) are not affected.

The amount of the change in the pension value for each of the NEOs is the amount included in the Summary Compensation Table above. The present value of each NEO's accumulated pension benefit is shown in the Pension Benefits table below. A portion of 2022 accumulated pension benefit were accrued under Exelon, prior to February 1, 2022. The assumptions used in estimating the present values include the following: pension benefits are assumed to begin at each participant's earliest unreduced retirement age; the SMRP lump sum amounts for SAS participants are determined using the rate of 4.03% as of December 31, 2023, at the assumed retirement age; the account balances for CBPP participants are assumed to grow at the annual investment credit rate of 5.09% or 5.16% as of December 31, 2023, depending on length of service, to the assumed retirement age; the lump sum amounts are discounted from the assumed retirement date at the applicable discount rates of 5.52% as of December 31, 2022 and 5.17% as of December 31, 2023; and the applicable mortality tables.

Name	Plan Name	Number of Years Credited Service	Present Value of Accumulated Benefit
Dominguez	CBPP	21.35	\$683,832
	SMRP	21.35	1,703,873
Eggers	CBPP	7.76	173,181
	SMRP	7.76	444,515
Hanson	SAS	35.30	2,385,387
	SMRP	35.30	10,272,226 ^(a)
McHugh	CBPP	20.79	538,789
	SMRP	20.79	925,037
Barrón	CBPP	13.47	354,050
	SMRP	13.47	590,686

⁽a) Mr. Hanson's non-qualified Supplemental Management Retirement Plan (SMRP) present value is \$10,272,226. Based on lump sum conversion interest rates defined for immediate distributions under the non-qualified plan, the comparable lump sum amount applicable for service through December 31, 2023 is \$12,072,856. Note that, in any event, payments made upon termination may be delayed by six months in accordance with U.S. Treasury Department guidance.

Deferred Compensation

Deferred Compensation

Constellation Deferred Compensation Plan

The Constellation Deferred Compensation Plan is a non-qualified plan that permits NEOs to defer certain cash compensation to facilitate tax and retirement planning. The Constellation Deferred Compensation Plan also permits Constellation to credit related matching contributions that would have been contributed to the Constellation Employee Savings Plan (Constellation's tax-qualified 401(k) plan) but for the applicable limits under the Internal Revenue Code.

Constellation Employee Savings Plan

The Constellation Employee Savings Plan is intended to be tax-qualified under Sections 401(a) and 401(k) of the Internal Revenue Code. Constellation maintains the Constellation Employee Savings Plan to attract and retain qualified employees, including the NEOs, and encourage retirement savings, which under the plan may be supplemented by company matching and profit-sharing contributions. The excess matching feature of the Constellation Deferred Compensation Plan is maintained to enable highly compensated employees to save for retirement to the extent they otherwise would have, were it not for the limits established by the IRS.

Once participants in the Constellation Employee Savings Plan reach their statutory contribution limit during the year, their elected payroll contributions and company matching contribution will be credited to their accounts in the Constellation Deferred Compensation Plan to the extent provided in an election filed in the prior year. The investment options under the Constellation Deferred Compensation Plan consist of a basket of investment fund benchmarks substantially the same as those funds available through the Constellation Employee Savings Plan. Deferred amounts represent unfunded, unsecured obligations of Constellation.

Name	Executive Contributions in 2023 ^(a)	Constellation Contributions in 2023(b)	Aggregate Earnings in 2023 ^(c)	Aggregate Withdrawals/ Distributions	Aggregate Balance at 12/31/23 ^(d)
Dominguez	\$45,000	\$54,000	\$42,331	_	\$300,252
Eggers	17,750	21,477	48,742	-	257,337
Hanson	42,500	31,875	39,236	_	406,194
McHugh	17,684	21,221	45,190	-	285,858
Barrón	51,967	20,787	47,680	_	429,166

- (a) The full amount shown for executive contributions is included in the base salary figures for each NEO shown above in the Summary Compensation Table.
- (b) The full amount shown under the "Constellation contributions in 2023" column is included in the "Constellation contributions to savings plans" column for each NEO shown above in the All Other Compensation Table.
- (c) The amount shown under aggregate earnings reflects the NEOs' gain or loss based upon the individual allocation of their notional account balance into the basket of mutual fund benchmarks. These gains or losses do not represent current income to the NEOs and have not been included in any of the compensation tables shown above.
- (d) For all NEOs, the aggregate balance shown includes those amounts, both executive contributions and Constellation contributions, that have been disclosed either as base salary as described in footnote (a) or as Constellation contributions under all other compensation as described in footnote (b) for the current fiscal year ending December 31, 2023.

Potential Payments Upon Termination or Change in Control

The amount of benefits payable upon termination or a change in control is contingent upon a variety of factors, including the circumstances under which employment terminates.

Severance Benefits

Severance Benefits

The NEOs are entitled to certain payments and benefits in connection with a termination of employment other than for cause (which generally includes willful or reckless acts or omissions, commission of a felony, a material violation of the Code of Business Conduct, or any breach of a restrictive covenant), disability or resignation for good reason (which generally includes certain reductions in salary, demotions or material reductions in the NEO's position or duties) as provided for in the Constellation Senior Management Severance Plan ("SMSP").

The "Severance Period" is 24 months after termination of employment for all NEOs. Benefits under the SMSP include the following items:

Severance Pay	Continued payment of base salary for the applicable Severance Period.					
Annual Incentive	Target annual incentive awards for the applicable Severance Period and a pro-rated annual incentive awards for the year in which the termination of employment occurs.					
Equity Awards	Retiree Eligible ^(a)	1. RSUs: Unvested awards accelerate vesting				
		2. LTIP (including performance shares): Prorated portion vests based on actual performance; payable at the time provided for in the award terms.				
	Non-Retiree Eligible	RSUs: Unvested awards are prorated based on date of termination and accelerate vesting				
		2. LTIP (including performance shares): Prorated portion vests based on actual performance; payable at the time provided for in the award terms.				
SMRP Benefits		ount payable under the SMRP determined as if the SMSP benefit were fully vested constituted covered compensation for purposes of the SMSP.				
Retirement Benefits	If applicable, benefits equal to the actuarial equivalent present value of any non-vested accrued benefit under Constellation's qualified defined benefit retirement plan. All current NEOs are fully vested.					
Insurance, Health and Welfare Benefits	Life, disability, accident, health and other welfare benefit coverage continues during the severance pay period on the same terms and conditions applicable to active employees, followed by retiree health coverage, if applicable. ^(b)					
Financial Planning	Outplacement and finar	ncial planning services for at least 12 months.				

- (a) Executives are considered retiree eligible for equity awards, if they are at least 55 years old and have completed at least 10 years of service.
- (b) Executives are eligible for retiree medical, if they are at least 50 years old and have completed at least 10 years of service.

Payments under the SMSP are subject to reduction by the company to the extent necessary to avoid imposition of excise taxes imposed by Section 4999 of the Internal Revenue Code on excess parachute payments or under similar state or local law.

Change in Control Benefits

The NEOs are eligible for benefits upon certain involuntary terminations or a resignation for "good reason" (which generally includes certain reductions in compensation and benefits, reductions in position, duties or responsibilities, relocations or breaches by the company of the SMSP) in connection with a change in control of the company.

Under the SMSP, a "change in control" includes any of the following: (a) when any person or group acquires 20% of Constellation's then outstanding common stock or of voting securities; (b) the incumbent members of the Constellation Board (or new members nominated by a majority of incumbent directors) cease to constitute at least a majority of the members of the Constellation Board; (c) consummation of a reorganization, merger or consolidation, or sale or other disposition of at least 50% of Constellation's operating assets (excluding a transaction where Constellation shareholders retain at least 60% of the voting power); or (d) upon shareholder approval of a plan of complete liquidation or dissolution.

Change in Control Benefits

If the executive resigns for good reason or his or her employment is terminated by Constellation other than for cause or disability, during the period commencing 90 days before a change of control or during the 24-month period following a change in control, the executive is entitled to the benefits outlined below.

Severance Pay	The executive receives 2.99 times base salary to be paid in substantially equal regular payroll installments.
Annual Incentive	Target annual incentive award for a period of 2.99 years after termination of employment and a pro-rated annual incentive award for the year in which the termination of employment occurs.
Equity Awards	1. RSUs: Unvested awards vest.
	2. LTIP (including performance shares): Award shall become fully vested and payable based on the extent to which the performance goals established under the LTIP for such performance period are attained as of the last day of the performance period.
SMRP Benefits	Benefit equal to the amount payable under the SMRP determined as if (1) the executive had 2.99 years of age and years of service and (2) the severance pay constituted covered compensation for purposes of the SMRP.
Retirement Benefits	Benefits equal to the actuarial equivalent present value of any non-vested accrued benefit under Constellation's qualified defined benefit retirement plan. All current NEOs are fully vested.
Insurance, Health and Welfare Benefits	Life, disability, accident, health and other welfare benefit coverage continues during the severance pay period on the same terms and conditions applicable to active employees, followed by retiree health coverage, if applicable. ^(a)
Financial Planning	Outplacement and financial planning services for at least 12 months.

⁽a) Executives are eligible for retiree medical, if they are at least 50 years old and have completed at least 10 years of service.

2023 Estimated Value of Benefits to be Received Upon Retirement

The following table shows the estimated value of payments and other benefits to be conferred upon the NEOs assuming they retired as of December 31, 2023. As of December 31, 2023, Mr. Eggers, Mr. McHugh and Ms. Barrón had not reached the minimum age required to be eligible for retirement benefits. These payments and benefits are in addition to the present value of the accumulated benefits from each NEO's qualified and non-qualified pension plans shown in the tables within the Pension Benefit section and the aggregate balance due to each NEO that is shown in the tables within the Deferred Compensation section.

Name	Cash Payment ^(a)	Value of Unvested Equity Awards ^(b)	Total Value of All Payments and Benefits ^(c)
Dominguez	\$3,309,000	\$35,575,000	\$38,884,000
Eggers	1,247,000	_	1,247,000
Hanson	1,480,000	20,313,000	21,793,000
McHugh	1,114,000	_	1,114,000
Barrón	1,092,000	_	1,092,000

- (a) Under the terms of the 2023 AIP, a pro-rated actual incentive award is payable upon retirement based on the number of days worked during the year of retirement. A pro-rated actual incentive award is also payable based on the number of days worked to employees who are not retiree eligible provided they are actively employed through December 31, 2023. The amount above represents the executive's 2023 annual incentive payout after company/business unit performance was determined.
- (b) Includes the value of the executives' unvested performance shares, which will vest upon death or disability at the actual level earned and awarded. The 2021-2023 award is inclusive of the 200% earned performance. The 2021-2023 award vested February 5, 2024. The 2022-2024 and 2023-2025 performance shares are assumed earned at target. This column also includes the accelerated portion of the executives' RSUs that would vest upon an involuntary separation not related to a change in control. The value of the shares is based on the closing stock price on December 29, 2023 of \$116.89.
- (c) Estimate of total payments and benefits based on a December 31, 2023 retirement date.

2023 Estimated Value of Benefits to be Received Upon Termination due to Death or Disability

2023 Estimated Value of Benefits to be Received Upon Termination due to Death or Disability

The following table shows the estimated value of payments and other benefits to be conferred upon the NEOs assuming employment is terminated due to death or disability as of December 31, 2023. These payments and benefits are in addition to the present value of the accumulated benefits from the NEOs' qualified and non-qualified pension plans shown in the tables within the Pension Benefit section and the aggregate balance due to each NEO that is shown in tables within the Deferred Compensation section.

Name	Cash Payment ^(a)	Value of Unvested Equity Awards ^(b)	Total Value of All Payments and Benefits ^(c)
Dominguez	\$3,309,000	\$35,575,000	\$38,884,000
Eggers	1,247,000	9,783,000	11,030,000
Hanson	1,480,000	23,937,000	25,417,000
McHugh	1,114,000	17,527,000	18,641,000
Barrón	1,092,000	11,261,000	12,353,000

- (a) Under the terms of the 2023 AIP, a pro-rated actual incentive award is payable upon death or disability based on the number of days worked during the year of termination. The amounts in this column represent the executives' 2023 annual incentive payout after company/business unit performance was determined.
- (b) Includes the value of the executives' unvested performance shares, which will vest upon death or disability at the actual level earned and awarded. The 2021-2023 award is inclusive of the 200% earned performance. The 2021-2023 award vested February 5, 2024. The 2022-2024 and 2023-2025 performance shares are assumed earned at target. This column also includes the accelerated portion of the executives' RSUs that would vest upon an involuntary separation not related to a change in control. The value of the shares is based on the closing stock price on December 29, 2023 of \$116.89.
- (c) Estimate of total payments and benefits based on a December 31, 2023 termination due to death or disability.

2023 Estimated Value of Benefits to be Received Upon Involuntary Separation Not Related to a Change in Control

The following table shows the estimated value of payments and other benefits to be conferred upon the NEOs assuming they were terminated as of December 31, 2023 under the terms of the SMSP. These payments and benefits are in addition to the present value of the accumulated benefits from the NEOs' qualified and non-qualified pension plans shown in the tables within the "Pension Benefit" section and the aggregate balance due to each NEO that is shown in the tables within the "Deferred Compensation" section.

Name	Cash Payment ^(a)	Retirement Benefit Enhancement ^(b)	Value of Unvested Equity Awards [©]	Health and Welfare Benefit Continuation ^(d)	Perquisites and Other Benefits ^(e)	Total Value of All Payments and Benefits ^(f)
Dominguez	\$9,309,000	\$480,000	\$35,575,000	\$50,000	\$40,000	\$45,454,000
Eggers	4,016,000	194,000	6,161,000	44,000	40,000	10,455,000
Hanson	4,795,000	2,937,000	22,609,000	48,000	40,000	30,429,000
McHugh	3,731,000	209,000	13,601,000	49,000	40,000	17,630,000
Barrón	3,656,000	179,000	7,504,000	47,000	40,000	11,426,000

- (a) Represents the estimated cash severance benefit equal to the severance multiple times the sum of the executive's (i) current base salary and (ii) the annual incentive award at target, plus a pro-rated annual incentive award for the year in which termination occurs. The amount above represents the executives' 2023 annual incentive payout after company/business unit performance was determined.
- (b) Represents the estimated retirement benefit enhancement that consists of a one-time lump sum payment based on the actuarial present value of a benefit under the non-qualified pension plan assuming that the severance pay period was taken into account for purposes of vesting, and the severance pay constituted covered compensation for purposes of the non-qualified pension plan.
- (c) Includes the value of the executives' unvested performance shares, which will vest upon termination at the actual level earned and awarded. The 2021-2023 award is inclusive of the 200% earned performance. The 2021-2023 award vested February 5, 2024. The 2022-2024 and 2023-2025 performance shares are assumed earned at target. This column also includes the accelerated portion of the executives' RSUs that would vest upon an involuntary separation not related to a change in control. The value of the shares is based on the closing stock price on December 29, 2023 of \$116.89 per share.
- (d) Estimated costs of healthcare, life insurance, and long-term disability coverage which continue during the severance period.
- (e) Estimated costs of outplacement and financial planning services for up to 12 months for all NEOs.
- (f) Estimate of total payments and benefits based on a December 31, 2023 termination date.



2023 Estimated Value of Benefits to be Received Upon a Qualifying Termination following a Change in Control

2023 Estimated Value of Benefits to be Received Upon a Qualifying Termination following a Change in Control

The following table shows the estimated value of payments and other benefits to be conferred upon the NEOs assuming they were terminated upon a qualifying change in control as of December 31, 2023. These payments and benefits are in addition to the present value of accumulated benefits from the NEOs' qualified and non-qualified pension plans shown in the tables within the "Pension Benefits" section and the aggregate balance due to each NEO that is shown in tables within the "Deferred Compensation" section.

Name	Cash Payment ^(a)	Retirement Benefit Enhancement ^(b)	Value of Unvested Equity Awards ^(c)	Health and Welfare Benefit Continuation ^(d)	Perquisites and Other Benefits ^(e)	Potential Scaleback	Total Value of All Payments and Benefits ^(f)
Dominguez	\$12,279,000	\$718,000	\$35,575,000	\$75,000	\$40,000	\$-	\$48,687,000
Eggers	5,387,000	290,000	9,783,000	65,000	40,000	_	15,565,000
Hanson	6,436,000	3,436,000	23,937,000	71,000	40,000	(4,379,000)	29,541,000
McHugh	5,027,000	313,000	17,527,000	73,000	40,000	(1,318,000)	21,662,000
Barrón	4,925,000	268,000	11,261,000	70,000	40,000	_	16,564,000

- (a) Represents the estimated cash severance benefit equal to the change in control severance multiple times the sum of the executive's (i) current base salary and (ii) the annual incentive award at target, plus a pro-rated annual incentive award for the year in which termination occurs. The amount above represents the executives' 2023 annual incentive payout after company/business unit performance was determined.
- (b) Represents the estimated retirement benefit enhancement that consists of a one-time lump sum payment based on the actuarial present value of a benefit under the non-qualified pension plan assuming that the respective severance pay constituted covered compensation for purposes of the non-qualified pension plan.
- (c) Includes the value of the executives' unvested performance shares, which will vest upon termination at the actual level earned and awarded. The 2021-2023 award is inclusive of the 200% earned performance. The 2021-2023 award vested February 5, 2024. The 2022-2024 and 2023-2025 performance shares are assumed earned at target. This column also includes the accelerated portion of the executives' RSUs that would vest upon an involuntary separation related to a change in control. The value of the shares is based on the closing stock price on December 29, 2023 of \$116.89 per share.
- (d) Estimated costs of healthcare, life insurance and long-term disability coverage which continue during the severance period.
- (e) Estimated costs of outplacement and financial planning services for up to 12 months for all NEOs.
- (f) Estimate of total payments and benefits based on a December 31, 2023 termination date.

Pay Versus Performance

As required by the Dodd-Frank Wall Street Reform and Consumer Protection Act, and Item 402(v) of Regulation S-K, we are providing the following information about the relationship between executive compensation actually paid and certain financial performance of the company. For further information concerning the company's compensation philosophy and how the company aligns executive compensation with performance, refer to "Compensation Discussion and Analysis" section. The table discloses two years of data since the company became publicly traded in 2022.

Value of Initial Fixed \$100

			Average			it Based On:		
Year (a)	Summary Compensation Table Total for PEO ¹ (b)	Compensation Actually Paid to PEO ² (c)	Summary Compensation Table Total for Non-PEO NEOs ³ (d)	Average Compensation Actually Paid to Non-PEO NEOs ⁴ (e)	Total Shareholder Return ⁵ (f)	S&P 500 Industrials Total Shareholder Return ⁶ (g)	Net Income (millions) ⁷ (h)	Adjusted EBITDA (millions) ⁸ (i)
2023	\$15,185,385	\$30,945,947	\$5,221,424	\$11,798,444	\$240	\$116	\$1,623	\$4,025
2022	\$10,439,082	\$23,640,761	\$4,078,360	\$11,598,514	\$175	\$98	(\$160)	\$2,667

- 1 The dollar amounts reported in column (b) are the amounts of total compensation reported for Mr. Dominguez (our President and Chief Executive Officer) for each corresponding year in the "Total" column of the Summary Compensation Table. Refer to the Summary Compensation Table above.
- 2 The dollar amounts reported in column (c) represent the amount of "compensation actually paid" to Mr. Dominguez, as computed in accordance with Item 402(v) of Regulation S-K. The dollar amounts do not reflect the actual amount of compensation earned by or paid to Mr. Dominguez during the applicable year. In accordance with the requirements of Item 402(v) of Regulation S-K, the following adjustments were made to Mr. Dominguez total compensation for each year to determine the compensation actually paid:

Year	Reported Summary Compensation Table Total for PEO	Reported Value of Equity Awards ^(a)	Equity Award Adjustments ^(b)	Change in the Actuarial Present Value of Pension Benefits ^(c)	Pension Benefit Adjustments ^(d)	Compensation Actually Paid to PEO
2023	\$15,185,385	(\$10,000,025)	\$26,114,450	(\$471,090)	\$117,227	\$30,945,947
2022	\$10,439,082	(\$6,699,193)	\$20,167,014	(\$385,830)	\$119,688	\$23,640,761

- (a) The grant date fair value of equity awards represents the total of the amounts reported in the "Stock Awards" columns in the Summary Compensation Table for the applicable year.
- (b) The equity award adjustments for each applicable year include the addition (or subtraction, as applicable) of the following: (i) the year-end fair value of any equity awards granted in the applicable year that are outstanding and unvested as of the end of the year; (ii) the amount of change as of the end of the applicable year (from the end of the prior fiscal year) in fair value of any awards granted in prior years that are outstanding and unvested as of the end of the applicable year; (iii) for awards that are granted and vest in same applicable year, the fair value as of the vesting date; (iv) for awards granted in prior years that vest in the applicable year, the amount equal to the change as of the vesting date (from the end of the prior fiscal year) in fair value; (v) for awards granted in prior years that are determined to fail to meet the applicable vesting conditions during the applicable year, a deduction for the amount equal to the fair value at the end of the prior fiscal year; and (vi) the dollar value of any dividends or other earnings paid on stock or option awards in the applicable year prior to the vesting date that are not otherwise reflected in the fair value of such award or included in any other component of total compensation for the applicable year. The valuation assumptions used to calculate fair values did not materially differ from those disclosed at the time of grant. The amounts deducted or added in calculating the equity award adjustments are as follows:

Year	Year End Fair Value of Equity Awards	Year over Year Change in Fair Value of Outstanding and Unvested Equity Awards	Fair Value as of Vesting Date of Equity Awards Granted and Vested in the Year	Change in Fair Value of Equity Awards Granted in Prior Years that Vested in the Year	Fair Value at the End of the Prior Year of Equity Awards that Failed to Meet Vesting Conditions in the Year	Dividends or other Earnings Paid on Stock or Option Awards not Otherwise Reflected in Fair Value or Total Compensation	Total Equity Award Adjustments
2023	\$19,636,100	\$6,513,919	\$-	(\$35,569)	\$-	\$-	\$26,114,450
2022	\$17,991,666	\$-	\$2,175,348	\$-	\$-	\$-	\$20,167,014

Value of

- (c) The amounts included in this column are the amounts reported in "Change in Pension and Nonqualified Deferred Compensation" column of the Summary Compensation Table for each applicable year.
- (d) The total pension benefit adjustments for each applicable year include the aggregate of two components: (i) the actuarially determined service cost for services rendered by Mr. Dominguez during the applicable year (the "service cost"); and (ii) the entire cost of benefits granted in a plan amendment (or initiation) during the applicable year that are attributed by the benefit formula to services rendered in periods prior to the plan amendment or initiation (the "prior service cost"), in each case, calculated in accordance with U.S. GAAP. The amounts deducted or added in calculating the pension benefit adjustments are as follows:

Year	Service Cost	Prior Service Cost	Total Pension Benefit Adjustments
2023	\$117,227	\$-	\$117,227
2022	\$119,688	\$-	\$119,688

- 3 The dollar amounts reported in column (d) represent the average of the amounts reported for the NEOs as a group (excluding Mr. Dominguez) in the "Total" column of the Summary Compensation Table in each applicable year. The names of each of the NEOs (excluding Mr. Dominguez) included for purposes of calculating the average amounts in 2023 are Messrs. Eggers, Hanson and McHugh and Ms. Barrón. The names of each of the NEOs (excluding Mr. Dominguez) included for purposes of calculating the average amounts in 2022 are Messrs. Eggers, Hanson, Koehler, and McHugh.
- 4 The dollar amounts reported in column (e) represent the average amount of "compensation actually paid" to the NEOs as a group (excluding Mr. Dominguez), as computed in accordance with Item 402(v) of Regulation S-K. The dollar amounts do not reflect the actual average amount of compensation earned by or paid to the NEOs as a group (excluding Mr. Dominguez) during the applicable year. In accordance with the requirements of Item 402(v) of Regulation S-K, the following adjustments were made to average total compensation for the NEOs as a group (excluding Mr. Dominguez) for each year to determine the compensation actually paid, using the same methodology described above in Note 2:

Year	Average Reported Summary Compensation Table Total for Non-PEO NEOs	Average Reported Value of Equity Awards	Average Equity Award Adjustments ^(a)	Average Reported Change in the Actuarial Present Value of Pension Benefits	Average Pension Benefit Adjustments ^(b)	Average Compensation Actually Paid to Non-PEO NEOs
2023	\$5,221,424	(\$2,103,855)	\$9,598,297	(\$1,027,335)	\$109,912	\$11,798,444
2022	\$4,078,360	(\$2,116,985)	\$9,735,277	(\$203,718)	\$105,580	\$11,598,514

(a) The amounts deducted or added in calculating the total average equity award adjustments are as follows:

Year	Average Year End Fair Value of Equity Awards	Year over Year Average Change in Fair Value of Outstanding and Unvested Equity Awards	Average Fair Value as of Vesting Date of Equity Awards Granted and Vested in the Year	Average Change in Fair Value of Equity Awards Granted in Prior Years that Vested in the Year	Average Fair Value at the End of the Prior Year of Equity Awards that Failed to Meet Vesting Conditions in the Year	of Dividends or other Earnings Paid on Stock or Option Awards not Otherwise Reflected in Fair Value or Total Compensation	Total Average Equity Award Adjustments
2023	\$4,444,809	\$5,038,451	\$-	\$115,037	\$-	\$-	\$9,598,297
2022	\$9,469,938	\$-	\$265,339	\$-	\$-	\$-	\$9,735,277

Average Value

(b) The amounts deducted or added in calculating the total pension benefit adjustments are as follows:

Year	Average Service Cost	Average Prior Service Cost	Total Average Pension Benefit Adjustments
2023	\$109,912	\$-	\$109,912
2022	\$105,580	\$-	\$105,580

- 5 Cumulative TSR is calculated by dividing the sum of the cumulative amount of dividends for the measurement period, assuming dividend reinvestment, and the difference between the company's share price at the end and the beginning of the measurement period by the company's share price at the beginning of the measurement period.
- 6 Represents the weighted peer group TSR, weighted according to the respective companies' stock market capitalization at the beginning of each period for which a return is indicated. The peer group used for this purpose is the following published industry index: S&P 500 Industrials.
- 7 The dollar amounts reported represent the amount of net income attributable to common shareholders reflected in the company's audited financial statements for the applicable year.
- 8 Adjusted EBITDA is defined as earnings before interest, income taxes, depreciation and amortization, and excludes certain costs, expenses, gain and losses and other specified items, including mark-to-market adjustments from economic hedging activities and fair value adjustments related to gas imbalances and equity investments, decommissioning related activity, asset impairments, certain amounts associated with plant retirements and divestitures, pension and other post-employment benefits non-service credits, separation related costs and other items as set forth in Appendix A. While the company uses numerous financial and non-financial performance measures for the purpose of evaluating performance for the company's compensation programs, the company has determined that Adjusted EBITDA is the financial performance measure that, in the company's assessment, represents the most important performance measure (that is not otherwise required to be disclosed in the table) used by the company to link compensation actually paid to the company's NEOs, for the most recently completed fiscal year, to company performance.

Financial Performance Measures

As described in greater detail in the "Compensation Discussion and Analysis" section, the company's executive compensation program reflects an alignment to shareholder interest. The metrics that the company uses for both our long-term and shortterm incentive awards are selected based on an objective of incentivizing our NEOs to increase the value of our enterprise for our shareholders. The most important financial performance measures used by the company to link executive compensation actually paid to the NEOs, for the most recently completed fiscal year, to the company's performance are as follows:

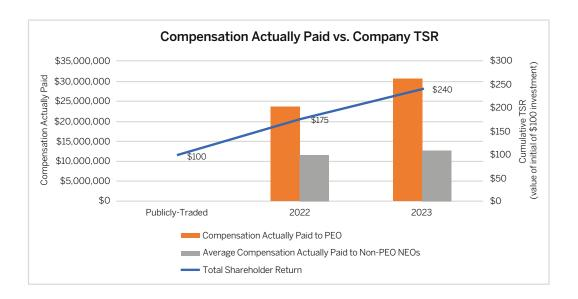
- Adjusted EBITDA
- · Free Cash Flow before Growth
- CFO/Debt
- · Fleetwide Capacity Factor
- Dispatch Match
- · Customer Satisfaction

Analysis of the Information Presented in the Pay versus Performance Table

While the company utilizes several performance measures to align executive compensation with company performance, all of those measures are not presented in the Pay versus Performance table. Moreover, we generally seek to incentivize long-term performance, and, therefore, do not specifically align the company's performance measures with compensation that is actually paid (as computed in accordance with Item 402(v) of Regulation S-K) for a particular year. In accordance with Item 402(v) of Regulation S-K, we are providing the following descriptions of the relationships between information presented in the Pay versus Performance table.

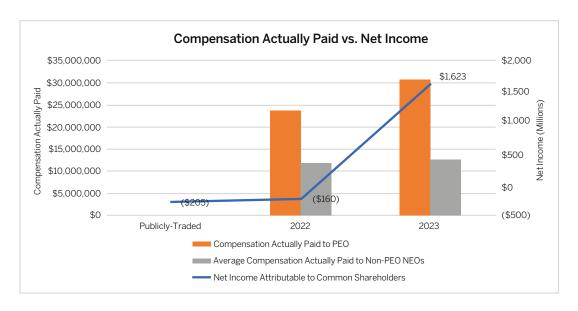
Compensation Actually Paid and Cumulative TSR

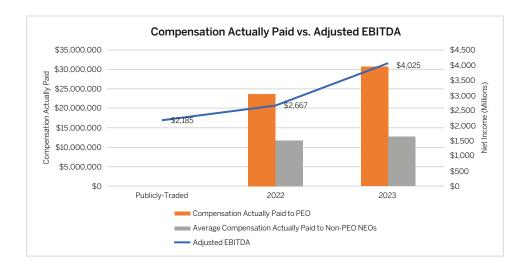
As demonstrated by the following graph, the amount of compensation actually paid to Mr. Dominguez and the average amount of compensation actually paid to NEOs as a group (excluding Mr. Dominguez) is aligned with the company's TSR for the year presented in the table. The alignment of compensation actually paid with the company's cumulative TSR over the period presented is a result of having a significant portion of the compensation actually paid to Mr. Dominguez and to the other NEOs comprised of equity awards. As described in more detail in the "Compensation Discussion and Analysis" section, the company targets that approximately 77% of the value of total compensation awarded to the CEO and 60% of the value of total compensation awarded to other NEOs be comprised of equity awards, including restricted stock units and performance-based restricted stock units.



Compensation Actually Paid, Net Income and Adjusted EBITDA

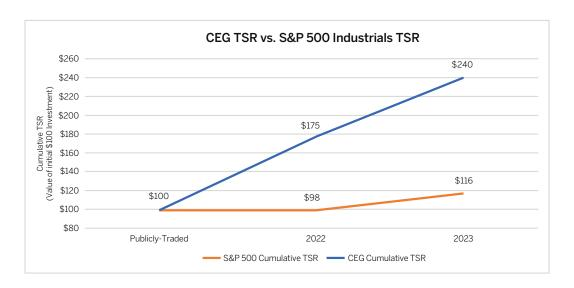
As demonstrated by the following tables, the amount of compensation actually paid to Mr. Dominguez and the average amount of compensation actually paid to NEOs as a group (excluding Mr. Dominguez) is generally aligned with the company's net income and Adjusted EBITDA performance over the post-separation results presented in the table. While the company does not use net income as a performance measure in the overall executive compensation program, the measure of net income is the GAAP measure used to reconcile to the Adjusted EBITDA measure, which the company does use when setting goals in our short-term incentive compensation program. Adjusted EBITDA represents earnings before interest, income taxes, depreciation and amortization, and excludes certain costs, expenses, gain and losses and other specified items, including mark-to-market adjustments from economic hedging activities and fair value adjustments related to gas imbalances and equity investments, decommissioning related activity, asset impairments, certain amounts associated with plant retirements and divestitures, pension and other post-employment benefits non-service credits, separation related costs and other items as set forth in Appendix A. While the company uses numerous financial and non-financial performance measures for the purpose of evaluating performance for our compensation programs, we have determined that Adjusted EBITDA is the financial performance measure that, in our assessment, represents the most important performance measure (that is not otherwise required to be disclosed in the table) used by the company to link compensation actually paid to NEOs, for the most recently completed fiscal year, to company performance. As described in more detail in the "Compensation Discussion and Analysis" section, approximately 14% of the value of total compensation awarded to the CEO and 19% of the value of total compensation awarded to other NEOs is comprised of amounts determined under the short-term incentive compensation program.





Cumulative TSR of Constellation and Cumulative TSR of the Peer Group

As demonstrated by the graph below, our cumulative TSR over the two years since becoming a publicly traded company presented in the table was 139.8%, while the cumulative TSR of the peer group presented for this purpose, the S&P 500 Industrials, was 15.55% over the years presented in the table. Constellation's cumulative TSR outperformed the S&P Industrials, during the period presented in the table, representing the company's superior financial performance as compared to the companies comprising the S&P 500 Industrials peer group. For more information regarding our performance and the companies that the Compensation Committee considers when determining compensation, refer to the "Compensation Discussion and Analysis" section above.



CEO Pay Ratio

CEO Pay Ratio

CEO Pay Ratio

As required by the Dodd-Frank Wall Street Reform and Consumer Protection Act, and item 402(u) of Regulation S-K, we are providing the following information regarding the ratio of the annual total compensation of our median employee to the annual total compensation of Mr. Joseph Dominguez, our President and Chief Executive Officer (our "CEO"). We consider the pay ratio specified below to be a reasonable estimate, calculated in a manner that is consistent with the requirements of 402(u) of Regulation S-K.

For 2023:

- the annual total compensation of the employee who represents our median compensated employee (other than our CEO) was \$174.797; and
- the annual total compensation of our CEO, as reported in the Summary Compensation Table included above was \$15,185,385.

Based on this information, for 2023, the annual total compensation of our CEO was approximately 87 times the annual total compensation for the median employee from all employees (other than the CEO).

The rules governing the CEO Pay Ratio allow for utilization of the same individual for a 3-year period, provided that employee is actively employed at the company. As such, we used the same individual identified in 2022 that was included in the compilation of our CEO pay ratio as reported in the 2023 proxy statement. The methodology utilized to identify that person is described below.

On December 31, 2022, the employee population consisted of 13,504 employees of which nine were located in England and six were located in Canada. We chose to exclude these 15 employees from our determination of the "median employee", as permitted under SEC rules, given the small number of non-U.S. employees as compared to our overall employee population. Upon identifying the employee population to be included, we consistently applied the compensation measure of 2022 W-2 Box 1 wages to identify the median employee. Once identified, the annual total compensation for that employee was calculated using the same methodology used in compiling the Summary Compensation Table in this proxy statement. The ratio is a reasonable estimate calculated in accordance with the requirements of Item 402(c)(2)(x) of Regulation S-K.

The comparability of pay ratios across companies may be constrained because SEC regulations allow flexibility in determining the pay ratio approach.



Report of the Audit & Risk Committee

Management has primary responsibility for preparing our financial statements and establishing effective internal controls over financial reporting. PricewaterhouseCoopers LLP (PwC), our independent auditor for the year ended December 31, 2023, is responsible for auditing those financial statements and expressing an opinion on the conformity of our audited financial statements with generally accepted accounting principles and on the effectiveness of our internal controls over financial reporting based on criteria established in 2013 by the Committee of Sponsoring Organizations of the Treadway Commission.

The Audit & Risk Committee has reviewed and discussed with management and PwC the company's audited financial statements for the year ended December 31, 2023, including the critical accounting policies applied by the company in the preparation of these financial statements and PwC's evaluation of our internal control over financial reporting. The Audit & Risk Committee has also discussed with PwC the matters required to be discussed pursuant to PCAOB standards and had the opportunity to ask PwC questions relating to such matters. PwC has provided to the Audit and Risk Committee the written disclosures and PCAOB- required letter regarding its communications with the Audit and Risk Committee concerning independence, and the Audit & Risk Committee has discussed the independent audit firm's independence with PwC.

In reliance on these reviews and discussions and other information considered by the committee in its judgment, the Audit & Risk Committee recommended to the Board, and the Board approved, that the audited financial statements be included in our Annual Report on Form 10-K for the year ended December 31, 2023, for filing with the SEC.

MEMBERS OF THE AUDIT AND RISK COMMITTEE











Laurie Brlas (Chair) Charles Harrington Julie Holzrichter John Richardson Nneka Rimmer

The foregoing Audit & Risk Committee Report does not constitute soliciting material and should not be deemed filed or incorporated by reference into any other filing of Constellation under the Securities Act, or the Exchange Act, except to the extent that Constellation specifically incorporates the Audit & Risk Committee Report by reference therein.



Proposal 3:

Ratification of PricewaterhouseCoopers LLP as Constellation's Independent Registered Public Accounting Firm for 2024

The Audit & Risk Committee and the Board of Directors have determined that the retention of PricewaterhouseCoopers LLP (PwC) as the independent registered public accounting firm is in the best interests of the company and its shareholders based on the Audit & Risk Committee's level of satisfaction with the quality of services provided by PwC and consideration of factors described below. PwC has served as independent auditor since our separation from Exelon in February 2022 and served as independent auditor of our company as a subsidiary of Exelon since 2001. The Audit & Risk Committee believes that PwC's tenure as Constellation's independent registered public accounting firm when Constellation was a part of Exelon's consolidated financial statements is a benefit to audit quality, given PwC's experience with the company and knowledge of the business as well as the effectiveness of their audit plans, which build on that established knowledge. Because of PwC's familiarity, the firm has developed and implemented efficient and innovative audit processes, enabling the provision of services for fees considered by the Audit & Risk Committee to be competitive and the ability to focus on the risks that are significant to the company and its industry.

Although it is not required to do so, the Board is submitting the Audit & Risk Committee's retention of PwC as the company's independent registered public accounting firm for ratification by shareholders at the meeting to ascertain the view of our shareholders regarding such selection. In the event the shareholders do not ratify this appointment, the Audit & Risk Committee will reconsider its selection, but still may determine that the appointment of PwC as the company's independent registered public accounting firm is in the best interests of the company and its shareholders. Even if the appointment is ratified by the shareholders, the Audit & Risk Committee, in its discretion, may appoint a different independent registered public accounting firm at any time during the year if the Audit & Risk Committee determines that such a change would be in the best interests of the company and its shareholders.



The Board of Directors Recommends a Vote "FOR" the ratification of PricewaterhouseCoopers LLP as Constellation's Independent Registered Public Accounting Firm for 2024.

Evaluation of the Independent Registered Public Accounting Firm

The Audit & Risk Committee regularly considers the independence, qualifications, compensation, and performance of its independent registered public accounting firm. The Audit & Risk Committee utilizes an evaluation framework developed by management to assist with the Audit & Risk Committee's annual assessment of the independent audit firm, which includes assessment of the following:

- · quality of the independent audit firm and audit process
- level of service provided by the independent registered public accounting firm
- · alignment with Constellation's core values; and
- · good faith negotiation of fees

Results of the assessment were provided to the Committee for its annual review and determination of whether to retain PwC as our independent auditor for 2024.

Evaluation of the Independent Registered Public Accounting Firm

Independence

In addition to the assessment above, the Audit & Risk Committee also engaged in an assessment of PwC's independence controls through the provision of its required communications in addition to the independence demonstrated by PwC through forthright, candid and prompt communications in general, and on related independence matters, when needed. Based on the results of its assessment, the Audit & Risk Committee found PwC to be independent from the company and its management and appointed PwC as its independent auditor for 2024.

If shareholders fail to ratify the appointment, the Audit & Risk Committee will reconsider its selection, but no assurance can be given that the Audit & Risk Committee will change the appointment. Representatives of PwC will participate in the Annual Meeting of Shareholders to answer questions and will have the opportunity to make a statement.

Tenure

PwC has served as the company's registered public accounting firm since its separation as a newly public company in 2022 and served as independent auditor of our company as a subsidiary of Exelon since 2001. In considering the tenure of PwC as our registered public accounting firm, the Audit & Risk Committee carefully considers the benefits of a long tenure considering the robust controls in place to safeguard independence.

BENEFITS OF TENURE

- Enhanced Audit Quality. PwC's deep familiarity with Constellation's businesses and operations, accounting policies and practices, and internal controls over financial reporting is valuable to the company and its shareholders. Their institutional knowledge and experience is balanced by the fresh perspective delivered by changes in the audit team resulting from mandatory audit partner rotation and routine turnover within the team that provides for new perspectives while still keeping the historic understanding of the company.
- Continuity Mitigates Disruption Risk. Bringing on a new independent auditor, without reasonable cause, would require management to devote significant resources and time to educating a new independent auditor to reach a comparable level of familiarity with our business and control framework, potentially distracting from management's focus on financial reporting and internal controls.
- Efficient Audit Plans. PwC's knowledge of our business and control framework allows it to develop and implement efficient and innovative audit processes, enabling the provision of services for fees considered by the Audit & Risk Committee to be competitive.

KEY INDEPENDENCE CONTROLS

- Committee Oversight. The Audit & Risk Committee and its Chair hold regular private sessions with the independent auditor; the Audit & Risk Committee regularly discusses with the independent registered public accounting firm the scope of their audit; the Audit & Risk Committee reviews with the independent auditor any problems or difficulties they may have encountered.
- Lead Partner Rotation. Under current legal requirements, the lead engagement partner for the independent registered public accounting firm may not serve in that role for more than five consecutive fiscal years, and the Audit & Risk Committee ensures the regular rotation of the audit engagement team partners as required by law.
- **Limits on non-audit services.** The Audit & Risk Committee has exclusive authority to pre-approve non- audit services and determine whether such services are consistent with independent registered public accounting firm independence.
- Independence assessment. On at least an annual basis, PwC provides the Audit & Risk Committee reports regarding independence; conducts periodic internal reviews of its audit and other work and assesses the adequacy of partners and other staff serving the company's account consistent with independence requirements.



Critical Audit Matters

Critical Audit Matters

In conformance with Public Company Accounting Oversight Board rules, the Audit & Risk Committee reviewed and discussed with PwC the critical audit matter arising from the current period audit of Constellation's financial statements. Critical audit matters (CAMs) are defined to be any matter arising from the audit of the financial statements that was communicated or required to be communicated to the Audit & Risk Committee and that: 1) relate to accounts or disclosures that are material to the financial statements and 2) involve especially challenging, subjective, or complex audit judgment. The Audit & Risk Committee concurred with PwC's assessment and identification of the CAM contained in its Audit Report included within Constellation's 2023 Annual Report on Form 10-K.

Fees Subject to Pre-Approval Policy

Pursuant to the Audit & Risk Committee's pre-approval policy, the committee pre-approves all audit and non-audit services to be provided by the independent registered public accounting firm considering the nature, scope, and projected fees of each service as well any potential implications for independent registered public accounting firm independence. The policy specifically sets forth services that the independent auditor is prohibited from performing by applicable law or regulation. Further, the Audit & Risk Committee may prohibit other services that in its view may compromise, or appear to compromise, the independence and objectivity of the independent registered public accounting firm. Predictable and recurring audit and permitted non-audit services will be considered for pre-approval by the Audit & Risk Committee on an annual basis.

For any services not covered by these initial pre-approvals, the Audit & Risk Committee has delegated authority to the Audit & Risk Committee Chair to pre-approve any audit or permitted non-audit service with fees in amounts less than \$500,000. Services with fees exceeding \$500,000 require full Audit & Risk Committee pre-approval. The Audit & Risk Committee receives quarterly reports on the actual services provided by and fees incurred with the independent registered public accounting firm. No services were provided pursuant to the de minimis exception to the pre-approval requirements contained in the SEC's rules.

Independent Auditor Fees

The following table presents the fees for professional services rendered by PwC for the audit of Constellation's annual financial statements for the years ended December 31, 2022 and December 31, 2023, and fees billed for other services provided during those periods. The fees include amounts related to the year indicated, which may differ from amounts billed. Fees incurred prior to our separation from Exelon have not been included.

	Year Ended De	ecember 31,
(in thousands)	2022	2023
Audit Fees ⁽¹⁾	\$9,362	\$10, 625
Audit Related Fees ⁽²⁾	1,757	1,843
Tax Fees ⁽³⁾	225	1,020
All Other Fees ⁽⁴⁾	14	10
Total:	\$11,358	\$ 13,498

- (1) Audit fees include financial statement audits and reviews under statutory or regulatory requirements and services that generally only the auditor reasonably can provide, including SEC financial statement audits and reviews, review of documents filed with the SEC, issuance of comfort letters and consents for debt issuances and other attest services required by statute or regulation.
- (2) Audit related fees consist of assurance and related services that are traditionally performed by the principal auditor and are reasonably related to the performance of the audit or review of the financial statements or other assurance services to comply with contractual requirements, financial accounting, or reporting and control consultations.
- (3) Tax fees consist of tax compliance, planning and advice services, including tax return preparation, refund claims, tax payment planning, assistance with tax audits and appeals, advice related to mergers and acquisitions and transactions, or requests for rulings or technical advice from tax authorities.
- (4) All other fees consist of system implementation quality assurance services and accounting research software license cost.

Additional Information

Shareholder Proposals for the 2025 Annual Meeting of Shareholders

The submission deadline for shareholder proposals to be included in our proxy materials for the 2025 Annual Meeting of Shareholders pursuant to Rule 14a-8 under the Exchange Act is November 21, 2024, except as may otherwise be provided in Rule 14a-8. All such proposals must be in writing and should be sent to Constellation Energy Corporation, c/o Office of the Corporate Secretary, 1310 Point Street, Baltimore, MD 21231-3380.

Advance Notice Procedures for the 2025 Annual Meeting of Shareholders

In accordance with our bylaws, any shareholder who intends to submit a proposal outside of the Rule 14a-8 process, or nominate a person for election to the Board, at the 2025 Annual Meeting of Shareholders must, in addition to complying with applicable laws and regulations and the requirements of our bylaws, provide written notice to the Corporate Secretary at the address noted above, no earlier than Tuesday, December 31, 2024, and no later than Thursday, January 30, 2025.

Please refer to the full text of our advance notice bylaw provisions for additional information and requirements. In addition, shareholders who intend to solicit proxies in support of director nominees other than our director nominees must comply with the requirements of Exchange Act Rule 14a-19(b) and the applicable provisions of our bylaws.

In order to be eligible to require that the company include an eligible shareholder nominee in Constellation's proxy materials for the 2025 Annual Meeting of Shareholders pursuant to Section 3.17 of our bylaws, an eligible shareholder must provide, in proper form and within the times specified, a nomination notice and the required information specified in the bylaws. To be considered timely, the notice must be delivered to Constellation no earlier than Sunday, December 1, 2024, and no later than Tuesday, December 31, 2024. Please refer to the full text of our proxy access bylaw provision for additional information and requirements.

Constellation will not consider any proposal or nomination that does not comply with the requirements of applicable laws and regulations and our bylaws. Our bylaws may be amended from time to time. Please review the bylaws posted on our website to determine if any changes to the shareholder proposal or nomination process or other requirements have been made.



Availability of Corporate Documents

Availability of Corporate Documents

The Constellation Corporate Governance Principles, the Code of Business Conduct, the Amended and Restated Bylaws, and the charters for each of the standing committees of the Board of Directors are available on the Constellation website at www.Constellationenergy.com. Copies are available without charge to any shareholder who requests them by writing to the Corporate Secretary at the address noted below. In addition, biographical information concerning each director and all of our filings submitted to the SEC are also available on our website. Information contained on our website is not part of this proxy statement.

Address of the Corporate Secretary:

Constellation Energy Corporation Office of the Corporate Secretary 1310 Point Street Baltimore. MD 21231-3380

Voting Recommendations & Standards

The following table summarizes the Board's voting recommendations for each proposal, the vote required for each proposal to pass and the effect of abstentions and broker non-votes on each proposal. The presence of the holders entitled to cast at least a majority of the votes that all shareholders are entitled to cast, is necessary to constitute a quorum.

Item	Recomme	Board ndation	Voting Standard	Abstentions	Broker Non-Votes
Item 1-Election of Four Class II Directors	~	FOR ALL	Plurality of votes cast for each director with a resignation process for those directors that do not receive a majority of votes cast	No Effect	No Effect
Item 2-Advisory Vote to approve Named Executive Officer Compensation (Say-on-Pay)	✓	FOR	Majority of votes cast	No Effect	No Effect
Item 3-Ratification of PricewaterhouseCoopers LLP as Constellation's independent registered public accounting firm for 2024	~	FOR	Majority of votes cast	No Effect	Discretionary Voting Permitted ⁽¹⁾

⁽¹⁾ Brokers and banks have discretionary authority to vote shares in the absence of instructions on matters considered "routine," such as the ratification of the appointment of the Independent registered public accounting firm. They do not have discretionary authority to vote shares in the absence of instructions on "non-routine" matters, such as the election of directors and say-on-pay. Broker non-votes will not be counted as shares entitled to vote on any of the foregoing non-routine matters and will have no impact on the vote's outcome, but are considered present for the purpose of determining a quorum.

Questions and Answers About the Annual Meeting

Information about the Virtual Annual Meeting

Question 1: Why are we having a virtual Annual Meeting?

The virtual format allows for significantly more participation from shareholders across the country. We are committed to ensuring that shareholders will be afforded comparable rights and opportunities to participate as they would at an in-person meeting. You will be able to attend the meeting online, vote your shares electronically and submit questions during the virtual Annual Meeting.

Question 2: How can I participate in the Annual Meeting?

Constellation's 2024 Annual Meeting of Shareholders will be held exclusively via live webcast. There will be no physical meeting location for shareholders to attend. To participate in the virtual Annual Meeting, visit: www.virtualshareholdermeeting.com/CEG2024 on April 30, 2024 and enter the 16-digit control number included on your proxy card, your Notice of Internet Availability of the Proxy Materials or the instructions that were included with your proxy materials. Shareholders will be entitled to participate in, vote at, and submit questions in writing prior to and during the Annual Meeting. The Annual Meeting will begin promptly at 9:00 a.m. ET on April 30, 2024. Online check-in will begin at 8:45 a.m. ET. Please allow ample time for the online check-in process.

Question 3: What if I have technical difficulties or trouble accessing the virtual Annual Meeting?

If you have any difficulty accessing the live webcast of the Annual Meeting during the online check-in process or during the Annual Meeting itself, please call the technical support number that will be posted on the virtual Annual Meeting log-in page.

Question 4: Where can I access a replay of the Annual Meeting and the answers to questions submitted by shareholders?

A replay of the Annual Meeting webcast, as well as answers to questions submitted by shareholders before or during the Annual Meeting will be available for one year following the date of the meeting on the investor relations page: www.investors.constellationenergy.com/events-and-presentations.

Information about the Annual Meeting

Question 5: Who can attend the annual meeting?

Only shareholders, or individuals that those shareholders have duly appointed as their proxies, may attend the annual meeting of shareholders. Admission to the Annual Meeting will be limited to persons who: (a) are listed on Constellation's records as shareholders as of March 6, 2024; or (b) provide documentation

that demonstrates their beneficial ownership of Constellation's common stock through a broker, bank or other nominee as of the record date; and (c) present a form of government-issued photo identification.

Question 6: Could other matters be decided at the Annual Meeting?

As of the date this proxy statement, we knew of no matters to be raised at the Annual Meeting other than those referred to in this proxy statement.

Information about Voting

Question 7: Who is entitled to vote?

Holders of Constellation common stock as of 5:00 p.m. ET on March 6, 2024 are entitled to receive notice of the Annual Meeting and to vote their shares. Each share of common stock is entitled to one vote on each matter.

As of March 6, 2024, there were 315,120,939 shares of common stock outstanding and entitled to vote and 69,951 shareholders of record.

Question 8: How do I vote?

Your vote is important. We encourage you to vote promptly. You may vote in the following ways:

- By Internet If you have Internet access, you may vote by Internet. You will need the control number included on your Notice Regarding the Availability of Proxy Materials, proxy card or voting instruction form (VIF), as applicable. You may vote in a secure manner at www.proxyvote.com 24 hours a day or you may scan the QR Barcode on the form you receive to transmit your proxy voting instructions. You will be able to confirm that the system has properly recorded your votes, and you do not need to return your proxy card or VIF.
- By Telephone If you are in the U.S. or Canada, you can vote by calling 1-800-690-6903 (toll free) and following the recorded instructions. You will need the control number included on your Notice Regarding the Availability of Proxy Materials, proxy card or VIF, as applicable. You may vote by telephone 24 hours a day. The telephone voting system has easy-to-follow instructions and allows you to confirm that the system has properly recorded your votes. If you vote by telephone, you do not need to return your proxy card or your VIF.
- By Mail If you are a holder of record and received a full paper set of materials, you can vote by marking, dating and signing your proxy card and returning it by mail in the postage-paid envelope provided, or return it to Vote Processing, c/o Broadridge, 51 Mercedes Way, Edgewood



Other Information

NY 11717. If you are a beneficial holder of shares held of record by a bank or broker or other street name, please complete and mail the VIF provided by the holder of record.

 At the Annual Meeting If you participate in the Annual Meeting, you may vote online during the Annual Meeting prior to the closing of the polls at www.virtualshareholdermeeting.com/CEG2024.

Question 9: Can I change my vote?

Yes. If you are a holder of record, you may change your vote by submitting a subsequent proxy, by written request received by the Corporate Secretary prior to the Annual Meeting or by participating in the Annual Meeting and voting your shares. If your shares are held through a broker, bank or other nominee, you must follow the instructions of your broker, bank or other nominee to revoke your voting instructions.

Question 10: How many votes do you need to hold the Annual Meeting?

A quorum is required to transact business at the Annual Meeting. Pursuant to our bylaws, the presence of shareholders entitled to cast at least a majority of the votes that all shareholders are entitled to cast constitutes a quorum. Shareholders may be present virtually or may be represented by proxy. Abstentions that are marked on the proxy form and broker non-votes are included for the purpose of determining a quorum, but shares that otherwise are not voted are not counted toward a quorum.

Question 11: What is the difference between holding shares as a "shareholder of record" and as a "beneficial owner"?

If your shares are registered directly in your name with Constellation's transfer agent, EQ Shareowner Services, you are the "shareholder of record" of those shares. This proxy statement and accompanying documents have been provided directly to you by Constellation.

If your shares are held in a stock brokerage account or by a bank or other holder of record, you are considered the "beneficial owner" of those shares and your shares may be referred to as being held in "street name." This proxy statement and the accompanying documents have been forwarded to you by your broker, bank or other holder of record. As the beneficial owner, you have the right to direct your broker, bank or other holder of record how to vote your shares by using the voting instruction form or by following their instructions for voting by telephone or on the internet.

Question 12: Who will count the votes?

Representatives of Broadridge Financial Communications will tabulate the votes and act as inspectors of the election.

Question 13: Where can I find the voting results?

We will report the voting results in a Form 8-K to be filed with the SEC within four business days following our Annual Meeting.

Question 14: If I am a participant in the Constellation Employee Savings Plan (401(k) retirement plan), how do I vote shares held in my plan account?

If you are a participant in the Constellation Employee Savings Plan, you have the right to provide voting directions to the plan trustee, Northern Trust, by submitting your proxy card for those shares of Constellation common stock that are held by the plan and allocated to your account. Plan participant proxies are treated confidentially.

If you elect not to provide voting directions to the plan trustee, the plan trustee will vote the Constellation shares allocated to your plan account in the same proportion as those shares held by the plan for which the plan trustee has received voting directions from other plan participants. The plan trustee will follow participant's voting directions and the plan procedure for voting in the absence of voting directions, unless it determines that to do so would be contrary to the Employee Retirement Income Security Act of 1974 (ERISA).

Because the plan trustee must process voting instructions from participants before the date of the Annual Meeting, you must deliver your voting instructions no later than April 25, 2024, at 11:59pm ET.

Other Information

Question 15: Can I access the Notice of Annual Meeting and Proxy Statement and the 2023 Annual Report on the Internet?

As permitted by SEC rules, we are making this proxy statement and our annual report available to shareholders electronically via the internet at www.proxyvote.com. On or around March 21, 2024, we began mailing to our shareholders a Notice of Internet Availability of Proxy Materials containing instructions on how to access this proxy statement and our annual report and how to vote online. If you received the Notice of Internet Availability of Proxy Materials, you will not receive a printed copy of the proxy materials unless you request it by following the instructions for requesting such materials contained on the notice. In addition, shareholders may request to receive proxy materials in printed form or electronically by email on an ongoing basis. Constellation encourages shareholders to take advantage of the availability of the proxy materials on the internet to save Constellation the cost of producing and mailing documents to you, reduce the amount of mail you receive and help preserve resources.

Other Information

<u>Shareholders of record</u>: If you vote on the internet at www.proxyvote.com, simply follow the prompts for enrolling in the electronic delivery service.

<u>Beneficial owners:</u> You also may be able to receive copies of these documents electronically. Please check the information provided in the proxy materials sent to you by your bank, broker or other holder of record regarding the availability of this service.

Question 16: What is householding and how does it affect me?

Shareholders of record who have the same address and last name may receive only one copy of this Notice of Annual Meeting and Proxy Statement and the 2023 Annual Report, unless we are notified that one or more of these shareholders wishes to continue receiving individual copies. This procedure will reduce our printing costs and postage fees. Shareholders who receive proxy materials in paper form will continue to receive separate proxy cards/voting instruction forms to vote their shares. Shareholders who receive the Notice of Internet Availability of Proxy Materials will receive instructions on submitting their proxy cards/voting instruction form via the internet.

If you would like to change your householding election, request that a single copy of the proxy materials be sent to your

address, or request a separate copy of the proxy materials, please contact our distribution agent, Broadridge Financial Solutions, by writing to Broadridge, Householding Department, 51 Mercedes Way, Edgewood, New York 11717 or calling 1-866-540-7095. If you hold your shares in street name, please contact your bank, broker, or other record holder to request information about householding.

Question 17: Why did I receive more than one proxy card?

If you receive more than one proxy card/voting instruction form, your shares are probably registered in more than one account or you may hold shares both as a registered shareholder and through the Constellation 401(k) Savings Plan. You should vote each proxy card/voting instruction form you receive.

Question 18: Who will pay the cost for proxy solicitation?

Constellation will pay the cost of soliciting proxies. Proxies may be solicited on our behalf by directors, officers or employees in person or by telephone, electronic transmission and facsimile transmission. We have hired Morrow Sodali, LLC (Morrow) to distribute and solicit proxies. We will pay Morrow a fee of approximately \$20,000 plus reasonable expenses for these services.

Appendix A

Definitions of Non-GAAP Measures

Constellation reports its financial results in accordance with accounting principles generally accepted in the United States (GAAP) and supplements its reporting with certain non-GAAP financial measures, including adjusted EBITDA Free Cash Flows before Growth, and CFO/Debt to enhance investors' understanding of Constellation's performance. As discussed in this proxy statement, these measures are used in our compensation program to determine the achievement of certain performance metrics and the payout of awards to our executives. Adjusted EBITDA is not a standardized financial measure and may not be comparable to other companies' presentations.

Adjusted EBITDA represents earnings before interest, income taxes, depreciation and amortization, and excludes certain costs, expenses, gain and losses and other specified items, including mark-to-market adjustments from economic hedging activities and fair value adjustments related to gas imbalances and equity investments, decommissioning related activity, asset impairments, certain amounts associated with plant retirements and divestitures, pension and other post-employment benefits non-service credits, separation related costs and other items as set forth in the table below.

Adjusted EBITDA (non-GAAP) for the twelve months ended December 31, 2023 does not include the following items that were included in our reported GAAP Net Loss:

(in millions)

GAAP Net Loss Attributable to Common Shareholders	\$1,623
Income Taxes	\$840
Depreciation and Amortization	\$1,096
Interest Expense, Net	\$431
Unrealized Loss (Gain) on Fair Value Adjustments	\$658
Asset Impairments	\$71
Plant Retirements and Divestitures	(\$28)
Decommissioning-Related Activities	(\$716)
Pension & OPEB Non-Service Credits	(\$54)
Separation Costs	\$101
Acquisition Related Costs	\$12
ERP System Implementation Costs	\$25
Change in Environmental Liabilities	\$43
Noncontrolling Interests	(\$77)
Adjusted EBITDA (non-GAAP)	\$4,025

Free Cash Flow before Growth is adjusted cash flows from operations, which primarily includes net cash flows from operating activities and collection of deferred purchase price related to a revolving accounts receivable arrangement, less capital expenditures for maintenance and nuclear fuel, non-recurring capital expenditures related to separation and enterprise resource program implementation, changes in collateral, net merger and acquisitions, and equity investments and other items. For compensation purposes only, Free Cash Flow before Growth is adjusted to exclude impacts of changes in working capital.

CFO/Debt is a general term referring to the Moody's CFO Pre-Working Capital/Debt credit metric. CFO or Cash From Operations is taken from the GAAP Cash Flow Statement. CFO is adjusted for working capital, nuclear fuel capital, and other items based on guidance from Moody's to calculate CFO Pre-Working Capital (the numerator). Debt (the denominator) is the sum of Notes Payable and Total Long-term Debt from the Balance Sheet, as adjusted based on guidance from Moody's.

Due to the forward-looking nature of some forecasted non-GAAP measures, information to reconcile the forecasted adjusted (non-GAAP) measures to the most directly comparable GAAP measure may not be currently available; therefore, management is unable to reconcile these measures.



Useful Links & Phone Numbers

Useful Links & Phone Numbers

Resources for the 2024 Annual Meeting

To vote in advance of the 2024 Annual Meeting: **proxyvote.com**

To attend the 2024 Annual Meeting: virtualshareholdermeeting.com/CEG2024

To view shareholder Q&A and

access a replay of the 2024 Annual Meeting: investors.constellationenergy.com/events-and-presentations

To vote your shares over the phone: 1-800-690-6903

Other Resources

To view copies of our corporate documents: investors.constellationenergy.com/environmental-social-governance-resources

To view our latest Sustainability Report: investors.constellationenergy.com/environmental-social-governance-resources

To change your householding election: 1-866-540-7095 (Broadridge Financial Solutions)

To contact our transfer agent: 1-833-914-2120 (EQ Shareowner Services)





